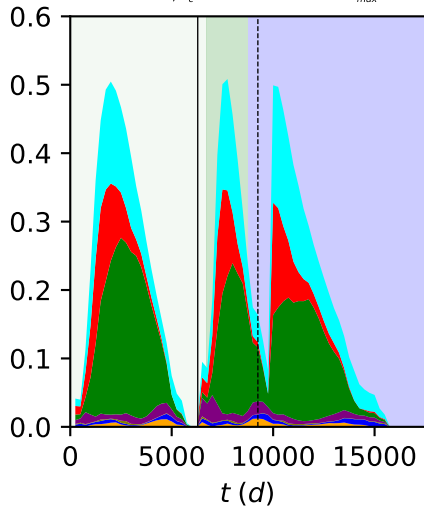
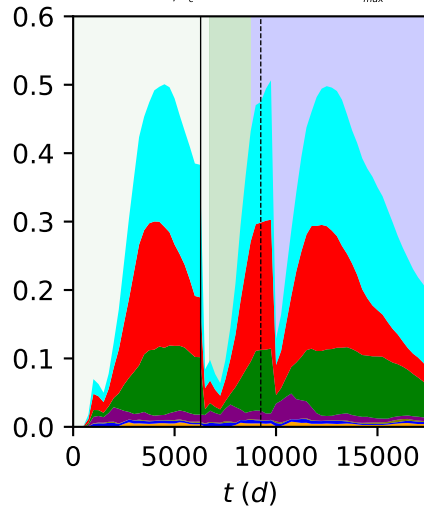


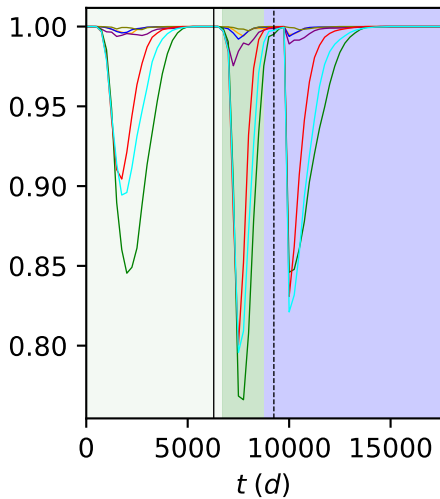
$T - \text{HSIC}, \tau_c > 30\%$ - Hot Branch at z_{\max}



$T - \text{HSIC}, \tau_c > 30\%$ - Cold Branch at z_{\max}



T-HSIC p-values - Hot Branch at z_{\max}



T-HSIC p-values - Cold Branch at z_{\max}

