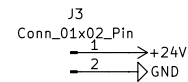
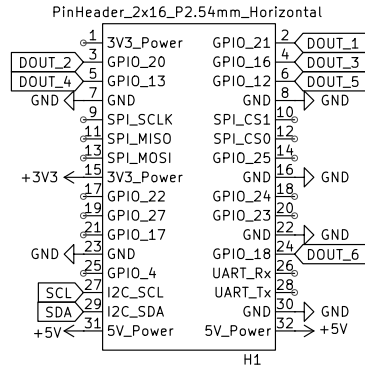
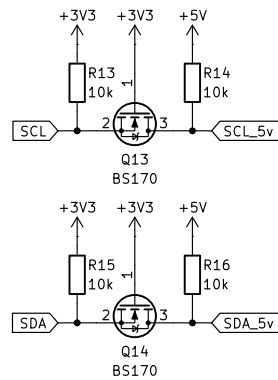


## Edgeberry Hardware Cartridge connector

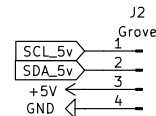


## I2C Sensor port

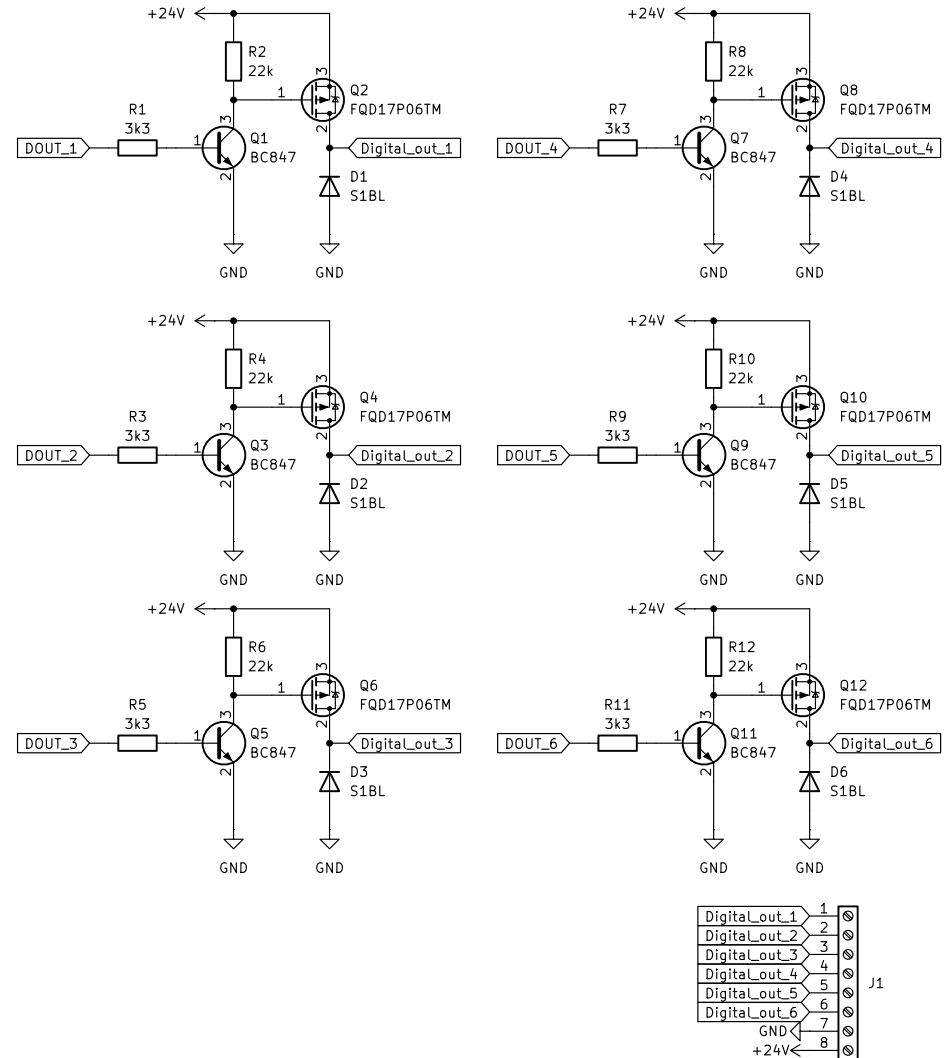
Level shifter



Sensor connector



## Sourcing MOSFET digital outputs



## EDGEBERRY HARDWARE CARTRIDGE

### Sense'n'Drive Cartridge, Rev.: 1.0, mid 2024

Copyright© 2024 Sanne 'SpuQ' Santens. This design is released under the CERN OHL-W license on GitHub.

Sheet: /

File: Edgeberry\_SenseAndDrive\_Cartridge.kicad\_sch

Title:

Size: A4

Date:

Rev:

KiCad E.D.A. 8.0.7

Id: 1/1