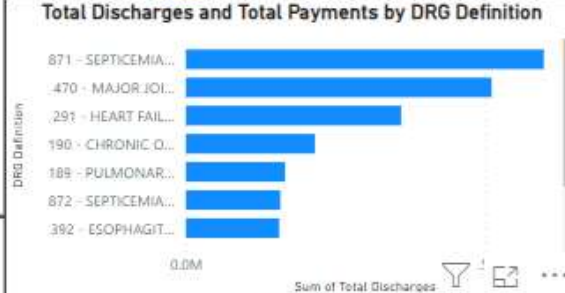
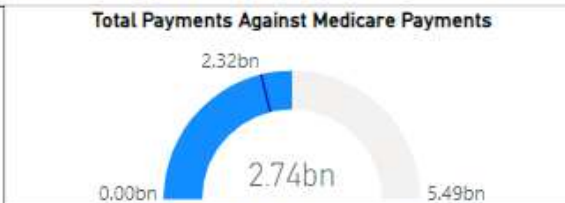
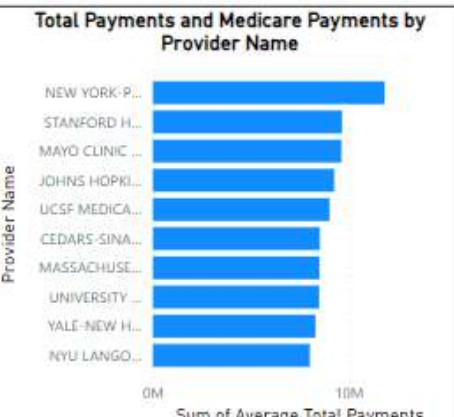


MEDICARE 2017 CHARGES DASHBOARD



3182	2.32bn					
Count of Providers	Total Medicare Payments					
12.01bn	2.74bn					
Total Covered Charges	Total Payments					
Provider State						
AK	DE	KS	MO	NM	SC	WI
AL	FL	KY	MS	NV	SD	WV
AR	GA	LA	MT	NY	TN	WY
AZ	HI	MA	NC	OH	TX	
CA	IA	MD	ND	OK	UT	
CO	ID	ME	NE	OR	VA	
CT	IL	MI	NH	PA	VT	
DC	IN	MN	NJ	RI	WA	