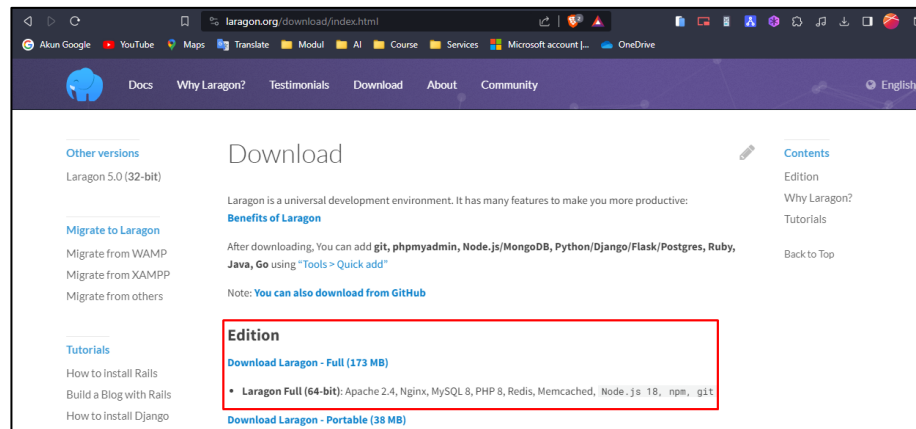


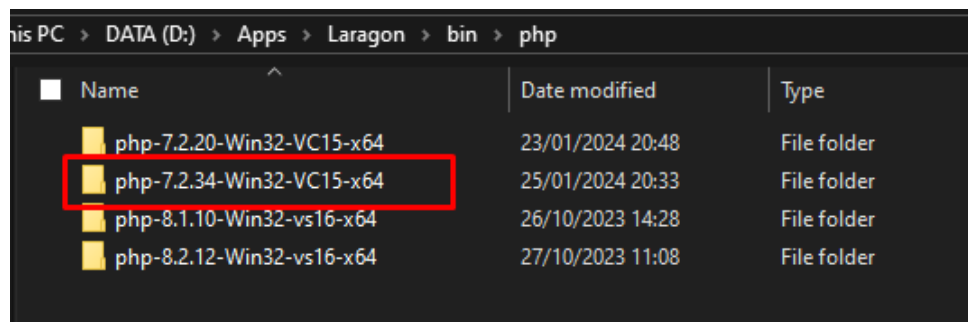
MANAGEMENT VERSION (PHP, DBMS, BASH) LARAGON

1. Download Laragon & install

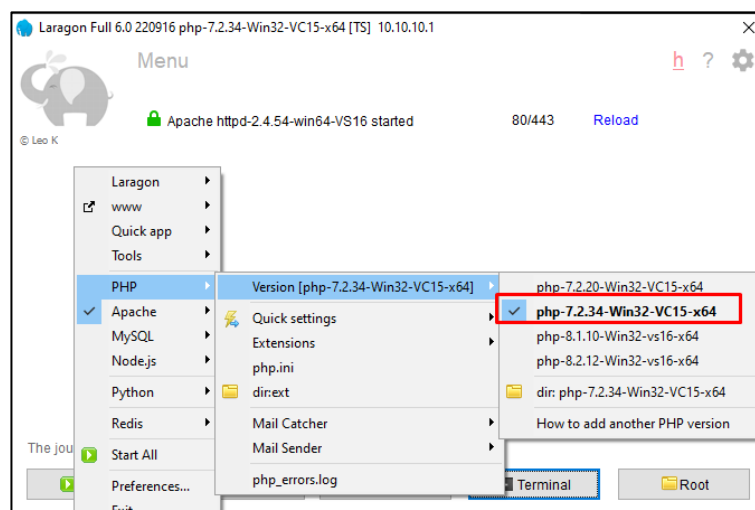


2. Ubah versi PHP

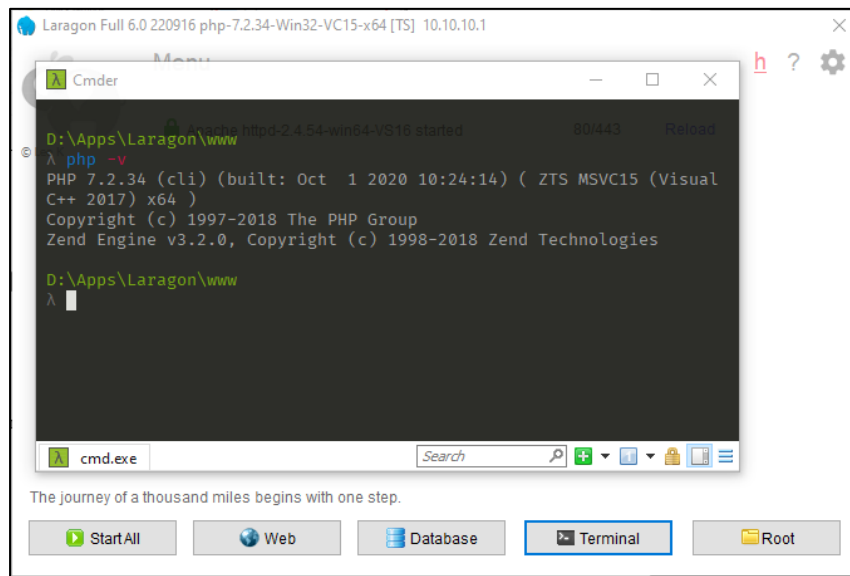
- Download versi PHP yang dibutuhkan
- Buka folder User\Laragon\bin\php & Simpan versi php yang ingin digunakan. Mis: **PHP 7.2.34**



- Ubah konfigurasi di Laragon



- Cek Kembali di Cmder.exe

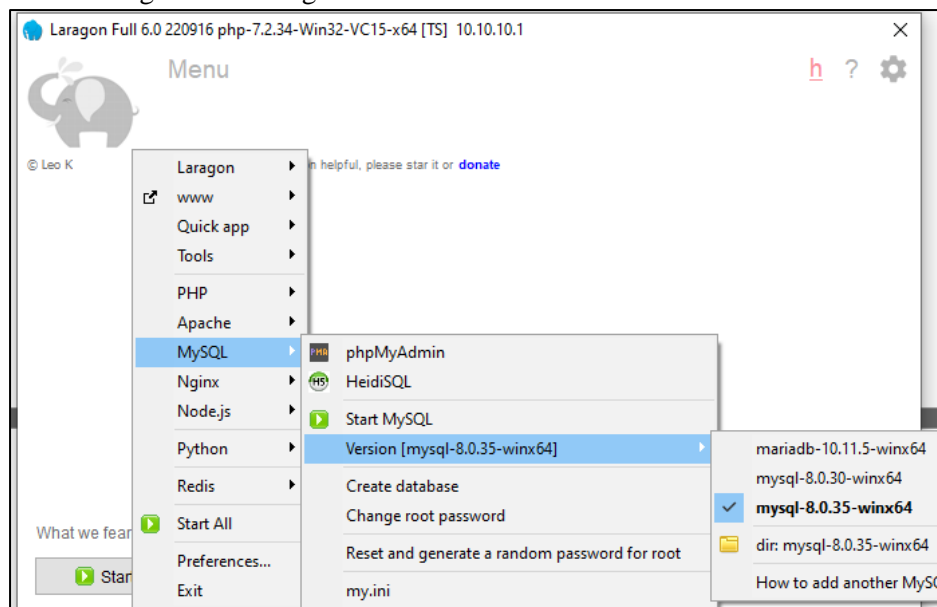


3. Ubah versi MySQL

- Download versi MySQL yang dibutuhkan
- Buka folder User\Laragon\bin\mysql & Simpan versi yang ingin digunakan. Mis: **Mysql 8.0.35**

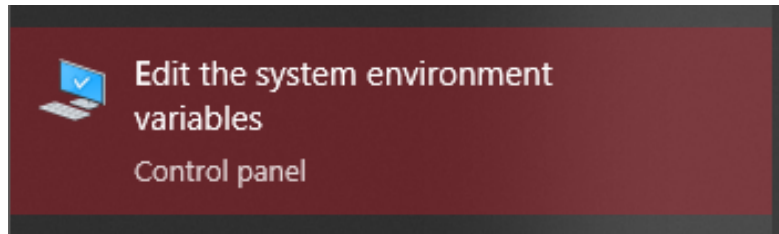
Name	Date modified	Type
mariadb-10.11.5-winx64	27/10/2023 11:09	File folder
mysql-8.0.30-winx64	26/10/2023 14:28	File folder
mysql-8.0.35-winx64	26/01/2024 6:00	File folder

- Ubah konfigurasi di Laragon

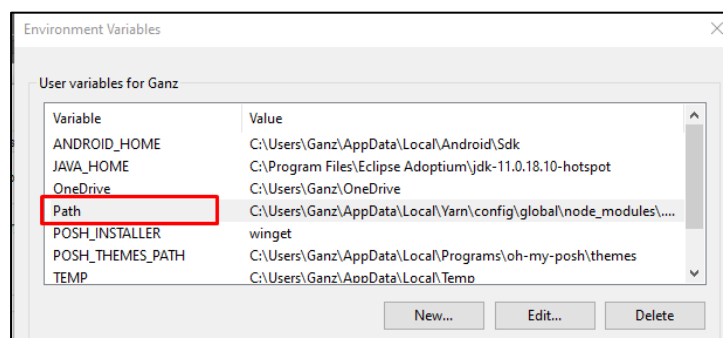


4. Setting Bash Cmdr Klik Kanan pada folder (Open with Cmdr.exe) (Setting Environment variable juga berlaku di no 1)

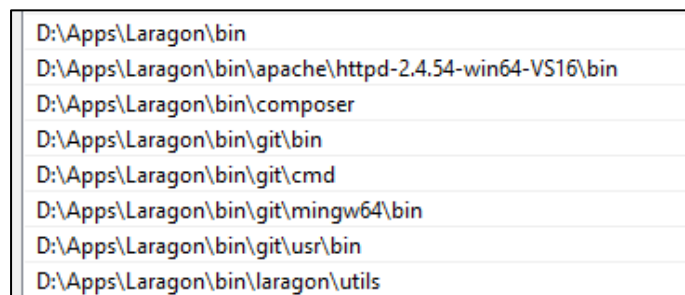
- Buka environment variable



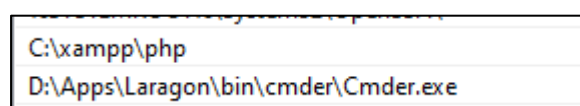
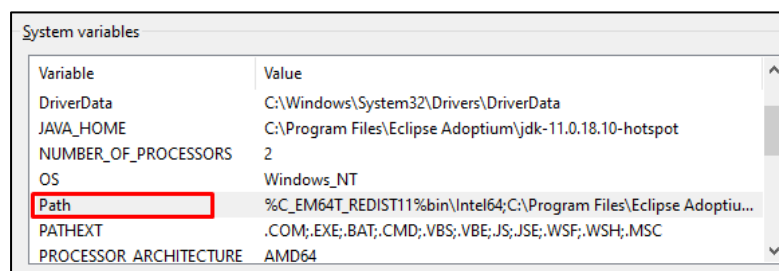
- Buka path user



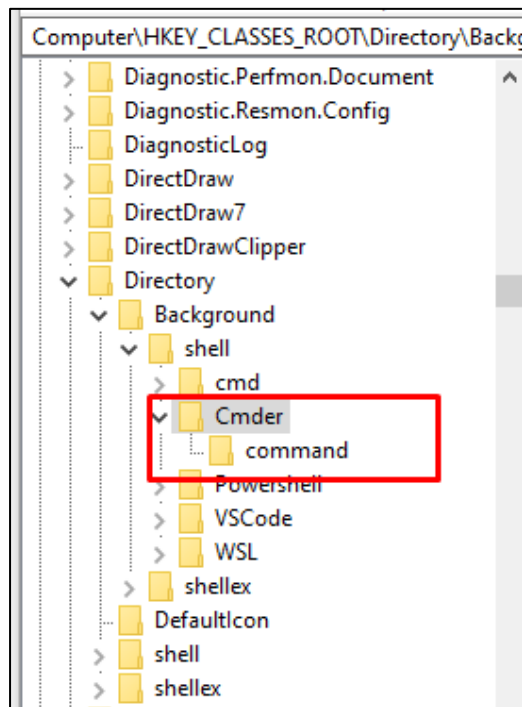
- Tambahkan direktori folder



- Lalu tambahkan juga di path system



- Buka **Regedit** & Setting Key pada shell



- Untuk di key **Cmdr**. Buat value untuk icon

(Default)	REG_SZ	(value not set)
icon	REG_EXPAND_SZ	D:\Apps\Laragon\bin\cmdr\Cmder.exe

- Untuk di key **command**. Buat value untuk aplikasi nya

Name	Type	Data
(Default)	REG_SZ	"D:\Apps\Laragon\bin\cmdr\Cmder.exe" "%V"

- Cek hasil

