

- LINK DE GITHUB

<https://github.com/Edson-XD/PROYECTO-API>

- EXPLICACION DEL PROYECTO

Este proyecto consiste en una aplicación desarrollada con **React** cuyo objetivo es mostrar información de países utilizando la API pública **REST Countries**. La aplicación demuestra cómo consumir datos desde un servicio externo y presentarlos en una interfaz ordenada usando componentes de **Bootstrap** para mejorar el diseño.

Al iniciar la aplicación, se utiliza el hook `useEffect` para ejecutar una petición `fetch` a la API. Esta petición solicita datos específicos de cada país, como su nombre, bandera, capital, población, idiomas y monedas. Una vez que la información llega, se almacena en el estado del componente mediante `useState`, lo que permite que la interfaz se actualice automáticamente con los datos obtenidos.

Para la presentación de la información se utiliza una **tabla de Bootstrap**, lo que facilita que los datos se visualicen de forma limpia, responsiva y profesional sin necesidad de código CSS adicional. Cada fila de la tabla representa un país y muestra:





- La bandera oficial mediante una imagen.
- El nombre común y el nombre oficial del país.
- La capital principal.
- La cantidad de población.
- Las monedas utilizadas.
- Los idiomas hablados.

Además, mientras se realiza la descarga de los datos desde la API, la aplicación muestra un mensaje de “Cargando...”, lo cual mejora la experiencia del usuario al indicar que el contenido está en proceso de obtenerse.



















Este proyecto es útil para comprender conceptos importantes de React como el manejo de estados, efectos, renderizado dinámico con `.map()`, y también cómo integrar librerías externas como Bootstrap para dar estilo a los componentes. En resumen, es una aplicación sencilla pero completa que integra consumo de API, actualización automática de la interfaz y uso de componentes visuales profesionales.


















- CAPTURAS DE PANTALLA DEL RESULTADO FINAL

Tabla de Países Edson Quintero



















Bandera	Nombre	Oficial	Capital	Población	Moneda	Idioma
	Antigua and Barbuda	Antigua and Barbuda	Saint John's	101,603	Eastern Caribbean dollar	English
	Bhutan	Kingdom of Bhutan	Thimphu	784,041	Bhutanese ngultrum, Indian rupee	Dzongkha
	Italy	Italian Republic	Rome	58,827,600	Euro	Italian, Catalan
	Tunisia	Tunisia	Tunis	10,643	Australian dollar, Tunisian dollar	English, Tunisian
	Anguilla	Anguilla	The Valley	15,710	Eastern Caribbean dollar	English
	Australia	Commonwealth of Australia	Canberra	21,586,074	Australian dollar	English
	Belize	Belize	Belmopan	411,634	Belize dollar	Belizean Creole, English, Spanish
	Vanuatu	Republic of Vanuatu	Port Vila	311,409	Vanuatu vatu	Bislama, English, French
	Belarus	Republic of Belarus	Minsk	9,109,290	Belarusian ruble	Belarusian, Russian
	Mauritius	Republic of Mauritius	Port Louis	1,343,741	Mauritian rupee	English, French, Mauritian Creole
	Laos	Laos People's Democratic Republic	Vientiane	7,647,800	Laos kip	Laos
	Senegal	Republic of Senegal	Dakar	16,913,258	West African CFA franc	French
	Turkey	Republic of Turkey	Ankara	85,664,544	Turkish lira	Turkish
	Bolivia	Plurinational State of Bolivia	Sucre	11,365,300	Bolivian boliviano	Aymara, Guaraní, Quechua, Spanish
	Sri Lanka	Democratic Socialist Republic of Sri Lanka	Sri	21,763,170	Sri Lankan rupee	Sinhala, Tamil
	Norfolk Island	Territory of Norfolk Island	Kingston	2,188	Australian dollar	English, Norfolk
	China	People's Republic of China	Beijing	1,409,200,000	Chinese yuan	Chinese
	Caribbean Netherlands	Bonaire, Sint Eustatius and Saba	Korolwijk	11,980	United States dollar	English, Dutch, Papiamentu
	Guernsey	Bailiwick of Guernsey	St. Peter Port	64,701	British pound, Guernsey pound	English, French, Guernésiais
	Sudan	Republic of the Sudan	Khartoum	11,662,000	Sudanese pound	Arabic, English
	Mayotte	Department of Mayotte	Mamoudouza	330,901	Euro	French
	Saint Barthélemy	Collectivity of Saint Barthélemy	Gustavia	10,962	Euro	French
	Vatican City	Vatican City State	Vatican City	882	Euro	Italian, Latin
	Turks and Caicos Islands	Turks and Caicos Islands	Cockburn Town	50,628	United States dollar	English
	Curaçao	Country of Curaçao	Willemstad	156,111	Netherlands Antillean guilder	English, Dutch, Papiamentu
	Botswana	Republic of Botswana	Gaborone	2,199,600	Botswana pula	English, Tswana
	Benin	Republic of Benin	Porto-Novo	11,234,280	West African CFA franc	French
	Lithuania	Republic of Lithuania	Vilnius	2,894,886	Euro	Lithuanian
	Montserrat	Montserrat	Plymouth	4,386	Eastern Caribbean dollar	English
	British Virgin Islands	Virgin Islands	Road Town	30,471	United States dollar	English
	Burundi	Republic of Burundi	Gitega	11,332,788	Burundian franc	French, Kirundi
	United States Minor Outlying Islands	United States Minor Outlying Islands	Washington DC	0	United States dollar	English



















Edson Arath Quintero Núñez 2-3

	Ireland	Republic of Ireland	Dublin	3,438,808	Euro	English, Irish
	Solomon Islands	Solomon Islands	Honara	730,325	Solomon Islands dollar	English
	Bermuda	Bermuda	Hamilton	64,091	Bermudian dollar	English
	Iceland	Republic of Iceland	Reykjavik	3,408,325	Euro	Finnish, Swedish
	Peru	Republic of Peru	Lima	34,338,284	Peruvian sol	Aymara, Quechua, Spanish
	Bangladesh	People's Republic of Bangladesh	Dhaka	169,838,371	Bangladeshi taka	Bengali
	Denmark	Kingdom of Denmark	Copenhagen	5,611,488	Danish krone	Danish
	Saint Vincent and the Grenadines	Saint Vincent and the Grenadines	Kingstown	116,672	Eastern Caribbean dollar	English
	Dominican Republic	Dominican Republic	Santo Domingo	10,771,584	Dominican peso	Spanish
	Moldova	Republic of Moldova	Chisinau	2,748,878	Moldovan leu	Romanian
	Bulgaria	Republic of Bulgaria	Sofia	7,417,368	Bulgarian lev	Bulgarian
	Costa Rica	Republic of Costa Rica	San José	5,398,625	Costa Rican colón	Spanish
	Namibia	Republic of Namibia	Windhoek	2,622,481	Namibian dollar, South African rand	Afrikaans, German, English, Herero, Oshana, Kungwe, Lozi, Nama, Tswana
	Iceland and Jan Mayen	Iceland and Jan Mayen	Reykjavik	2,338	Krone	Norwegian
	Luxembourg	Grand Duchy of Luxembourg	Luxembourg	681,871	Euro	German, French, Luxembourgish
	Russia	Russian Federation	Moscow	146,038,325	Russian ruble	Russian
	United Arab Emirates	United Arab Emirates	Abu Dhabi	11,284,243	United Arab Emirates dirham	Arabic
	Sint Maarten	Sint Maarten	Philipsburg	41,349	Netherlands Antillean guilder	English, French, Dutch



















	Bahamas	Commonwealth of the Bahamas	Nassau	396,401	Bahamian dollar, United States dollar	English
	Japan	Japan	Tokyo	123,216,800	Japanese yen	Japanese
	Nigeria	Federal Republic of Nigeria	Abuja	213,898,800	Nigerian naira	English
	Ghana	Republic of Ghana	Accra	23,742,380	Ghanaian cedi	English
	Sierra Leone	Republic of Sierra Leone	Freetown	5,677,691	Leone	English
	Saint Pierre and Miquelon	Saint Pierre and Miquelon	Saint-Pierre	5,879	Euro	French
	Albania	Republic of Albania	Tirana	2,363,314	Albanian lek	Albanian
	Tokelau	Tokelau	Fakaofo	2,698	New Zealand dollar	English, Samoan, Tokelauan
	Saint Helena, Ascension and Tristan da Cunha	Saint Helena, Ascension and Tristan da Cunha	Jamesstown	5,651	Pound sterling, Saint Helena pound	English
	Tonga	Kingdom of Tonga	Nuku'alofa	100,178	Tongan pa'anga	English, Tongan
	Turkmenistan	Turkmenistan	Ashgabat	5,037,841	Turkmenistan manat	Russian, Turkmen
	Djibouti	Republic of Djibouti	Djibouti	1,066,809	Djiboutian franc	Arabic, French
	Central African Republic	Central African Republic	Bangui	4,476,387	Central African CFA franc	French, Sango
	Lebanon	Lebanese Republic	Beirut	5,496,888	Lebanese pound	Arabic, French
	Latvia	Republic of Latvia	Riga	1,829,800	Euro	Latvian
	Cocos (Keeling) Islands	Territory of the Cocos (Keeling) Islands	West Island	588	Australian dollar	English
	Gambia	Republic of the Gambia	Banjul	2,422,712	dalasi	English



















Edson Arath Quintero Núñez 2-3

	Honduras	Republic of Honduras	Tegucigalpa	9,893,802	Honduran lempira	Spanish
	Niue	Niue	Alofi	1,881	New Zealand dollar	English, Niuean
	Mauritania	Islamic Republic of Mauritania	Nouakchott	4,827,502	Mauritanian ouguiya	Arabic
	Kosovo	Republic of Kosovo	Pristina	1,985,566	Euro	Albanian, Serbian
	Wallis and Futuna	Territory of the Wallis and Futuna Islands	Mata-Utu	11,628	CFP franc	French
	South Georgia	South Georgia and the South Sandwich Islands	King Edward Point	0	British pound	English
	French Polynesia	French Polynesia	Papeete	279,388	CFP franc	French
	Togo	Togolese Republic	Lomé	6,895,488	West African CFA franc	French
	Belgium	Kingdom of Belgium	Brussels	11,825,551	Euro	German, French, Dutch
	Zambia	Republic of Zambia	Lusaka	15,683,623	Zambian kwacha	English
	Cayman Islands	Cayman Islands	George Town	64,738	Cayman Islands dollar	English
	Pitcairn Islands	Pitcairn Group of Islands	Adamstown	33	New Zealand dollar	English
	Cook Islands	Cook Islands	Avarua	13,648	Cook Islands dollar, New Zealand dollar	English, Cook Islands Maori
	Madagascar	Republic of Madagascar	Antananarivo	31,727,842	Malagasy ariary	French, Malagasy
	Montenegro	Montenegro	Podgorica	623,327	Euro	Montenegrin
	South Korea	Republic of Korea	Seoul	51,709,888	South Korean won	Korean
	Ethiopia	Federal Democratic Republic of Ethiopia	Addis Ababa	111,852,888	Ethiopian birr	Amharic
	Mongolia	Mongolia	Ulan Bator	3,544,805	Mongolian tögrög	Mongolian

















	Slovakia	Slovak Republic	Bratislava	5,413,873	Euro	Slovak
	Cuba	Republic of Cuba	Havana	11,463,887	Cuban convertible peso, Cuban peso	Spanish
	Antarctica	Antarctica		1,398		
	Guatemala	Republic of Guatemala	Guatemala City	16,678,818	Guatemalan quetzal	Spanish
	French Guiana	Guiana	Cayenne	252,254	Euro	French
	Norway	Kingdom of Norway	Oslo	5,498,944	Norwegian krone	Norwegian Nynorsk, Norwegian Bokmål, Sami
	Grenada	Grenada	St George's	106,621	Eastern Caribbean dollar	English
	Réunion	Réunion Island	Saint Denis	696,175	Euro	French
	Chile	Republic of Chile	Santiago	20,206,353	Chilean peso	Spanish
	Colombia	Republic of Colombia	Bogotá	51,657,212	Colombian peso	Spanish
	Saudi Arabia	Kingdom of Saudi Arabia	Riyadh	33,388,288	Saudi riyal	Arabic
	Israel	State of Israel	Jerusalem	9,134,888	Israeli new sheqel	Arabic, Hebrew
	Germany	Federal Republic of Germany	Berlin	83,491,248	Euro	German
	New Zealand	New Zealand	Wellington	5,334,788	New Zealand dollar	English, Māori, New Zealand Sign Language
	Greenland	Greenland	Nuuk	56,542	krone	Greenlandic
	Kyrgyzstan	Kyrgyz Republic	Bishkek	7,381,888	Kyrgyzstan som	Kyrgyz, Russian
	El Salvador	Republic of El Salvador	San Salvador	6,628,876	United States dollar	Spanish
	Faroe Islands	Faroe Islands	Norðoyri	54,885	Danish krone, Faroese króna	Danish, Faroese


















Edson Arath Quintero Núñez 2-3

	Italy	Republic of Italy	Naples	16,131	United States dollar	English, Italian
	Malta	Republic of Malta	Valletta	314,258	Euro	English, Maltese
	Syria	Syrian Arab Republic	Damascus	21,626,889	Syrian pound	Arabic
	Timor-Leste	Democratic Republic of Timor-Leste	Dli	1,391,201	United States dollar	Portuguese, Tetum
	Croatia	Republic of Croatia	Zagreb	3,886,203	Euro	Croatian
	Papua New Guinea	Independent State of Papua New Guinea	Port Moresby	11,781,558	Papua New Guinean Kina	English, Hiri Motu, Tok Pisin
	Netherlands	Kingdom of the Netherlands	Amsterdam	18,106,436	Euro	Dutch
	Liberia	Republic of Liberia	Monrovia	5,248,671	Liberian dollar	English
	Somalia	Federal Republic of Somalia	Mogadishu	15,825,000	Somali shilling	Arabic, Somali
	Venezuela	Bolivarian Republic of Venezuela	Caracas	28,517,888	Venezuelan bolívar soberano	Spanish
	Haiti	Republic of Haiti	Port-au-Prince	11,867,852	Haitian gourde	French, Haitian Creole
	Algeria	People's Democratic Republic of Algeria	Algiers	41,488,088	Algerian dinar	Arabic
	Northern Mariana Islands	Commonwealth of the Northern Mariana Islands	Saipan	43,328	United States dollar	Carolinian, Chamorro, English
	Saint Martin	Saint Martin	Martinique	31,496	Euro	French
	Heard Island and McDonald Islands	Heard Island and McDonald Islands		0		English
	Aruba	Aruba	Oranjestad	101,968	Aruban florin	Dutch, Papiamentu
	Egypt	Arab Republic of Egypt	Cairo	101,271,288	Egyptian pound	Arabic
	Malawi	Republic of Malawi	Lilongwe	20,714,262	Malawian kwacha	English, Chewa


















	Equatorial Guinea	Republic of Equatorial Guinea	Kioko	1,698,768	Central African CFA franc	French, Portuguese, Spanish
	United States Virgin Islands	Virgin Islands of the United States	Charlotte Amalie	87,146	United States dollar	English
	Ecuador	Republic of Ecuador	Quito	16,183,680	United States dollar	Spanish
	Uzbekistan	Republic of Uzbekistan	Tashkent	31,859,636	Uzbekistani som	Russian, Uzbek
	Gabon	Gabonese Republic	Libreville	2,469,296	Central African CFA franc	French
	South Sudan	Republic of South Sudan	Juba	15,786,888	South Sudanese pound	English
	Iran	Islamic Republic of Iran	Tehran	85,961,888	Iranian rial	Persian (Farsi)
	Kazakhstan	Republic of Kazakhstan	Astana	20,438,588	Kazakhstani tenge	Kazakh, Russian
	Nicaragua	Republic of Nicaragua	Managua	6,851,888	Nicaraguan córdoba	Spanish
	Iceland	Iceland	Reykjavik	391,818	Icelandic króna	Icelandic
	Slovenia	Republic of Slovenia	Ljubljana	2,138,638	Euro	Slovene
	Guadeloupe	Guadeloupe	Basse-Terre	378,381	Euro	French
	Cameroon	Republic of Cameroon	Yaoundé	25,442,207	Central African CFA franc	English, French
	Argentina	Argentine Republic	Buenos Aires	46,725,284	Argentine peso	Gaucho, Spanish
	Azerbaijan	Republic of Azerbaijan	Baku	10,241,722	Azerbaijani manat	Azerbaijani
	Uganda	Republic of Uganda	Kampala	43,885,417	Ugandan shilling	English, Swahili
	Niger	Republic of Niger	Niamey	25,712,834	West African CFA franc	French
	Christmas Island	Territory of Christmas Island	Flying Fish Cove	1,682	Australian dollar	English

















Edson Arath Quintero Núñez 2-3

	Myanmar	Republic of the Union of Myanmar	Naypyidaw	31,278,758	Burmese kyat	Burmese
	Poland	Republic of Poland	Warsaw	31,351,399	Polish złoty	Polish
	Jordan	Hashemite Kingdom of Jordan	Amman	11,734,399	Jordanian dinar	Arabic
	Hong Kong	Hong Kong Special Administrative Region of the People's Republic of China	City of Victoria	7,327,399	Hong Kong dollar	English, Chinese
	DR Congo	Democratic Republic of the Congo	Kinshasa	11,433,899	Congolese franc	French, Kikongo, Lingala, Tshiluba, Swahili
	Eritrea	State of Eritrea	Asmara	3,697,899	Eritrean nakfa	Arabic, English, Tigrinya
	Kiribati	Independent and Sovereign Republic of Kiribati	South Tarawa	126,740	Australian dollar, Kiribati dollar	English, Gilbertese
	Marshall Islands	Republic of the Marshall Islands	Majuro	42,438	United States dollar	English, Marshallese
	Burkina Faso	Burkina Faso	Ouagadougou	24,676,553	West African CFA franc	French
	Zimbabwe	Republic of Zimbabwe	Harare	11,871,397	Zimbabwean dollar	Chibwa, English, Ndebele, Shona, Ndebele Southern Ndebele, Chewa, Shona, Sotho, Tonga, Tswana, Xhosa, Venda, Zulu, Zimbabwean Sign Language
	Kenya	Republic of Kenya	Nairobi	33,138,678	Kenyan shilling	English, Swahili
	Comoros	Union of the Comoros	Moroni	919,981	Comorian franc	Arabic, French, Comorian
	Gibraltar	Gibraltar	Gibraltar	34,698	Gibraltar pound	English
	Brunei	Nation of Brunei, Abode of Peace	Bandar Seri Begawan	459,598	Brunei dollar, Singapore dollar	Malay
	Sweden	Kingdom of Sweden	Stockholm	10,409,198	Swedish krona	Swedish
	Lesotho	Kingdom of Lesotho	Maseru	2,194,407	Lesotho loti, South African rand	English, Sesotho



















	Isle of Man	Isle of Man	Douglas	84,531	British pound, Manx pound	English, Manx
	Micronesia	Federated States of Micronesia	Palikir	105,564	United States dollar	English
	Tanzania	United Republic of Tanzania	Dodoma	68,151,894	Tanzanian shilling	English, Swahili
	Cape Verde	Republic of Cabo Verde	Praia	491,233	Cape Verdean escudo	Portuguese
	Afghanistan	Islamic Republic of Afghanistan	Kabul	43,844,399	Afghan afghani	Dari, Pashto, Turkmen
	Andorra	Principality of Andorra	Andorra la Vella	88,498	Euro	Catalan
	Greece	Hellenic Republic	Athens	10,498,728	Euro	Greek
	Vietnam	Socialist Republic of Vietnam	Hanoi	101,341,899	Vietnamese đồng	Vietnamese
	French Southern and Antarctic Lands	Territory of the French Southern and Antarctic Lands	Port aux Français	400	Euro	French
	Iraq	Republic of Iraq	Baghdad	46,198,790	Iraqi dinar	Arabic, Aramaic, Somali
	Libya	State of Libya	Tripoli	7,498,899	Libyan dinar	Arabic
	Portugal	Portuguese Republic	Lisbon	10,749,605	Euro	Portuguese
	Pakistan	Islamic Republic of Pakistan	Islamabad	241,499,401	Pakistani rupee	English, Urdu
	Maldives	Republic of the Maldives	Male	511,132	Maldivian rufiyaa	Maldivian
	Morocco	Kingdom of Morocco	Rabat	36,828,309	Moroccan dirham	Arabic, Berber
	Bosnia and Herzegovina	Bosnia and Herzegovina	Sarajevo	3,451,899	Bosnia and Herzegovina convertible mark	Bosnian, Croatian, Serbian
	Samoa	Independent State of Samoa	Apia	201,937	Samoa tala	English, Samoan




















Edson Arath Quintero Núñez 2-3

	Palestine	State of Palestine	Ramallah	5,483,458	Egyptian pound, Israeli new shekel, Jordanian dinar	Arabic
	Oman	Sultanate of Oman	Muscat	5,343,638	Omani rial	Arabic
	Bahrain	Kingdom of Bahrain	Manama	1,294,654	Bahraini dinar	Arabic
	United States	United States of America	Washington, D.C.	340,185,888	United States dollar	English
	Puerto Rico	Commonwealth of Puerto Rico	San Juan	3,883,295	United States dollar	English, Spanish
	British Indian Ocean Territory	British Indian Ocean Territory	Diego Garcia	0	United States dollar	English
	Jersey	Bailiwick of Jersey	Saint Helier	993,267	British pound, Jersey pound	English, French, Jèrriais
	North Macedonia	Republic of North Macedonia	Skopje	1,852,872	dinar	Macedonian
	Tunisia	Tunisian Republic	Tunis	11,572,168	Tunisian dinar	Arabic
	Trinidad and Tobago	Republic of Trinidad and Tobago	Port of Spain	1,367,764	Trinidad and Tobago dollar	English
	Estonia	Republic of Estonia	Tallinn	1,309,895	Euro	Estonian
	Singapore	Republic of Singapore	Singapore	6,116,268	Singapore dollar	English, Chinese, Malay, Tamil
	Panama	Republic of Panama	Panama City	4,064,788	Panamanian balboa, United States dollar	Spanish
	Switzerland	Swiss Confederation	Bern	8,682,848	Swiss franc	French, Swiss German, Italian, Romansh
	Uruguay	Oriental Republic of Uruguay	Montevideo	3,499,451	Uruguayan peso	Spanish
	Tajikistan	Republic of Tajikistan	Dushanbe	10,499,888	Tajikistani somoni	Russian, Tajik
	Taiwan	Republic of China (Taiwan)	Taipei	23,173,001	New Taiwan dollar	Chinese












	South Africa	Republic of South Africa	Pretoria	61,185,746	South African rand	Afrikaans, English, Southern Ndebele, Northern Sotho, Southern Sotho, Swazi, Tswana, Tsonga, Venda, Xhosa, Zulu
	Liechtenstein	Principality of Liechtenstein	Vaduz	40,968	Swiss franc	German
	Brazil	Federative Republic of Brazil	Brasília	211,471,857	Brazilian real	Portuguese
	Armenia	Republic of Armenia	Yerevan	3,676,288	Armenian dram	Armenian
	Georgia	Georgia	Tbilisi	4,888,821	lari	Georgian
	Åland Islands	Åland Islands	Mariehamn	35,694	Euro	Swedish
	Qatar	State of Qatar	Doha	3,173,824	Qatari riyal	Arabic
	Dominica	Commonwealth of Dominica	Roseau	67,488	Eastern Caribbean dollar	English
	Ukraine	Ukraine	Kyiv	33,962,088	Ukrainian hryvnia	Ukrainian
	Guinea	Republic of Guinea	Conakry	14,913,001	Guinean franc	French
	Macao	Macao Special Administrative Region of the People's Republic of China		683,858	Macaese pataca	Portuguese, Chinese
	Western Sahara	Saharawi Arab Democratic Republic	El Aaiún	690,984	Algerian dinar, Moroccan dirham, Mauritanian ouguiya	Berber, Hassaniya, Spanish
	Czechia	Czech Republic	Prague	10,882,347	Czech koruna	Czech, Slovak
	Austria	Republic of Austria	Vienna	9,088,801	Euro	German
	Saint Kitts and Nevis	Federation of Saint Christopher and Nevis	Basseterre	51,336	Eastern Caribbean dollar	English
	Saint Lucia	Saint Lucia	Castries	184,188	Eastern Caribbean dollar	English

Edson Arath Quintero Núñez 2-3

	Yemen	Republic of Yemen	Sana'a	22,684,503	Yemeni rial	Arabic
	Rwanda	Republic of Rwanda	Kigali	14,104,368	Rwandan franc	English, French, Kinyarwanda
	Monaco	Principality of Monaco	Monaco	36,423	Euro	French
	São Tomé and Príncipe	Democratic Republic of São Tomé and Príncipe	São Tomé	209,687	São Tomé and Príncipe dobra	Portuguese
	Republic of the Congo	Republic of the Congo	Brazzaville	6,142,188	Central African CFA franc	French, Kikongo, Lingala
	Paraguay	Republic of Paraguay	Asunción	6,109,644	Paraguayan guaraní	Guaraní, Spanish
	Bouvet Island	Bouvet Island		0		Norwegian
	Mozambique	Republic of Mozambique	Maputo	34,085,486	Mozambican metical	Portuguese
	France	French Republic	Paris	66,371,369	Euro	French
	Swaziland	Kingdom of Swaziland	Mbabane	1,203,549	Swazi lilangeni, South African rand	English, Swazi
	Barbados	Barbados	Bridgetown	283,888	Barbadian dollar	English
	Spain	Kingdom of Spain	Madrid	46,173,348	Euro	Spanish, Catalan, Basque, Galician
	Thailand	Kingdom of Thailand	Bangkok	63,829,640	Thai baht	Thai
	Guinea-Bissau	Republic of Guinea-Bissau	Bissau	1,781,388	West African CFA franc	Portuguese, Upper Guinea Creole
	Angola	Republic of Angola	Luanda	36,170,961	Angolan kwanza	Portuguese
	India	Republic of India	New Delhi	1,411,492,300	Indian rupee	English, Hindi, Tamil
	Martinique	Martinique	Fort-de-France	348,823	Euro	French
	New Caledonia	New Caledonia	Nouméa	284,596	CFP franc	French

	Seychelles	Republic of Seychelles	Victoria	133,728	Seychellois rupee	Seychellois Creole, English, French
	Falkland Islands	Falkland Islands	Stanley	3,662	Falkland Islands pound	English
	United Kingdom	United Kingdom of Great Britain and Northern Ireland	London	66,291,437	British pound	English
	Fiji	Republic of Fiji	Suva	900,868	Fijian dollar	English, Fijian, Fiji Hindi
	San Marino	Republic of San Marino	City of San Marino	34,132	Euro	Italian
	Mali	Republic of Mali	Bamako	22,395,488	West African CFA franc	French
	Canada	Canada	Ottawa	41,691,650	Canadian dollar	English, French
	Jamaica	Jamaica	Kingston	2,823,594	Jamaican dollar	English, Jamaican Patois
	Nauru	Republic of Nauru	Yaren	11,680	Australian dollar	English, Nauru
	Indonesia	Republic of Indonesia	Jakarta	284,438,760	Indonesian rupiah	Indonesian
	Guam	Guam	Hagåtña	133,836	United States dollar	Chamorro, English, Spanish
	Ivory Coast	Republic of Côte d'Ivoire	Yamoussoukro	21,718,276	West African CFA franc	French
	Kuwait	State of Kuwait	Kuwait City	4,881,254	Kuwaiti dinar	Arabic
	Philippines	Republic of the Philippines	Manila	114,523,888	Philippine peso	English, Filipino
	Guyana	Co-operative Republic of Guyana	Georgetown	713,975	Guyanese dollar	English
	Hungary	Hungary	Budapest	9,539,562	Hungarian forint	Hungarian
	Mexico	United Mexican States	Mexico City	135,575,786	Mexican peso	Spanish
	North Korea	Democratic People's Republic of Korea	Pyongyang	25,960,088	North Korean won	Korean
	Romania	Romania	Bucharest	19,036,001	Romanian leu	Romanian

Edson Arath Quintero Núñez 2-3

	Iceland	Republic of Iceland	Reykjavik	293,339,764	Islandic Krona	Islandic
	Guam	Guam	Hagåtña	133,836	United States dollar	Chamorro, English, Spanish
	Ivory Coast	Republic of Côte d'Ivoire	Yamoussoukro	21,778,275	West African CFA franc	French
	Kuwait	State of Kuwait	Kuwait City	4,891,254	Kuwaiti dinar	Arabic
	Philippines	Republic of the Philippines	Manila	114,522,889	Philippine peso	English, Filipino
	Guyana	Co-operative Republic of Guyana	Georgetown	712,973	Guyanese dollar	English
	Hungary	Hungary	Budapest	9,539,582	Hungarian forint	Hungarian
	Mexico	United Mexican States	Mexico City	130,575,788	Mexican peso	Spanish
	North Korea	Democratic People's Republic of Korea	Pyongyang	25,968,888	North Korean won	Korean
	Romania	Romania	Bucharest	19,694,001	Romanian leu	Romanian
	Suriname	Republic of Suriname	Paramaribo	614,988	Surinamese dollar	Dutch
	American Samoa	American Samoa	Pago Pago	45,718	United States dollar	English, Samoan
	Nepal	Federal Democratic Republic of Nepal	Kathmandu	29,911,848	Nepalese rupee	Nepali
	Chad	Republic of Chad	N'Djamena	16,348,757	Central African CFA franc	Arabic, French
	Serbia	Republic of Serbia	Belgrade	6,987,763	Serbian dinar	Serbian
	Cambodia	Kingdom of Cambodia	Phnom Penh	17,377,768	Cambodian riel, United States dollar	Khmer
	Malaysia	Malaysia	Kuala Lumpur	34,221,788	Malaysian ringgit	English, Malay
	Cyprus	Republic of Cyprus	Nicosia	1,442,814	Euro	Greek, Turkish