













































| Item | ✓ | Previe | Mfg | Cat | Part Number | Part Description | Qty | List | Ext List | Purchase | Purchase | Tag | Alias 1 |
|------|---|--------|-----|-----|-------------|--|-----|-------------|----------------------|---------------|-----------|-----|---------|
| 1 | ✓ | | KNO | KAS | XTB1DB5C | Starter beam set for dual table, (5' nominal) | 9 | \$ 1,718.00 | \$ 15,462.00 | 82.000 | \$ 309.24 | | |
| 2 | ✓ | | KNO | KAS | XTB1DB5E | Extension beam set for dual table, 60Wx3Dx8H, (5' nominal) | 25 | \$ 2,289.00 | \$ 57,225.00 | 82.000 | \$ 412.02 | | |
| 3 | ✓ | | KNO | KAS | XTB1EDD30 | End leg for dual sided tables, for 30"D worksurface (pair) | 9 | \$ 5,439.00 | \$ 48,951.00 | 82.000 | \$ 979.02 | | |
| 4 | ✓ | | KNO | KAS | XTB1ESD30 | End leg for single sided tables, for 30"D worksurface PAINT: Bright White | 3 | \$ 5,439.00 | \$ 16,317.00 | 82.000 | \$ 979.02 | | |
| 5 | ✓ | | KNO | KAS | XTB1FC | Cantilever, fixed height, for 30"D and 36"D worksurfaces PAINT: Bright White | 75 | \$ 271.00 | \$ 20,325.00 | 82.000 | \$ 48.78 | | |
| 6 | ✓ | | KNO | KAS | XTB1LP | Worksurface linking plate | 78 | \$ 36.00 | \$ 2,808.00 | 82.000 | \$ 6.48 | | |
| 7 | ✓ | | KNO | KAS | XTB1SB5C | Starter beam set for single sided table, (5' nominal) | 3 | \$ 1,503.00 | \$ 4,509.00 | 82.000 | \$ 270.54 | | |
| 8 | ✓ | | KNO | KAS | XTB1SB5E | Extension beam set for single sided table, 60Wx3Dx8H, (5' nominal) | 1 | \$ 2,077.00 | \$ 2,077.00 | 82.000 | \$ 373.86 | | |
| 9 | ✓ | | KNO | KAS | XTB1SLIK30 | Shroud for intermediate leg infeed kit, 30 PAINT: Bright White | 9 | \$ 258.00 | \$ 2,322.00 | 82.000 | \$ 46.44 | | |
| 10 | ✓ | | KNO | KAS | XTB1XD30 | Beam truss for dual sided table, for 30"D worksurface, 3Wx11Dx10H (CORE) 118 Core Paints FINISH: Bright White | 43 | \$ 631.00 | \$ 27,133.00 | 82.000 | \$ 113.58 | | |
| 11 | ✓ | | KNO | KAS | XTB1XS30 | Beam truss for single sided table, for 30"D worksurface, 3Wx11Dx10H (CORE) 118 Core Paints FINISH: Bright White | 7 | \$ 631.00 | \$ 4,417.00 | 82.000 | \$ 113.58 | | |
| 12 | ✓ | | KNO | KAS | XTB2LDD | Intermediate leg for dual sided table, for 30"D and 36"D (pair) 118 PAINT: Bright White | 9 | \$ 683.00 | \$ 6,147.00 | 82.000 | \$ 122.94 | | |
| 13 | ✓ | | KNO | KAS | XTB2LSD | Intermediate leg for single sided table, for 30"D and 36"D 118 PAINT: Bright White | 3 | \$ 683.00 | \$ 2,049.00 | 82.000 | \$ 122.94 | | |
| 14 | ✓ | | KNO | KAS | XTC160 | Top channel, 60Wx2-1/2Dx2H, (5' nominal) (CORE) 118 Core Paints FINISH: Bright White | 38 | \$ 245.00 | \$ 9,310.00 | 82.000 | \$ 44.10 | | |
| 15 | ✓ | | KNO | KAS | XTC1END | Top channel end cap, 2-1/2Dx2H (CORE) AA Core Paints FINISH: Anodized Aluminum | 24 | \$ 44.00 | \$ 1,056.00 | 82.000 | \$ 7.92 | | |
| 16 | ✓ | | KNO | KAS | XTCS16014A | Center screen to 43"H, acrylic, 60Wx14H, for 60" application O AA ACRYLIC: Opal FRAME: Anodized Aluminum | 38 | \$ 1,361.00 | \$ 51,718.00 | 82.000 | \$ 244.98 | | |
| 17 | ✓ | | KNO | KAS | XTR1BCC50 | Beam cable clips (50) | 12 | \$ 286.00 | \$ 3,432.00 | 82.000 | \$ 51.48 | | |
| 18 | ✓ | | KNO | KAS | XTR1FE | Flat end cover 118 PAINT: Bright White | 22 | \$ 30.00 | \$ 660.00 | 82.000 | \$ 5.40 | | |
| 19 | ✓ | | KNO | KAS | XTSM1S | Side screen brackets (pair), for squared edge worksurface (CORE) 118 Core Paints FINISH: Bright White | 93 | \$ 213.00 | \$ 19,809.00 | 82.000 | \$ 38.34 | | |
| 20 | ✓ | | KNO | KAS | XTSS13014F | Side screen to 43"H, tackable fabric, 28Wx14H, for 30"D application 10 (W1923) W19232 118 Fabric Group (10) FABRIC: Twister COL: Flurry FRAME: Bright White | 93 | \$ 879.00 | \$ 81,747.00 | 82.000 | \$ 158.22 | | |
| 21 | ✓ | | KNO | KAS | XTWB120 | Cable Basket, 10' | 21 | \$ 533.00 | \$ 11,193.00 | 82.000 | \$ 95.94 | | |
| 22 | ✓ | | KNO | KAS | XTWTX | Cable Basket Hanger, from truss 30/36D only 118 PAINT: Bright White | 48 | \$ 84.00 | \$ 4,032.00 | 82.000 | \$ 15.12 | | |
| sub | ✓ | | | | | Subtotal | | | \$ 392,699.00 | 82.000 | | | |
| 23 | ✓ | | KNO | KAS | XTR1DA | Duplex outlet, Circuit A | 72 | \$ 43.00 | \$ 3,096.00 | 82.000 | \$ 7.74 | 2+2 | 2+2 |
| 24 | ✓ | | KNO | KAS | XTR1DXO | Duplex outlet, Circuit X, orange | 72 | \$ 48.00 | \$ 3,456.00 | 82.000 | \$ 8.64 | 2+2 | 2+2 |
| 25 | ✓ | | KNO | KAS | XTR1DYO | Duplex outlet, Circuit Y, orange | 72 | \$ 48.00 | \$ 3,456.00 | 82.000 | \$ 8.64 | 2+2 | 2+2 |
| 26 | ✓ | | KNO | KAS | XTR1E424D | Dual raceway, four power + two data outlets each side, 4Hx42Wx2D, 2+2 eight-wire 118 PAINT: Bright White | 34 | \$ 487.00 | \$ 16,558.00 | 82.000 | \$ 87.66 | 2+2 | 2+2 |
| 27 | ✓ | | KNO | KAS | XTR1E424S | Single sided raceway, four power + two data outlets, 4Hx42Wx2D, 2+2 eight-wire 118 PAINT: Bright White | 4 | \$ 487.00 | \$ 1,948.00 | 82.000 | \$ 87.66 | 2+2 | 2+2 |
| 28 | ✓ | | KNO | KAS | XTR1EJ18 | Jumper, 18", 2+2 eight-wire | 19 | \$ 116.00 | \$ 2,204.00 | 82.000 | \$ 20.88 | 2+2 | 2+2 |
| 29 | ✓ | | KNO | KAS | XTR1EPI | Modular infeed, 2+2 eight-wire | 19 | \$ 252.00 | \$ 4,788.00 | 82.000 | \$ 45.36 | 2+2 | 2+2 |

| Item | ✓ | Previe | Mfg | Cat | Part Number | Part Description | Qty | List | Ext List | Purchase | Purchase | Tag | Alias 1 |
|------|---|---|-----|------|----------------------------------|--|-----|-------------|----------------------|---------------|-----------|--------|---------------|
| 30 |  |  | KNO | KAS | XTR10F | Outlet filler | 72 | \$ 36.00 | \$ 2,592.00 | 82.000 | \$ 6.48 | 2+2 | 2+2 |
| sub | | | | | | 2+2 Subtotal | | | \$ 38,098.00 | 82.000 | | | 2+2 |
| 31 |  |  | KNO | KFS | 3C24C09 | Mobile Pedestal, personal/box/file, 15Wx24Dx23-5/8H, with standard lock | 54 | \$ 1,106.00 | \$ 59,724.00 | 79.000 | \$ 232.26 | fix | fix |
| | | | | | F (CORE S) 118 (KEYALIKE) (LOCK) | Full extension box drawer slides Smooth Core Paints PAINT: Bright White LOCK: Keyed Alike Specify lock core & key separately | | | | | | | |
| 32 |  |  | KNO | KDH | D1WB26 | Worksurface Cable Management Basket, 26" | 54 | \$ 50.00 | \$ 2,700.00 | 83.000 | \$ 8.50 | fix | fix |
| 33 |  |  | KNO | KFS | KSPEC1 | Set of 1 cores/keys (black) | 54 | \$ 0.00 | \$ 0.00 | 79.000 | \$ 0.00 | fix | fix |
| 34 |  |  | KNO | REF | RDOCL21072WW | Clamp-On Outlet, 2 Power/1 Dual USB (210), 72L Cordset, White Housing and Bracket | 54 | \$ 592.00 | \$ 31,968.00 | 82.000 | \$ 106.56 | fix | fix |
| 35 |  |  | KNO | KAS | XTB1MB | Mid span support | 54 | \$ 130.00 | \$ 7,020.00 | 82.000 | \$ 23.40 | fix | fix |
| | | | | | 118 | PAINT: Bright White | | | | | | | |
| 36 |  |  | KNO | KAS | XTTS6030A | Worksurface, 60Wx28Dx1-1/4H, veneer square edge, with center hinged power access | 54 | \$ 1,126.00 | \$ 60,804.00 | 82.000 | \$ 202.68 | fix | fix |
| | | | | | 2 V414 AA | OPT: V2 Natural Veneer/Premium Techwood V2: Natural Oak RCBM (CORE) ACCESS: Anodized Aluminum | | | | | | | |
| sub | | | | | | fix Subtotal | | | \$ 162,216... | 80.912 | | | fix |
| 37 |  |  | KNO | KFS | 3C24C09 | Mobile Pedestal, personal/box/file, 15Wx24Dx23-5/8H, with standard lock | 18 | \$ 1,106.00 | \$ 19,908.00 | 79.000 | \$ 232.26 | htadj | htadj |
| | | | | | F (CORE S) 118 (KEYALIKE) (LOCK) | Full extension box drawer slides Smooth Core Paints PAINT: Bright White LOCK: Keyed Alike Specify lock core & key separately | | | | | | | |
| 38 |  |  | KNO | KDH | D1WB26 | Worksurface Cable Management Basket, 26" | 18 | \$ 50.00 | \$ 900.00 | 83.000 | \$ 8.50 | htadj | htadj |
| 39 |  |  | KNO | KFS | KSPEC1 | Set of 1 cores/keys (black) | 18 | \$ 0.00 | \$ 0.00 | 79.000 | \$ 0.00 | htadj | htadj |
| 40 |  |  | KNO | KTO* | QG90908JTB | base tone 47Wx28D Digital Switch | 18 | \$ 4,092.00 | \$ 73,656.00 | 82.000 | \$ 736.56 | htadj | htadj |
| | | | | | Finish | Bright White | | | | | | | |
| 41 |  |  | KNO | REF | RDOCL21072WW | Clamp-On Outlet, 2 Power/1 Dual USB (210), 72L Cordset, White Housing and Bracket | 18 | \$ 592.00 | \$ 10,656.00 | 82.000 | \$ 106.56 | htadj | htadj |
| 42 |  |  | KNO | KAS | XTB1FC | Cantilever, fixed height, for 30"D and 36"D worksurfaces | 18 | \$ 271.00 | \$ 4,878.00 | 82.000 | \$ 48.78 | htadj | htadj |
| | | | | | 118 | PAINT: Bright White | | | | | | | |
| 43 |  |  | KNO | KAS | XTSM1S | Side screen brackets (pair), for squared edge worksurface | 18 | \$ 213.00 | \$ 3,834.00 | 82.000 | \$ 38.34 | htadj | htadj |
| | | | | | (CORE) 118 | Core Paints FINISH: Bright White | | | | | | | |
| 44 |  |  | KNO | KAS | XTSS13014F | Side screen to 43"H, tackable fabric, 28Wx14H, for 30"D application | 18 | \$ 879.00 | \$ 15,822.00 | 82.000 | \$ 158.22 | htadj | htadj |
| | | | | | 10 (W1923) W19232 118 | Fabric Group (10) FABRIC: Twister COL: Flurry FRAME: Bright White | | | | | | | |
| 45 |  |  | KNO | KAS | XTTS6030A | Worksurface, 60Wx28Dx1-1/4H, veneer square edge, with center hinged power access | 18 | \$ 1,126.00 | \$ 20,268.00 | 82.000 | \$ 202.68 | htadj | htadj |
| | | | | | 2 V414 AA | OPT: V2 Natural Veneer/Premium Techwood V2: Natural Oak RCBM (CORE) ACCESS: Anodized Aluminum | | | | | | | |
| sub | | | | | | htadj Subtotal | | | \$ 149,922... | 81.608 | | | htadj |
| 46 |  |  | KNO | REF | RDOCL2072WW | Clamp-On Outlet, 2 Power/2 Data (202), 72L Cordset, White Housing and Bracket | 1 | \$ 490.00 | \$ 490.00 | 82.000 | \$ 88.20 | mob-07 | mob-07 |
| 47 |  |  | KNO | KAW | YBRS57 | Starter Rail, 57W, for 60" Wide Desk, (pair) | 1 | \$ 197.00 | \$ 197.00 | 82.000 | \$ 35.46 | mob-07 | mob-07 |
| | | | | | 118T | PAINT: Bright White (Textured) | | | | | | | |
| 48 |  |  | KNO | KAW | YELD30 | End Leg, Desk Height, 1W 27D 25H, for 30" deep top | 2 | \$ 351.00 | \$ 702.00 | 82.000 | \$ 63.18 | mob-07 | mob-07 |
| | | | | | 118T 118T | LEG: Bright White (Textured) CRADLE: Bright White (Textured) | | | | | | | |
| 49 |  |  | KNO | KAW | YT6030V | Antenna Desk Top, 60W 30D 1-1/4H, veneer | 1 | \$ 806.00 | \$ 806.00 | 82.000 | \$ 145.08 | mob-07 | mob-07 |
| | | | | | (V2) V414 R414 | V2 Natural/Premium Techwood Veneer V2: Natural Oak RCBM (CORE) EDGE: Natural Oak Synthetic | | | | | | | |
| sub | | | | | | mob-07 Subtotal | | | \$ 2,195.00 | 82.000 | | | mob-07 |
| 50 |  |  | KNO | KFS | C2F3936CCCC | Calibre Lateral File, 3-12" drawers with rails, 36Wx39H, with lock | 15 | \$ 1,421.00 | \$ 21,315.00 | 79.000 | \$ 298.41 | mob-11 | mob-11 |
| | | | | | (CORE S) 118 (RANDOM) | Smooth Core Paints PAINT: Bright White LOCK: Randomly Keyed | | | | | | | |
| 51 |  |  | KNO | KCP | QREC3918 | End Panel, for Calibre front file, 39Hx18D | 6 | \$ 737.00 | \$ 4,422.00 | 82.000 | \$ 132.66 | mob-11 | mob-11 |
| | | | | | (V2) V414 | V2 Natural Veneer/Premium Techwood V2: Natural Oak RCBM (CORE) | | | | | | | |

| Item | ✓ | Previe | Mfg | Cat | Part Number | Part Description | Qty | List | Ext List | Purchase | Purchase | Tag | Alias 1 |
|------|---|--------|-----|-----|----------------------|---|-----|-------------|----------------------|---------------|-----------|---------------|--------------------|
| 52 | ✓ | | KNO | KCP | QRSAC7218 | Rectilinear Calibre File Top, 72Wx18Dx1-1/4H | 1 | \$ 785.00 | \$ 785.00 | 82.000 | \$ 141.30 | mob-11 | mob-11 |
| | | | | | (2) V414 V414 | TOP: V2 Natural Veneer/Premium Techwood V2: Natural Oak RCBM (CORE) EDGE: Natural Oak RCBM | | | | | | | |
| 53 | ✓ | | KNO | KCP | QRSAEC10918 | File Top, 109Wx18Dx1-1/4H, Calibre front file and 1 endpanel | 1 | \$ 1,157.00 | \$ 1,157.00 | 82.000 | \$ 208.26 | mob-11 | mob-11 |
| | | | | | (2) V414 V414 | TOP: V2 Natural Veneer/Premium Techwood V2: Natural Oak RCBM (CORE) EDGE: Natural Oak RCBM | | | | | | | |
| 54 | ✓ | | KNO | KCP | QRSAC7318 | File Top, 73Wx18Dx1-1/4H, Calibre front file and 1 endpanel | 5 | \$ 796.00 | \$ 3,980.00 | 82.000 | \$ 143.28 | mob-11 | mob-11 |
| | | | | | (V2) V414 R414 | TOP: V2 Natural Veneer/Premium Techwood V2: Natural Oak RCBM (CORE) EDGE: Natural Oak Synthetic | | | | | | | |
| sub | | | | | | mob-11 Subtotal | | | \$ 31,659.00 | 79.980 | | | mob-11 |
| 55 | ✓ | | KNO | REF | RBDH48MR | Modesty Panel, 48Wx28-3/8H, Recessed, for 28-3/8" planning | 1 | \$ 650.00 | \$ 650.00 | 82.000 | \$ 117.00 | po_new_reconf | po_new_reconf |
| | | | | | 1 Y323 | V1 Techwood Veneer V1: Medium Walnut FCSM (CORE) | | | | | | | |
| 56 | ✓ | | KNO | REF | REDHBH124 | Bulkhead (false pedestal) 16Wx24Dx28-3/8H, for 28-3/8" planning | 1 | \$ 956.00 | \$ 956.00 | 82.000 | \$ 172.08 | po_new_reconf | po_new_reconf |
| | | | | | 1 Y323 | V1 Techwood Veneer V1: Medium Walnut FCSM (CORE) | | | | | | | |
| sub | | | | | | po_new_reconf Subtotal | | | \$ 1,606.00 | 82.000 | | | po_new_r... |
| 57 | | | KNO | KAS | QG91751FXTTS | Worksurface, 60Wx28Dx1-1/4H, veneer square edge, with center hinged power access | 1 | \$ 1,323.00 | \$ 1,323.00 | 82.000 | \$ 238.14 | to_be_ready | to_be_ready |
| | | | | | 2 V414 AA | OPT: V2 Natural Veneer/Premium Techwood V2: Natural Oak RCBM (CORE) ACCESS: Anodized Aluminum | | | | | | | |
| sub | | | | | | to_be_ready Subtotal | | | \$ 1,323.00 | 82.000 | | | to_be_ready |
| | | | | | | Grand Total | | | \$ 779,718.00 | 81.616 | | | |