

Compensation on Period

Risk Score

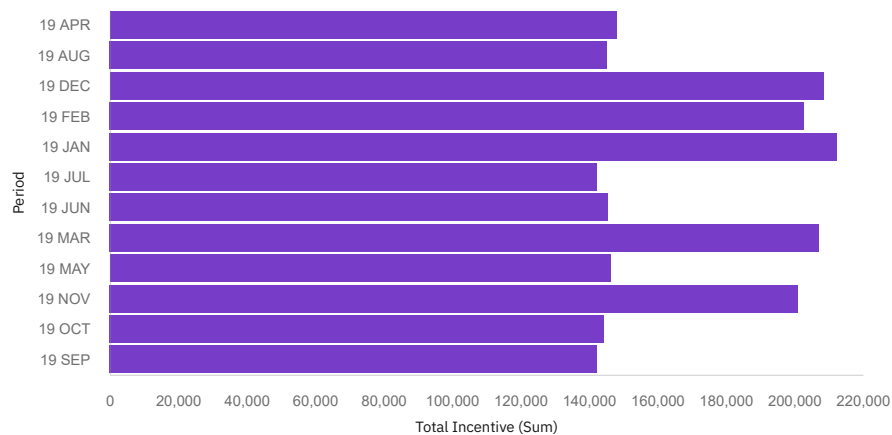
Branch Average

128.14 3.99M

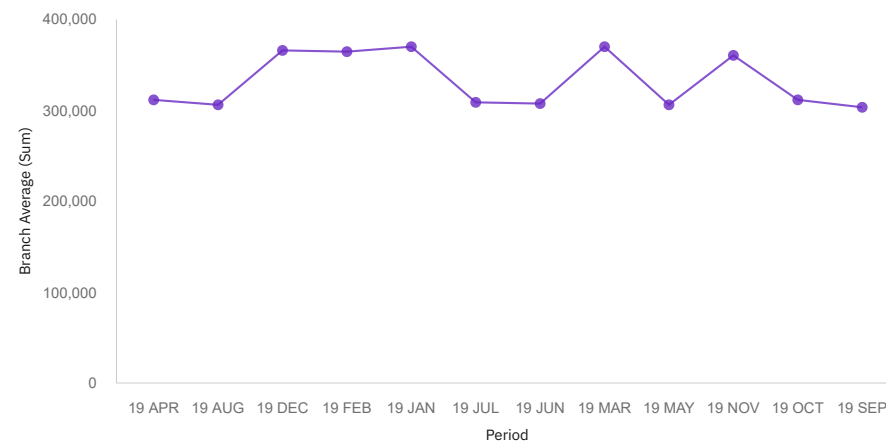
Risk Score

Branch Average

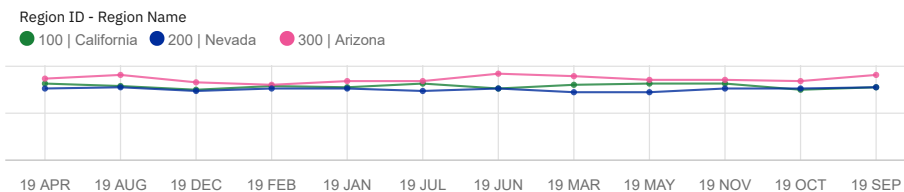
Total Incentive by Period



Branch Average by Period



Complaints by Customer Advisor Education Level



Branch	
101 - 29171 Heathercliff Rd	102 - 1430 Wilshire Blvd
201 - 400 N Green Valley Pkwy	202 - 1000 Nevada Hwy
301 - 6310 E Greenway Rd	302 - 6665 W Peoria Ave
401 - 940 Long Beach Boulevard	402 - 445 S Figueroa St
501 - 4080 Spring Mountain Rd	502 - 11730 W Charleston Blvd
601 - 1400 E Southern Ave	602 - 2036 E Camelback Rd
701 - 1190 Orange Ave	702 - 5500 Grossmont Center ...
801 - 7280 S Rainbow Blvd	802 - 700 N Virginia St
901 - 1481 E Williams Field Rd	902 - 175 Lemmon Dr
1001 - 1701 E Speedway Blvd	1002 - 222 W Esperanza Blvd

