

# Credit Card Customer Report

Revenue

57M

Total Interest

7.98M

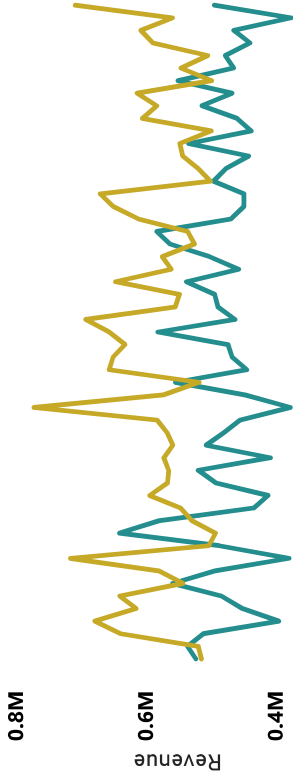
Total Income

588M

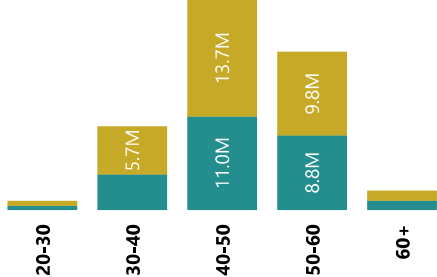
CSS

3.19

Revenue vs Gender



Age Group



Weekly Start Date



customer\_job

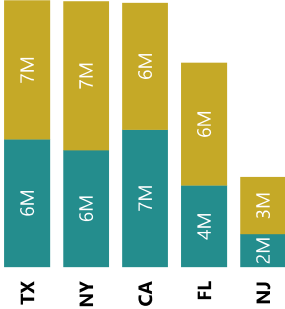


Sum of Revenue Sum of total\_trans Sum of income

customer_job	Sum of Revenue	Sum of total_trans	Sum of income
Blue-collar	7040606	5602930	73516911
Businessman	17697472	14538883	190350431
Govt	8335534	6701573	90834727
Retirees	4617448	3689646	49619308
Selfemployed	8542826	6640301	77659931

**Total** 56517011 45533021 587599783

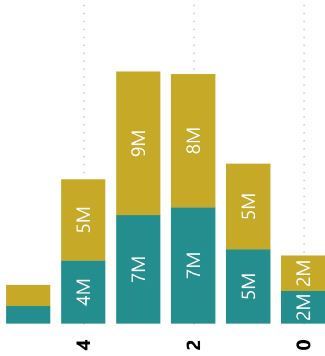
Revenue by State



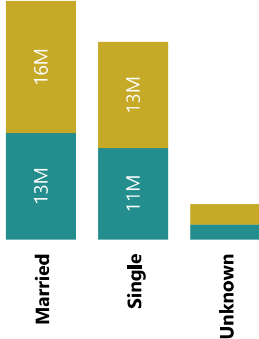
Salary Group



Dependent Count



Marital Status



Education Level

