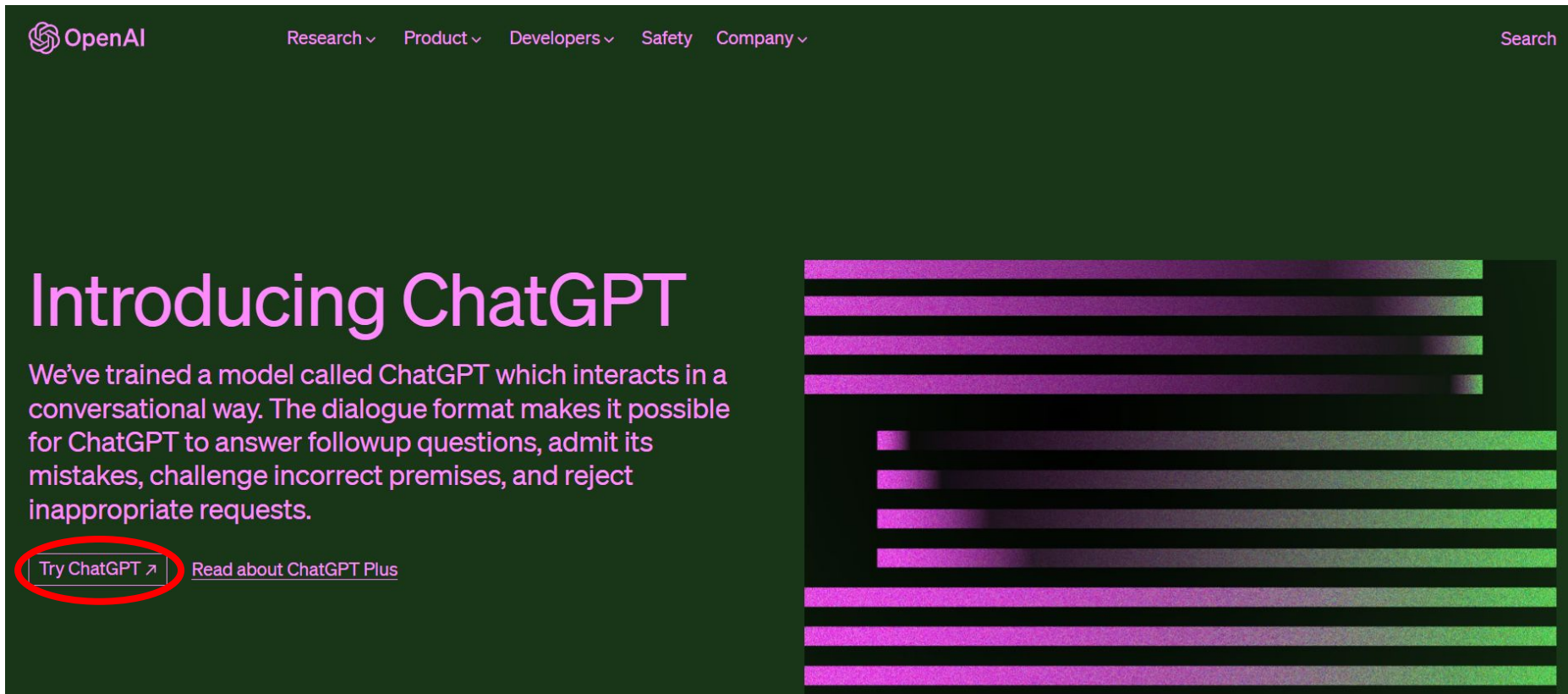


ChatGPT 独習

導入方法

2. Try ChatGPTをクリック



The image is a screenshot of the OpenAI website's homepage. At the top left is the OpenAI logo. To its right is a navigation menu with links for 'Research', 'Product', 'Developers', 'Safety', and 'Company', each followed by a downward arrow. In the top right corner is a 'Search' link. The main heading 'Introducing ChatGPT' is displayed in a large, bold, black font. Below it, a paragraph describes ChatGPT as a conversational model. At the bottom left, there are two buttons: 'Try ChatGPT' and 'Read about ChatGPT Plus'. The 'Try ChatGPT' button is highlighted with a red circle. To the right of the text, there is a large, abstract graphic consisting of several horizontal bars of varying lengths and colors (blue, orange, and grey) arranged in a staggered, overlapping fashion.

OpenAI

Research ▾ Product ▾ Developers ▾ Safety Company ▾

Search

Introducing ChatGPT

We've trained a model called ChatGPT which interacts in a conversational way. The dialogue format makes it possible for ChatGPT to answer followup questions, admit its mistakes, challenge incorrect premises, and reject inappropriate requests.

[Try ChatGPT ↗](#) [Read about ChatGPT Plus](#)

3. 初回は登録が必要になるので、「Sign up」を選択



Welcome to ChatGPT

Log in with your OpenAI account to continue

Log in

Sign up

4. メールアドレスを入力し、「Continue」を押下
続けて、任意のパスワードを入力し、「Continue」を押下



Create your account

Please note that phone verification is required for signup. Your number will only be used to verify your identity for security purposes.

Email address

|

Continue


Already have an account? [Log in](#)

5. 入力したメールアドレスに確認メールが送られるため、そのメールから「Verify email address」を押下



Verify your email

We sent an email to [REDACTED]
Click the link inside to get started.

 Open Gmail

[Resend email](#)

Web画面



Verify your email address

To continue setting up your OpenAI account, please verify that this is your email address.

[Verify email address](#)

メール本文

6. 名前と生年月日を入力する



Tell us about you



Continue

By clicking "Continue", you agree to our [Terms](#) and
acknowledge our [Privacy policy](#)

7. 電話番号を入力する



Verify your phone number

+81 |

Send code


8. 入力した電話番号に承認コードが送られる



Enter code

Please enter the code we just sent you.

9. 利用準備完了！



ChatGPT



Examples

"Explain quantum computing in simple terms" →

"Got any creative ideas for a 10 year old's birthday?" →

"How do I make an HTTP request in Javascript?" →



Capabilities

Remembers what user said earlier in the conversation

Allows user to provide follow-up corrections

Trained to decline inappropriate requests



Limitations

May occasionally generate incorrect information

May occasionally produce harmful instructions or biased content

Limited knowledge of world and events after 2021

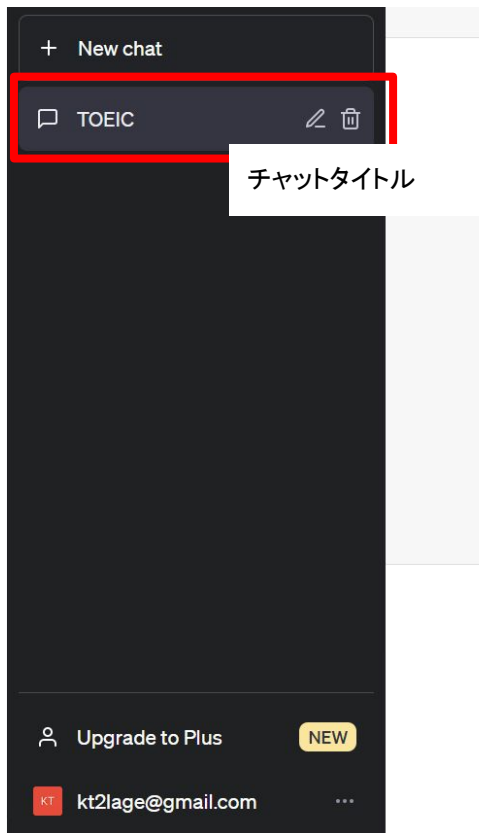
Send a message.



Free Research Preview. ChatGPT may produce inaccurate information about people, places, or facts. [ChatGPT Mar 23 Version](#)

利用方法

画面説明



ユーザが入力したメッセージ



TOEICのpart5で出題されそうな英文を3つ作って



Certainly! Here are three more example sentences that could be used in TOEIC Part 5:



1. "The IT department is currently working on a software upgrade that will improve the company's network security."
2. "According to the latest sales figures, the company's revenue has increased by 15% compared to the same period last year."
3. "The HR department is organizing a series of training sessions on workplace diversity and inclusion for all employees."

ChatGPTの回答

メッセージ入力欄



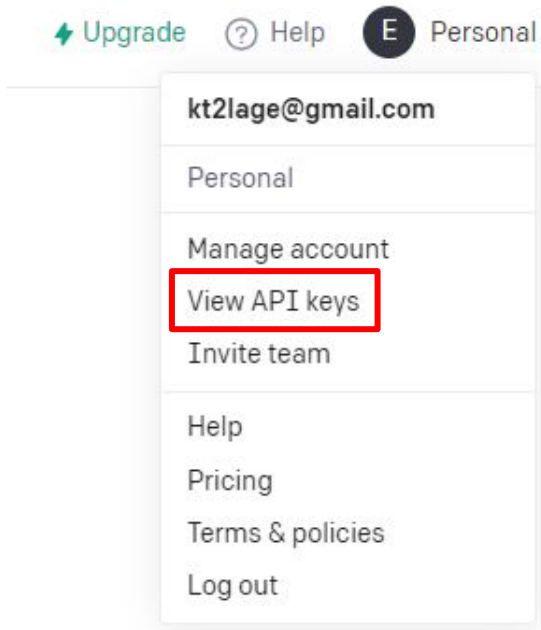
Regenerate response

Send a message.



Free Research Preview. ChatGPT may produce inaccurate information about people, places, or facts. [ChatGPT Mar 23 Version](#)

APIキーの発行



手順3

1. OpenAI の [公式サイト](#) へアクセス
2. ログインする
3. 画面右上のPersonal → View API Keys を押下
4. Create new secret key を押下
5. 任意の鍵名を入力することで、APIキーが発行される