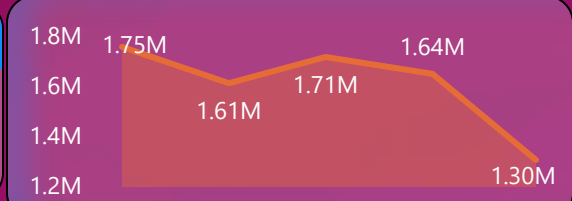


# SALE DASHBOARD

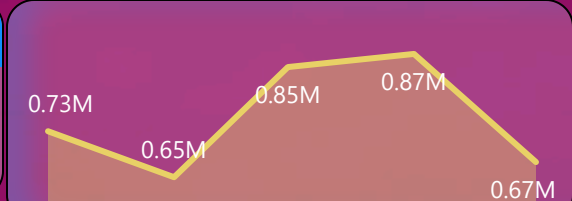
Total Sale

8.0M




Total Cost

3.8M



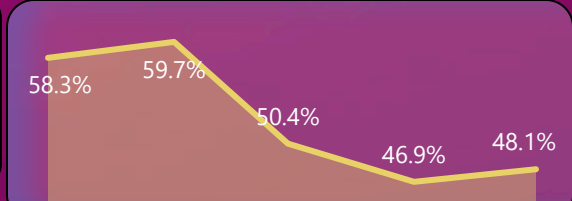
Total Profit

4.2M



Profit %

52.9%



Total Customers

323K



Sale Per Customer

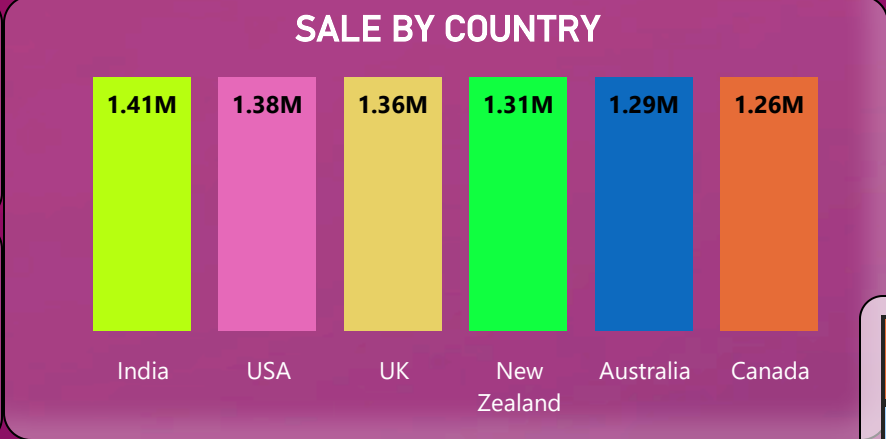
24.8



Delish

Jucies

Yummies



Sales person	Profit %	Sale Per Customer	Total Profit
Gunar Cockshoot	50.0%	28.62	198,555.06
Gigi Bohling	55.1%	28.50	229,884.04
Kaine Padly	61.8%	27.91	263,376.83
Dotty Strutley	54.5%	26.30	214,186.44
Husein Augar	54.4%	26.18	243,231.18
Andria Kimpton	53.9%	26.14	247,723.44
Curtice Advani	62.4%	25.82	230,662.17
Barr Faughny	47.4%	25.35	164,419.81
Karlen McCaffrey	48.4%	25.19	173,574.17
Kelci Walkden	50.8%	25.14	226,275.67
Madelene Upcott	53.4%	24.99	212,561.09
Beverie Moffet	49.9%	24.94	194,546.22
Jan Morforth	55.1%	24.88	221,539.91
Rafaelita Blaksland	54.2%	24.03	211,268.20

☐ Select all

☒ Americas

☒ APAC

☒ Europe

Product	Total Profit	Profit %
50% Dark Bites	166,988.12	49.5%
70% Dark Bites	240,035.04	64.5%
85% Dark Bars	99,934.32	27.5%
99% Dark & Pure	248,238.11	63.5%
After Nines	-54,591.08	-14.5%
Almond Choco	198,001.95	61.5%
Baker's Choco Chips	29,026.38	9.5%
Caramel Stuffed Bars	243,893.36	60.5%
Choco Coated Almonds	318,045.76	84.5%
Drinking Coco	160,036.24	40.5%
Eclairs	124,164.98	39.5%
Fruit & Nut Bars	307,661.92	77.5%
Manuka Honey Choco	207,235.20	51.5%
Milk Bars	215,075.42	61.5%
Mint Chip Choco	228,963.60	68.5%

