

>

🔗

📄

👤

⋮

✎

🗑

G41-12

Created by Ekaterina Soldatova 3 months ago

Updated by Ekaterina Soldatova 11 minutes ago

Visible to Ekaterina Soldatova

✦

The main page. The button "Delete Customer" is missed on the homepage.

👍

📄

1. Go to page <https://demo.guru99.com/telecom/index.html>

2. See on elements of the homepage

Actual result: The button "Delete Customer" is missed on the homepage

Expected result: The button "Delete Customer" is located on the homepage, the source is requirements (point 3 of the requirements) <https://docs.google.com/spreadsheets/d/17pDHGwkAFIrDY8UifVdkKrw2lv6KFSYgSOcryty1Fk/edit#gid=0>

✓

Subtask of 1

+

📎

SUBTASK OF 1 ISSUE (1 UNRESOLVED)

★

N

G41-7

Testing Documentation Ekaterina Soldatova

Project	group4.1
Priority	Major
Type	Bug
State	Open
Assignee	Unassigned
Sprints	Unscheduled
Environment	Browser Google Chrome 111.0.5563.65, OS Windows 11 Version 22H2

Watchers 1 >

★ Stop watching

Boards >

+ Add to board

>

🔗

📄

👤

⋮

✎

🗑

G41-17

Created by Ekaterina Soldatova 3 months ago

Updated by Ekaterina Soldatova 8 minutes ago

Visible to Ekaterina Soldatova

✦

The main page. The button "Delete Customer" is missed on the hamburger menu.

👍

1. Go to page <https://demo.guru99.com/telecom/index.html>

2. Open the hamburger menu by icon "hamburger menu" clicking

3. See on the elements of the hamburger menu

Actual result: The button "Delete Customer" is missed on the hamburger menu

Expected result: The button "Delete Customer" is located on the hamburger menu, the source is requirements (point 5 of the homepage of the requirements) <https://docs.google.com/spreadsheets/d/17pDHGwkAFIrDY8UifVdkKrw2lv6KFSYgSOcryty1Fk/edit#gid=0>

Subtask of 1

+

📎

SUBTASK OF 1 ISSUE (1 UNRESOLVED)

★

N

G41-7

Testing Documentation Ekaterina Soldatova

Project	group4.1
Priority	Normal
Type	Bug
State	Open
Assignee	Unassigned
Sprints	Unscheduled
Environment	Browser Google Chrome 111.0.5563.65, OS Windows 11 Version 22H2

Watchers 1 >

★ Stop watching

Boards >

+ Add to board

>

🔗

📄

👤

⋮

✎

🗑

G41-25

Created by Ekaterina Soldatova 3 months ago

Updated by Ekaterina Soldatova a minute ago

Visible to Ekaterina Soldatova

★

The page "Add Customer", the block "Billing Address". Fields "FirstName", "LastName", "Email", "Address", "Mobile Number" don't have a names.

👍

1. Go to page <https://demo.guru99.com/telecom/index.html>

2. Click on the button Add Customer on the homepage

3. See on the area above box of the fields "FirstName", "LastName", "Email", "Address", "Mobile Number"

Actual result: Fields "FirstName", "LastName", "Email", "Address", "Mobile Number" don't have names.

Expected result: Fields "FirstName", "LastName", "Email", "Address", "Mobile Number" should have names the same of the names of the appropriate fields, the source is requirements (point 5 of the Add Customer of the requirements) <https://docs.google.com/spreadsheets/d/17pDHGwkAFIrDY8UifVdkKrw2lv6KFSYgSOcryty1Fk/edit#gid=0>

✓

Subtask of 1

+

📎

SUBTASK OF 1 ISSUE (1 UNRESOLVED)

★

N

G41-7

Testing Documentation Ekaterina Soldatova

Project	group4.1
Priority	Normal
Type	Bug
State	Open
Assignee	Unassigned
Sprints	Unscheduled
Environment	Browser Google Chrome 111.0.5563.65, OS Windows 11 Version 22H2

Watchers 1 >

★ Stop watching

Boards >

+ Add to board

>_

🔗

📄

👤

⋮

✎

🗑

G41-20

Created by Ekaterina Soldatova 3 months ago

Updated by Ekaterina Soldatova 6 minutes ago

🔒 Visible to Ekaterina Soldatova

The page "Add Customer". Required fields isn't marked *

1. Go to page <https://demo.guru99.com/telecom/index.html>

2. Click on the button Add Customer on the homepage

3. See on the area near fields "FirstName", "LastName", "Email", "Address", "Mobile Number"

Actual result: Required fields "FirstName", "LastName", "Email", "Address", "Mobile Number" isn't marked *

Expected result: Required fields "FirstName", "LastName", "Email", "Address", "Mobile Number" is marked *, the source is requirements (point 6 of the Add Customer of the requirements)

<https://docs.google.com/spreadsheets/d/17pDHGwkAFirDY8UIfVdkKrw2lv6KFSYgS0cryty1Fk/edit#gid=0>

Project	group4.1
Priority	Minor
Type	Bug
State	Open
Assignee	Unassigned
Sprints	Unscheduled
Environment	Browser Google Chrome 111.0.5563.65, OS Windows 11 Version 22H2

Subtask of 1

SUBTASK OF 1 ISSUE (1 UNRESOLVED)

★

N

G41-7

Testing Documentation Ekaterina Soldatova

Attachments 1



>_

🔗

📄

👤

⋮

✎

🗑

G41-28

Created by Ekaterina Soldatova 3 months ago

Updated by Ekaterina Soldatova just now

🔒 Visible to Ekaterina Soldatova

★ The page "Add Customer", the field "Address". The placeholder has wrong name for the field "Address".

1. Go to page <https://demo.guru99.com/telecom/index.html>

2. Click on the button Add Customer on the homepage

3. See on placeholder of the fields "Address"

Actual result: The field "Address" has the placeholder "Enter your address"

Expected result: The field "Address" should have the placeholder "Address", the source is requirements (point 5 of the Add Customer of the requirements)

<https://docs.google.com/spreadsheets/d/17pDHGwkAFirDY8UIfVdkKrw2lv6KFSYgS0cryty1Fk/edit#gid=0>

Project	group4.1
Priority	Minor
Type	Bug
State	Open
Assignee	Unassigned
Sprints	Unscheduled
Environment	Browser Google Chrome 111.0.5563.65, OS Windows 11 Version 22H2

Subtask of 1

SUBTASK OF 1 ISSUE (1 UNRESOLVED)

★

N

G41-7

Testing Documentation Ekaterina Soldatova

Attachments 1



G41-29

Created by Ekaterina Soldatova 3 months ago

Updated by Ekaterina Soldatova just now

Visible to Ekaterina Soldatova

★

The page "Add Customer". Unable to reset the error message under the required fields by the button "Reset" clicking.

1. Go to page <https://demo.guru99.com/telecom/index.html>

2. Click on the button Add Customer on the homepage

3. Fill the required fields "FirstName" - Kate

4. Fill the required fields "LastName" - Popova

5. Fill the required fields "Email" - test@mail.com

6. Fill the required fields "Address" - Moscow Ivanivskiy prospekt 29 83

7. Click on the field "Mobile Number"

8. The field "Mobile Number" leave blank

9. Get the error message "Mobile must not be blank"

10. Click on the button "Reset"

Actual result: The message "Mobile must not be blank" isn't reseted after by the button "Reset" clicking

Expected result: The message "Mobile must not be blank" is reseted after by the button "Reset" clicking , the source is requirements (point 8 of the Add Customer of the requirements) <https://docs.google.com/spreadsheets/d/17pDHGwkAFirDY8UIfVdkKrw2lv6KFSYgS0cryty1Fk/edit#gid=0>

Subtask of 1

Subtask of 1 issue (1 unresolved)

★ N G41-7 Testing Documentation Ekaterina Soldatova

Attachments 1

Project

group4.1

Priority

Normal

Type

Bug

State

Open

Assignee

Unassigned

Sprints

Unscheduled

Environment

Browser Google Chrome 111.0.5563.65, OS Windows 11 Version 22H2

Watchers 1

★ Stop watching

Boards

+ Add to board

G41-34

Created by Ekaterina Soldatova 3 months ago

Updated by Ekaterina Soldatova just now

Visible to Ekaterina Soldatova

★

The page "Add Customer", the field "FirstName". The error message has a mistake if entering Cyrillic in the field.

1. Go to page <https://demo.guru99.com/telecom/index.html>

2. Click on the button "Add Customer" on the homepage

3. Input any Cyrillic symbols in the field "FirstName"

4. See the error message under the field "FirstName"

Actual result: In this case the error message of the field "FirstName" is **"Numbers are not allowed"**

Expected result: In this case the error message of the field "FirstName" should have the message **"Cyrillic are not allowed"**, the source is requirements (point 2 of the part validation of the fields) <https://docs.google.com/spreadsheets/d/17pDHGwkAFirDY8UIfVdkKrw2lv6KFSYgS0cryty1Fk/edit#gid=0>

Subtask of 1

Subtask of 1 issue (1 unresolved)

★ N G41-7 Testing Documentation Ekaterina Soldatova

Attachments 1

Project

group4.1

Priority

Minor

Type

Bug

State

Open

Assignee

Unassigned

Sprints

Unscheduled

Environment

Browser Google Chrome 111.0.5563.65, OS Windows 11 Version 22H2

Watchers 1

★ Stop watching

Boards

+ Add to board

G41-35

Created by Ekaterina Soldatova 3 months ago

Updated by Ekaterina Soldatova just now

Visible to Ekaterina Soldatova

★

The page "Add Customer", the field "LastName". The error message has a mistake if entering Cyrillic in the field.

1. Go to page <https://demo.guru99.com/telecom/index.html>

2. Click on the button "Add Customer" on the homepage

3. Input any Cyrillic symbols in the field "LastName"

4. See the error message under the field "LastName"

Actual result: In this case the error message of the field "LastName" is "Numbers are not allowed"

Expected result: In this case the error message of the field "LastName" should have the message **"Cyrillic are not allowed"**, the source is requirements (point 3 of the part validation of the fields) <https://docs.google.com/spreadsheets/d/17pDHGwkAFirDY8UIfVdkKrw2lv6KFSYgS0cryty1Fk/edit#gid=0>

Subtask of 1

Subtask of 1 issue (1 unresolved)

★ N G41-7 Testing Documentation Ekaterina Soldatova

Attachments 1

Priority

Minor

Type

Bug

State

Open

Assignee

Unassigned

Sprints

Unscheduled

Environment

Browser Google Chrome 111.0.5563.65, OS Windows 11 Version 22H2

Watchers 1

★ Stop watching

Boards

+ Add to board

G41-37

Created by Ekaterina Soldatova 3 months ago

Updated by Ekaterina Soldatova just now

Visible to Ekaterina Soldatova

★

The page "Add Customer", the field "Email". The error messages have a typo "ID" if the field "Email" is empty or inputting any unallowed symbols.

1. Go to page <https://demo.guru99.com/telecom/index.html>

2. Click on the button "Add Customer" on the homepage

3. Click on the field "Email"

4. Leave blank the field "Email"

5. See the error message under the field "Email"

6. Input unallowed symbols in the field "Email" example any numbers

7. See the error message under the field "Email"

Actual result: The error message of the field "Email" is "Email-ID must not be blank" and "Email-ID is not valid"

Expected result: The error message of the field "Email" should have the message "Email must not be blank" and "Email is not valid", the source is requirements (point 4 of the part validation of the fields) <https://docs.google.com/spreadsheets/d/17pDHGwkAFirDY8UifVdkKrw2lv6KFSYgS0cryty1Fk/edit#gid=0>

Subtask of 1



+

SUBTASK OF 1 ISSUE (1 UNRESOLVED)

★ N G41-7 Testing Documentation Ekaterina Soldatova

Attachments 2

+



Project	group4.1
Priority	Minor
Type	Bug
State	Open
Assignee	Unassigned
Sprints	Unscheduled
Environment	Browser Google Chrome 111.0.5563.65, OS Windows 11 Version 22H2

Watchers 1 > ★ Stop watching

Boards > + Add to board

G41-39

Created by Ekaterina Soldatova 3 months ago

Updated by Ekaterina Soldatova just now

Visible to Ekaterina Soldatova

★

The page "Add Customer", the field "Address". The error message is shown under the field "Address" in the case allowed special characters dot and comma is entered.

1. Go to page <https://demo.guru99.com/telecom/index.html>

2. Click on the button "Add Customer" on the homepage

3. Input in the field "FirstName", example Olya

4. Input in the field "LastName", example Ivaniva

5. Input in the field "Email", example test@mail.com

6. Input address using Latin symbols, numbers, comma and dot, example Moscow, Ivanovskiy prospect, 29, 35.

7. See the error message under the field "Address"

8. Input in the field "Mobile Number", example 5648556788

9. Click on the button "Submit"

Actual result: The error message is shown under the field "Address". User can't be added.

Expected result: The error message isn't shown under the field "Address". User can be added, the source is requirements (point 5 of the part validation of the fields) <https://docs.google.com/spreadsheets/d/17pDHGwkAFirDY8UifVdkKrw2lv6KFSYgS0cryty1Fk/edit#gid=0>

Subtask of 1


+

SUBTASK OF 1 ISSUE (1 UNRESOLVED)

★ N G41-7 Testing Documentation Ekaterina Soldatova

Attachments 1

+



Project	group4.1
Priority	Normal
Type	Bug
State	Open
Assignee	Unassigned
Sprints	Unscheduled
Environment	Browser Google Chrome 111.0.5563.65, OS Windows 11 Version 22H2

Watchers 1 > ★ Stop watching

Boards > + Add to board

G41-40

Created by Ekaterina Soldatova 3 months ago

Updated by Ekaterina Soldatova just now

Visible to Ekaterina Soldatova

★

The page "Add Customer", the field "Address". The error message has a mistake if entering Cyrillic in the field.

1. Go to page <https://demo.guru99.com/telecom/index.html>

2. Click on the button "Add Customer" on the homepage

3. Input any Cyrillic symbols in the field "Address" example Москва Ивановский проспект 29

4. See the error message under the field "Address"

Actual result: In this case the error message of the field "Address" is "Special characters are not allowed"

Expected result: In this case the error message of the field "Address" should has the message "Cyrillic are not allowed", the source is requirements (point 5 of the part validation of the fields) <https://docs.google.com/spreadsheets/d/17pDHGwkAFirDY8UifVdkKrw2lv6KFSYgS0cryty1Fk/edit#gid=0>

Subtask of 1

+

SUBTASK OF 1 ISSUE (1 UNRESOLVED)

★ N G41-7 Testing Documentation Ekaterina Soldatova

Attachments 1

+



Project	group4.1
Priority	Minor
Type	Bug
State	Open
Assignee	Unassigned
Sprints	Unscheduled
Environment	Browser Google Chrome 111.0.5563.65, OS Windows 11 Version 22H2

Watchers 1 > ★ Stop watching

Boards > + Add to board

G41-41

Created by Ekaterina Soldatova 3 months ago

Updated by Ekaterina Soldatova just now

Visible to Ekaterina Soldatova

★

Form "Billing Address", the field "Mobile Number". Not be able to entered 13 numbers in the field "Mobile Number"

1. Go to page <https://demo.guru99.com/telecom/index.html>

2. Click on the button "Add Customer" on the homepage

3. Input any 13 numbers in the field "Mobile Number" example 1234567890123

Actual result: Not be able to enter 13 numbers in the field "Mobile Number"

Expected result: User can enter 13 numbers in the field "Mobile Number", the source is requirements (point 6 of the part validation of the fields) <https://docs.google.com/spreadsheets/d/17pDHGwkAFIrDY8UIfVdkKrw2lv6KFSYgS0crytyt1FK/edit#gid=0>

Subtask of 1

+

SUBTASK OF 1 ISSUE (1 UNRESOLVED)

★

N

G41-7

Testing Documentation Ekaterina Soldatova

Attachments 1

+

Project	group4.1
Priority	Major
Type	Bug
State	Open
Assignee	Unassigned
Sprints	Unscheduled
Environment	Browser Google Chrome 111.0.5563.65, OS Windows 11 Version 22H2

Watchers 1

★ Stop watching

Boards

+ Add to board

G41-43

Created by Ekaterina Soldatova 3 months ago

Updated by Ekaterina Soldatova just now

Visible to Ekaterina Soldatova

★

The field "FirstName". The error message of the field "FirstName" contain mistakes If the field is left blank.

1. Go to page <https://demo.guru99.com/telecom/index.html>

2. Click on the button "Add Customer" on the homepage

3. Click on the field "FirstName"

4. Leave blank the field "FirstName"

5. See the error message under the field "FirstName"

Actual result: In this case the error message of the field "FirstName" is "Customer name must not be blank"

Expected result: In this case the error message of the field "FirstName" should has the message "First name must not be blank", the source is requirements (point 2 of the part validation of the fields) <https://docs.google.com/spreadsheets/d/17pDHGwkAFIrDY8UIfVdkKrw2lv6KFSYgS0crytyt1FK/edit#gid=0>

Subtask of 1

+

SUBTASK OF 1 ISSUE (1 UNRESOLVED)

★

N

G41-7

Testing Documentation Ekaterina Soldatova

Attachments 1

+

Project	group4.1
Priority	Minor
Type	Bug
State	Open
Assignee	Unassigned
Sprints	Unscheduled
Environment	Browser Google Chrome 111.0.5563.65, OS Windows 11 Version 22H2

Watchers 1

★ Stop watching

Boards

+ Add to board

G41-44

Created by Ekaterina Soldatova 3 months ago

Updated by Ekaterina Soldatova just now

Visible to Ekaterina Soldatova

★

The field "LastName". The error message of the field "FirstName" contain mistakes If the field is left blank.

1. Go to page <https://demo.guru99.com/telecom/index.html>

2. Click on the button "Add Customer" on the homepage

3. Click on the field "LastName"

4. Leave blank the field "LastName"

5. See the error message under the field "LastName"

Actual result: In this case the error message of the field "LasttName" is "Customer name must not be blank"

Expected result: In this case the error message of the field "LastName" should has the message "Last name must not be blank", the source is requirements (point 3 of the part validation of the fields) <https://docs.google.com/spreadsheets/d/17pDHGwkAFIrDY8UIfVdkKrw2lv6KFSYgS0crytyt1FK/edit#gid=0>

Subtask of 1

+

SUBTASK OF 1 ISSUE (1 UNRESOLVED)

★

N

G41-7

Testing Documentation Ekaterina Soldatova

Attachments 1

+

Project	group4.1
Priority	Minor
Type	Bug
State	Open
Assignee	Unassigned
Sprints	Unscheduled
Environment	Browser Google Chrome 111.0.5563.65, OS Windows 11 Version 22H2

Watchers 1

★ Stop watching

Boards

+ Add to board