

 Vehicle Type

₹ Revenue



Cancellation

★ Ratings

Date _____

7/1/2024

7/31/2024

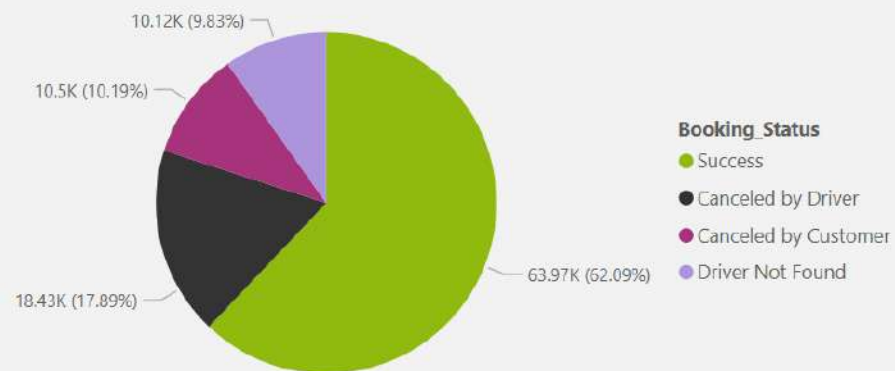
Total Bookings

103024

Total Booking Value

35M

Booking Status Breakdown



Ride Volume Over Time



← Go back

≡ Overall

<

>

- + 75%



Overall



Vehicle Type



Revenue



Cancellation



Ratings

7/1/2024



7/31/2024



Vehicle Type	Total Booking Value	Success Booking Value	Avg. Distance Travelled	Total Distance Travelled
Prime Sedan	8.30M	5.22M	25.01	235K
Prime SUV	7.93M	4.88M	24.88	224K
Prime Plus	8.05M	5.02M	25.03	227K
Mini	7.99M	4.89M	24.98	226K
Auto	8.09M	5.05M	10.04	92K
Bike	7.99M	4.97M	24.93	228K
E-Bike	8.18M	5.05M	25.15	231K


← Go back


≡ Vehicle Type





75%







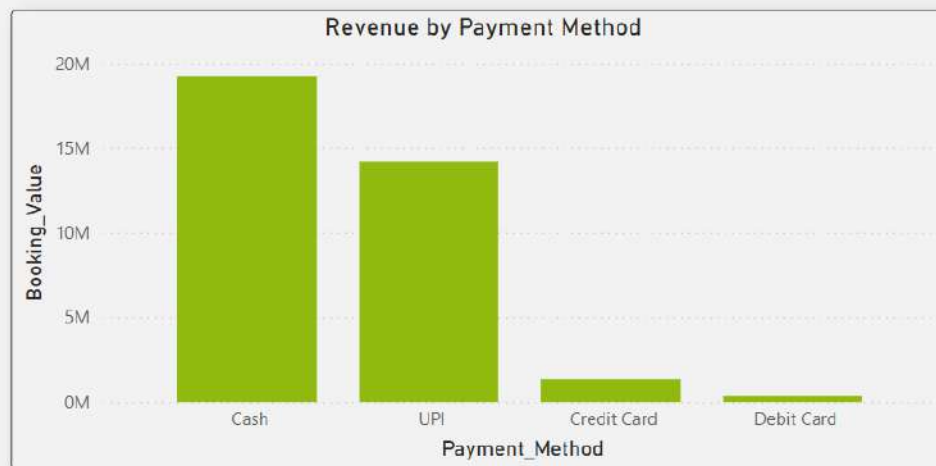
 Overall

 Vehicle Type

 Revenue

 Cancellation

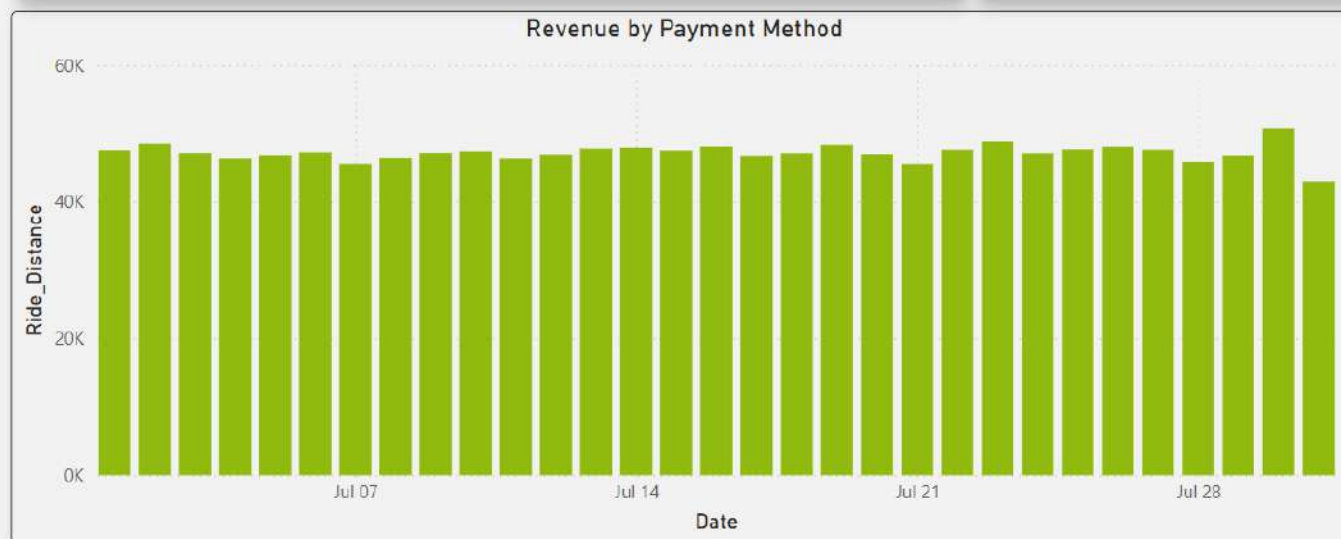
 Ratings



Date

Top 5 Customers

Customer_ID	Sum of Booking_Value
CID308763	6281
CID353074	6110
CID734557	6177
CID785112	8025
CID836942	6019
Total	32612



← Go back

≡ Revenue



75%



Overall

Vehicle Type

Revenue

Cancellation

Ratings

Date

7/1/2024

7/31/2024

Total Bookings

103024

Succeeded Bookings

63967

Canceled Bookings

28933

Cancellation Rate

28.08%



Cancelled Rides by Drivers

Cancelled Rides by Driver

Overall

Vehicle Type

Revenue

Cancellation

Ratings

Date

7/1/2024

7/31/2024

Driver Ratings

Prime Sedan	Prime SUV	Prime Plus	Mini	Auto	Bike	E-Bike
3.99	4.01	4.00	3.99	4.00	3.98	4.01

Customer Ratings

Prime Sedan	Prime SUV	Prime Plus	Mini	Auto	Bike	E-Bike
4.00	4.00	4.01	4.00	4.00	3.99	3.99