
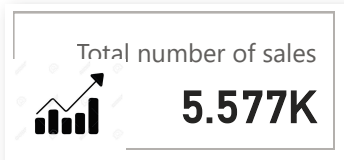
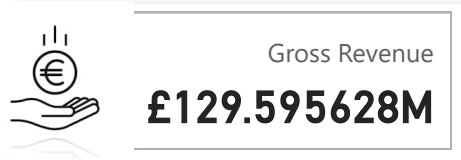
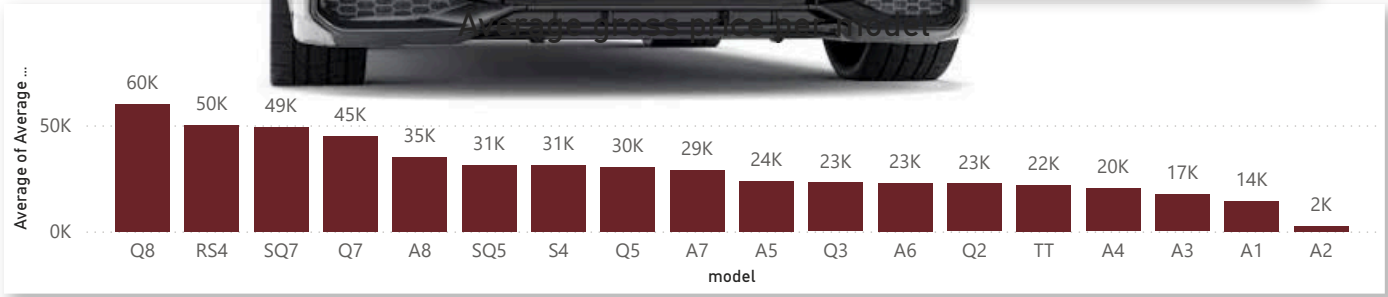
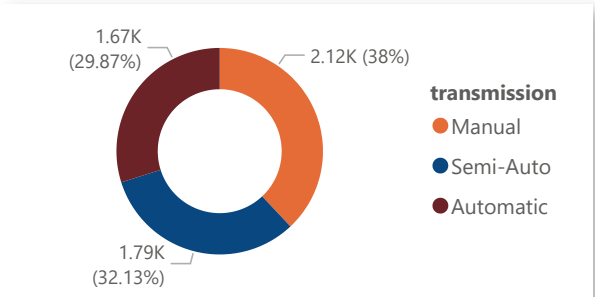


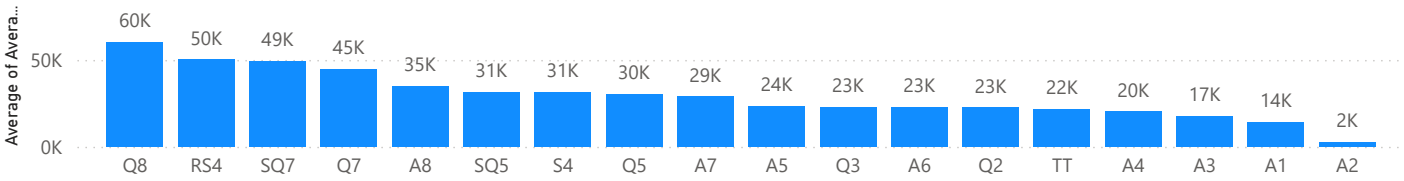
AUDI Sales Dashboard



year	Sum of price
01 January 2003	£8,970
01 January 2004	£1,699
01 January 2005	£7,485
01 January 2006	£12,485
01 January 2007	£25,365
01 January 2008	£70,115
01 January 2009	£69,785
01 January 2010	£136,726
01 January 2011	£288,911
Total	£129,595,628



Average of Average price 1 by model



AUDI Sales Dashboard



Gross Revenue
£845.369K



Total number of sales
28



Sum of tax
2.04K

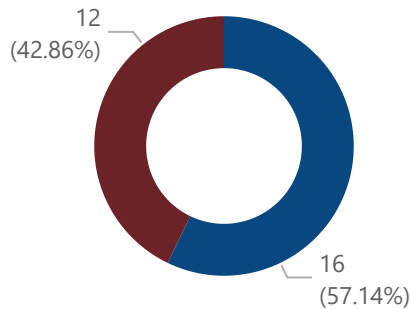
Diesel

Hybrid

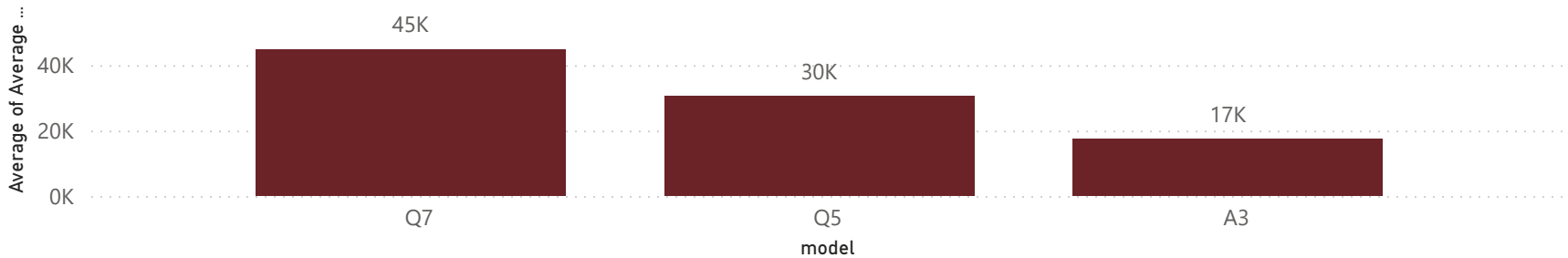
Petrol



year	Sum of price
01 January 2014	£30,490
01 January 2015	£95,301
01 January 2016	£62,894
01 January 2017	£32,998
01 January 2019	£274,366
01 January 2020	£349,320
Total	£845,369



Average gross price per model



AUDI Sales Dashboard



Gross Revenue
£113.820839M



Total number of sales
5.063K



Sum of tax
674.93K

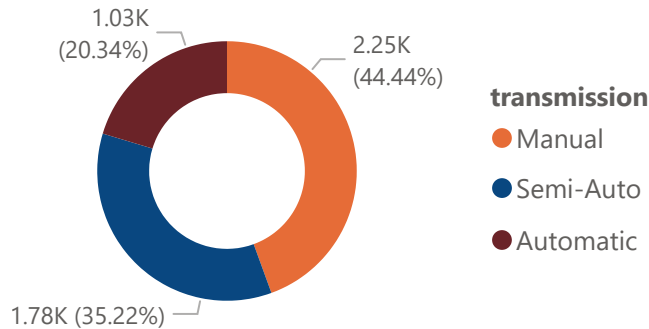
Diesel

Hybrid

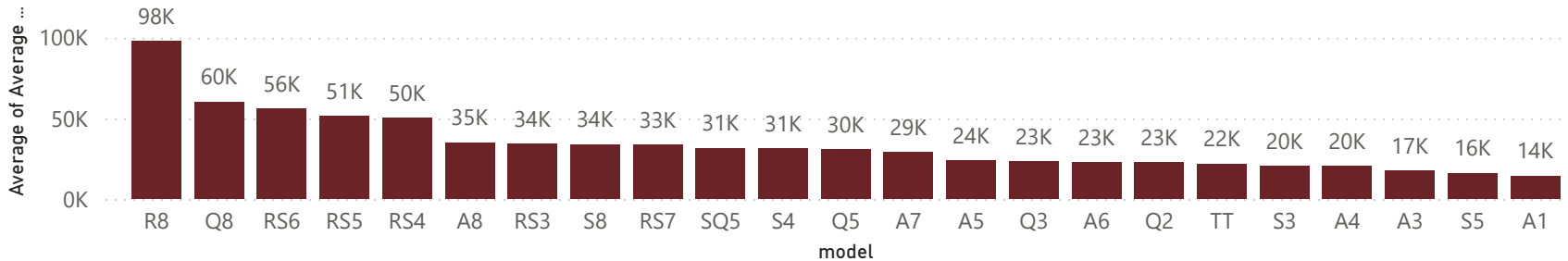
Petrol



year	Sum of price
01 January 1997	£4,650
01 January 1998	£4,999
01 January 2002	£4,866
01 January 2003	£11,480
01 January 2004	£23,569
01 January 2005	£16,950
01 January 2006	£46,007
01 January 2007	£91,839
01 January 2008	£61,795
Total	£113,820,839



Average gross price per model



AUDI Sales Dashboard



Gross Revenue

£244.261836M



Total number of sales

10.668K

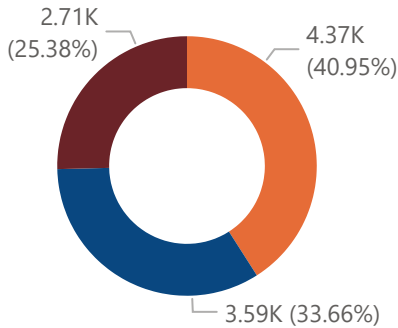


Sum of tax

1.34M



year	Sum of price
01 January 1997	£4,650
01 January 1998	£4,999
01 January 2002	£4,866
01 January 2003	£20,450
01 January 2004	£25,268
01 January 2005	£24,435
01 January 2006	£58,492
01 January 2007	£117,204
01 January 2008	£131,910
Total	£244,261,836



Average gross price per model

