

Storage



Azure Blob
Storage



Azure Storage

ETL Orchestration



Mage Workflow



Python ,
Jupyter Notebook

Data Warehouse and Analytics



Google
BigQuery

Google BigQuery

Dashboard



Google Looker
Studio

Filters

Vendor

Payment Type

Rate Code



Trip Distance

0

134.4



Summary

Total Revenue

1.6M

Total Trips

100.0K

Avg Trip Distance (km)

3.0

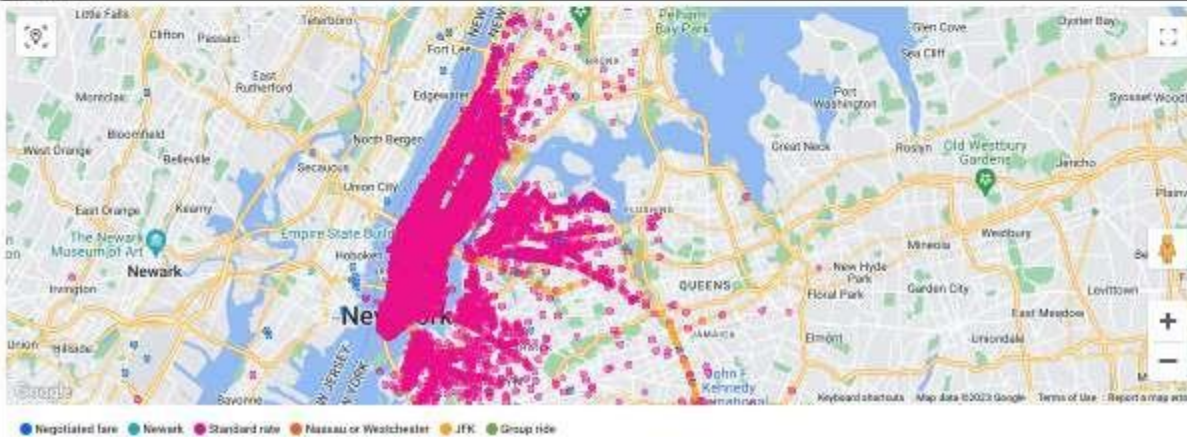
Avg Fare Amount

13.3

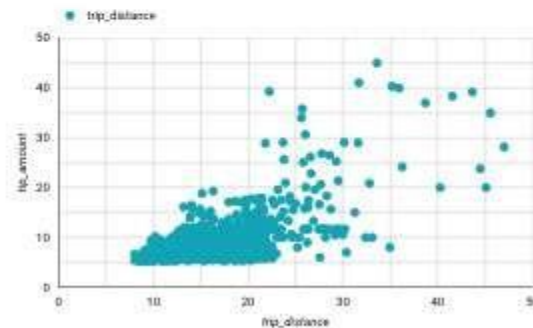
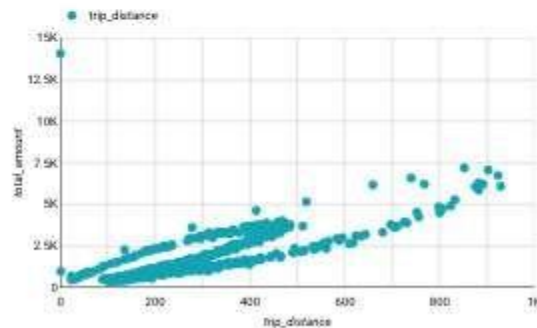
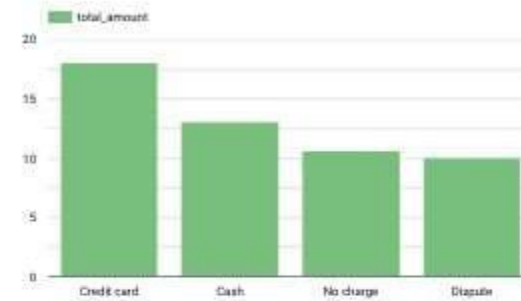
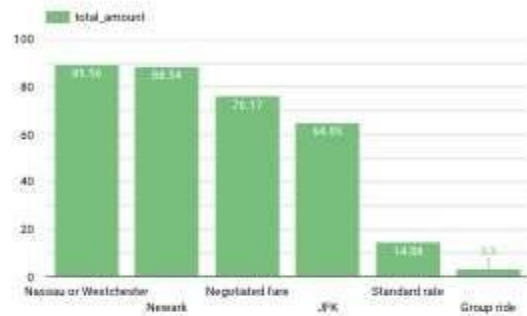
Avg Trip Amount

1.9

Pickups



Charts



Summary

rate_code_name	trip_distance	+	total_amount	fare_amount	tolls_amount	tip_amount	passenger_cou...	improvement_surcharge
Nassau or Westche...	30.2		89.56	89.79	1.76	6.82	1.96	0.3