

HR Analytics Dashboard

Associates Degree

Bachelor's Degree

Doctoral Degree

High School

Master's Degree

Overall Employees

572

Attrition

99

Attrition Rate

17.31%

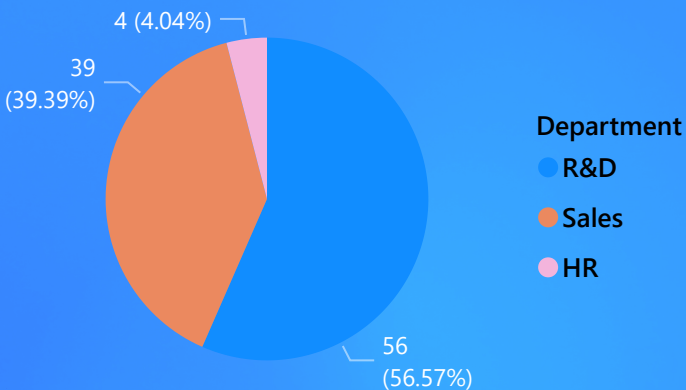
Active Employees

473

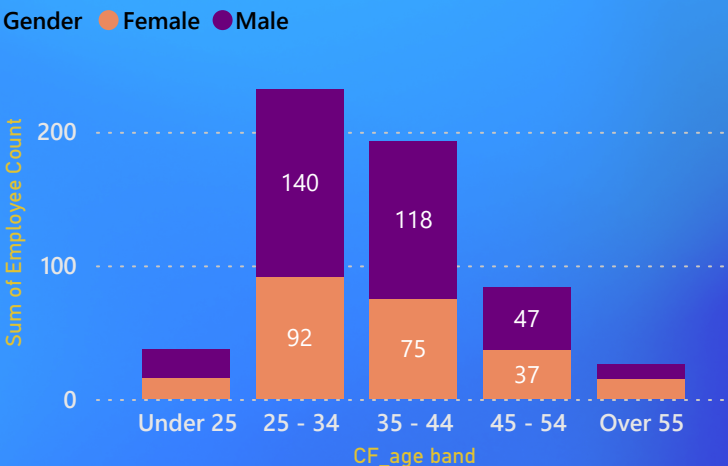
Average Age

36

Department wise Attrition



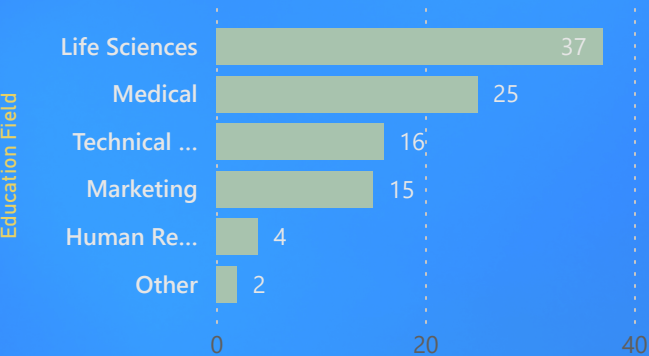
Number of Employee by Age Group



Job Satisfaction Rating

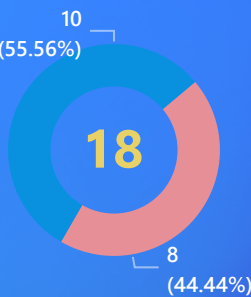
Job Role	1	2	3	4	Total
Sales Representative	3	9	9	11	32
Sales Executive	30	21	35	34	120
Research Scientist	21	29	38	34	122
Research Director	8	4	10	8	30
Manufacturing Director	8	17	17	12	54
Manager	8	11	9	12	40
Laboratory Technician	24	23	27	30	104
Human Resources	5	7	4	6	22
Healthcare Representative	11	7	12	18	48

Education Field wise Attrition

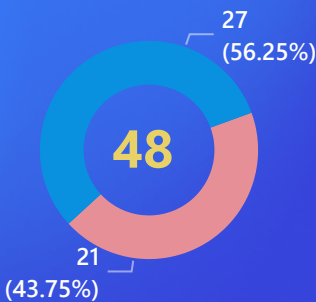


Attrition Rate by Gender for Different Age Groups

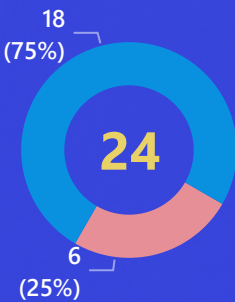
Under 25



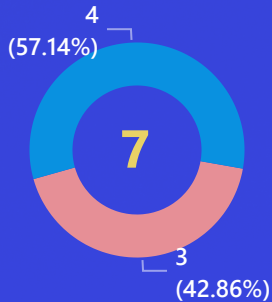
25 - 34



35 - 44



45 - 54



Above 55

