

HR Analytics: Absenteeism



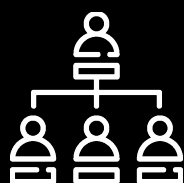
6.92

Average of Absenteeism_time_in_hours

At 765, 3 had the highest Sum of Absenteeism_time_in_hours and was Infinity higher than 0, which had the lowest Sum of Absenteeism_time_in_hours at 0.

3 accounted for 14.93% of Sum of Absenteeism_time_in_hours.

Across all 5 Day_of_the_week, Sum of Absenteeism_time_in_hours ranged from 553 to 1489.



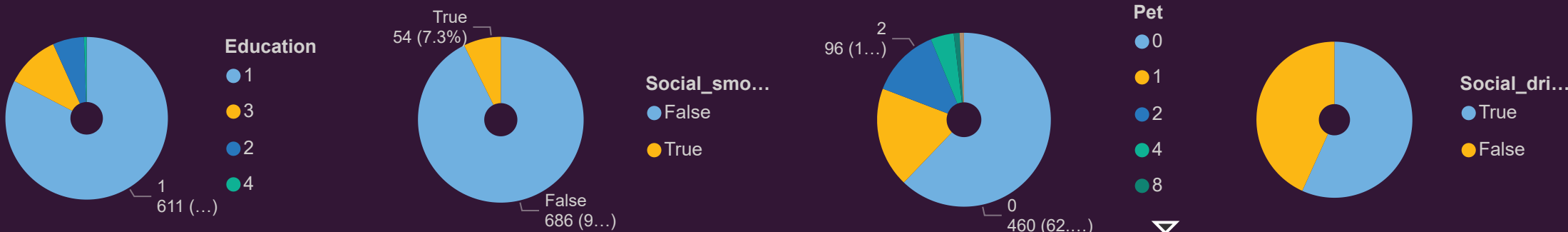
Employees And Categories

740

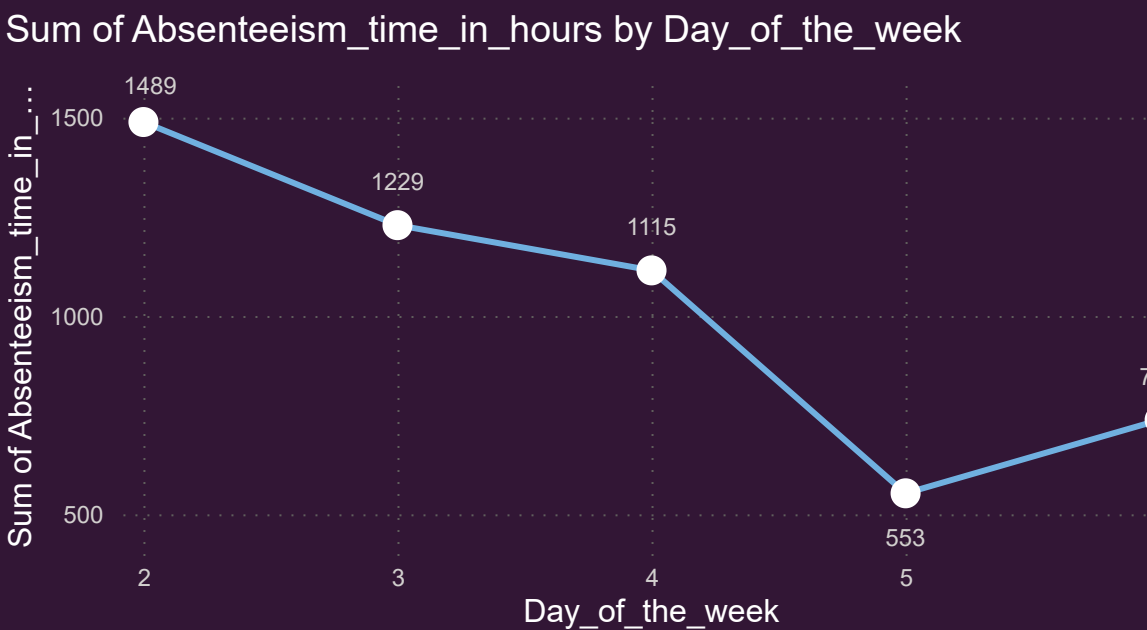
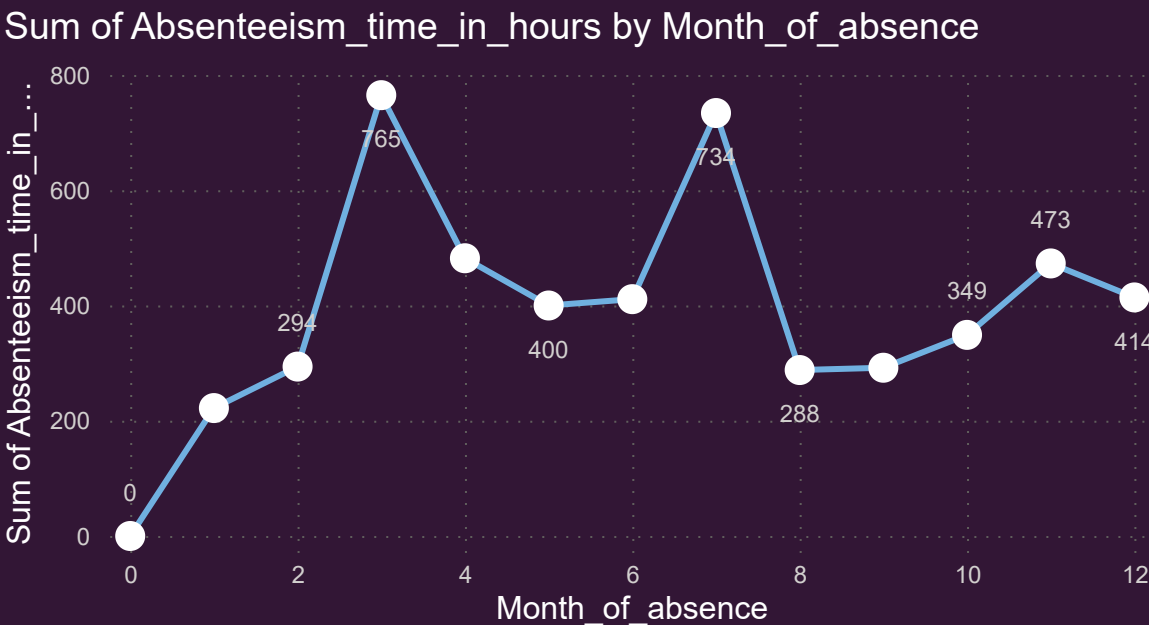
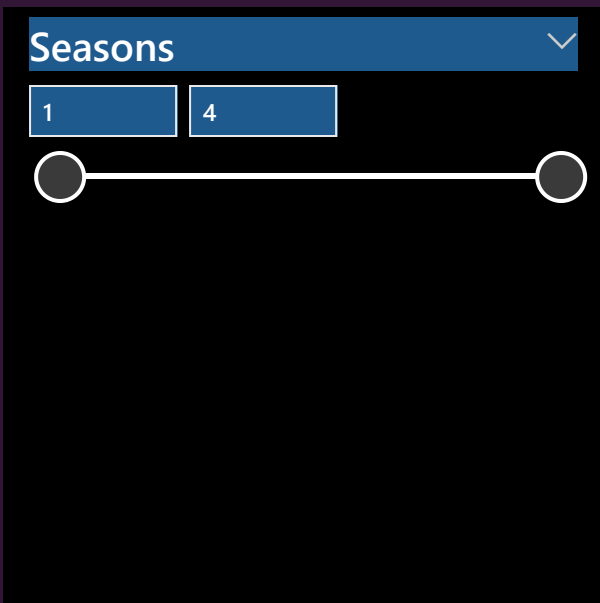
Count of ID

5124

Sum of Absenteeism_time_in_hours



Time and Trends



Reasons and Comparisons

Reason	Count of Reason
medical consultation	149
dental consultation	112
physiotherapy	69
Diseases of the musculoskeletal system and connective tissue	55
Unkown	43
Injury, poisoning and certain other consequences of external causes	40
patient follow-up	38
unjustified absence	33
laboratory examination	31
Diseases of the digestive system	26
Diseases of the respiratory system	25
Symptoms, signs and abnormal clinical and laboratory findings, not elsewhere classified	21
Diseases of the genitourinary system	19
Certain infectious and parasitic diseases	16
Diseases of the eye and adnexa	15
Total	740

