

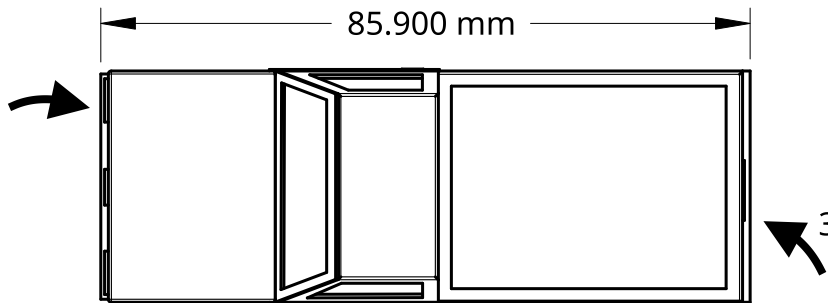
2

1

Top View

Scale: 1.02:1

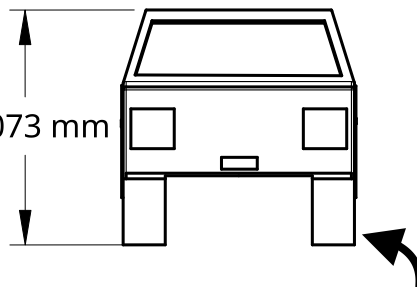
Explanation: front fillet added and front and back hubcaps added altogether lengthens the truck



Front View

Scale: 1.005:1

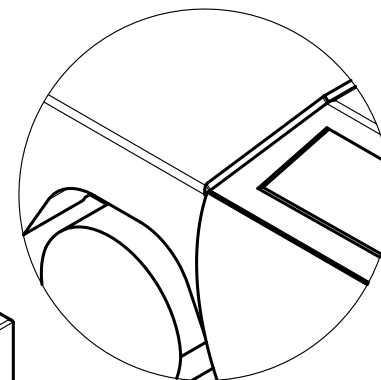
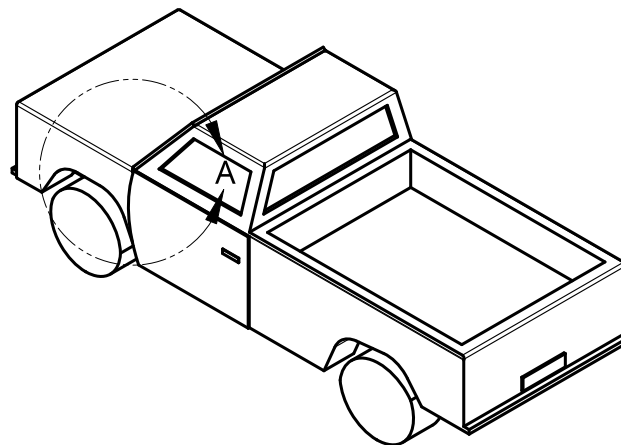
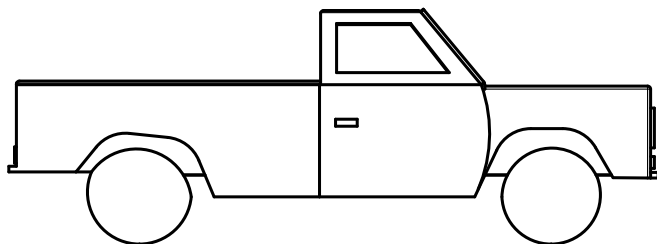
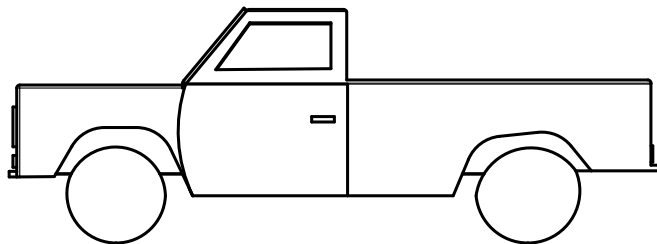
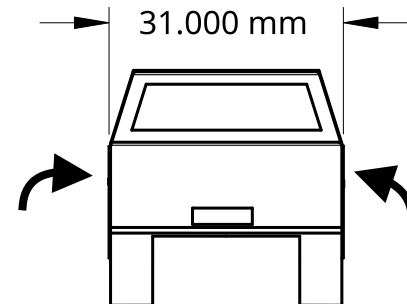
Explanation: tires adjusted -- larger increased the height




Back View

Scale: 1.01:1

Explanation: car door extrusions added increased the width



DETAIL A
SCALE 2:1



| | | | | | |
|--|--|----------|--------------|-----------------|---------|
| UNLESS OTHERWISE SPECIFIED, DIMENSIONS ARE IN INCHES .XX = ±.0- .XXX = ±.00- .XXXX = ±.000- ANGULAR = ± ° FRACTIONAL = ± | | NAME | DATE | | |
| SURFACE FINISH ✓ | | DRAWN | ELLIE HOLDEN | 02/26/2024 | |
| DO NOT SCALE DRAWING | | CHECKED | | | TITLE |
| BREAK ALL SHARP EDGES AND REMOVE BURRS | | APPROVED | | | |
| THIRD ANGLE PROJECTION | | MATERIAL | FINISH | SIZE A | DWG NO. |
| | | | | SCALE 1:1 | WEIGHT |
| | | | | SHEET 1 of 1 | REV. |

2

1