


Bolt

Ride Activity Dashboard

Start the Journey →



2022

2023

2024

2025

Card

Cash



Elmaddi



Total Orders



794



Completed Rides



589



Total Cancellations



205



Cancellation Rate



26%



Lifetime Spend (€)



2,037



Avg. Fare per Ride (€)



3.46



Highest Fare (€)



14.60



Avg. Ride Time (min.)



15.72



Longest Ride (min.)



57



Shortest Ride (min.)



2



Weekday Activity



64%



Weekend Activity




36%

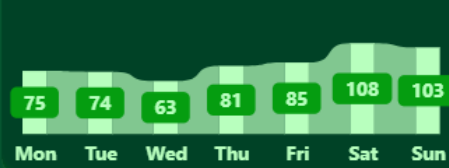




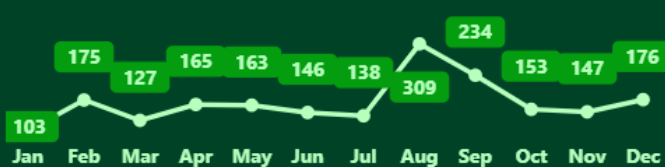
Monthly Ride Volume Trend




Weekday Ride Volume Trend



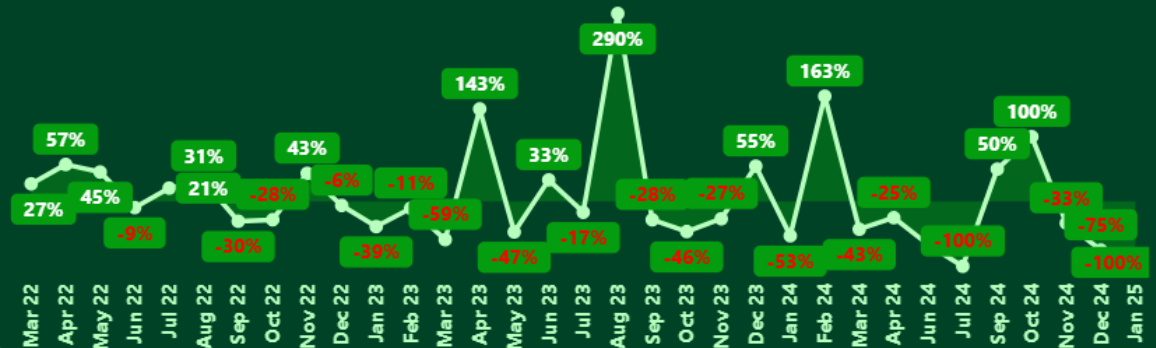
Monthly Spend Volume Trend (€)



Weekday Spend Volume Trend (€)



Ride Trend: Month-over-Month Comparison



Hourly Ride Patterns Across the Week

Hour	Mon	Tue	Wed	Thu	Fri	Sat	Sun
00:00	0	0	0	0	0	0	0
01:00	0	0	0	0	1	0	0
02:00	0	0	0	0	0	1	0
03:00	0	3	0	10	0	36	45
04:00	6	2	2	1	3	2	3
05:00	3	0	3	2	3	3	0
06:00	3	2	1	4	5	2	1
07:00	5	7	8	3	4	1	1
08:00	3	8	9	8	7	8	2
09:00	5	3	2	8	8	8	2
10:00	3	2	4	8	12	6	3
11:00	6	13	9	6	11	6	3
12:00	8	6	4	10	9	5	2
13:00	7	6	5	5	7	3	3
14:00	5	2	3	2	1	4	7
15:00	4	4	1	1	2	1	5
16:00	3	3	2	2	3	3	7
17:00	8	5	5	2	3	2	4
18:00	2	1	2	3	0	5	2
19:00	2	4	1	0	4	4	3
20:00	2	2	2	5	2	5	6
21:00	0	1	0	1	0	3	2
22:00	0	0	0	0	0	0	2
23:00	0	0	0	0	0	0	0

2022

2023

2024

2025

Card

Cash



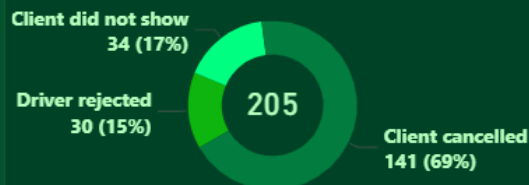
Elmaddin Ha




Monthly Cancellations



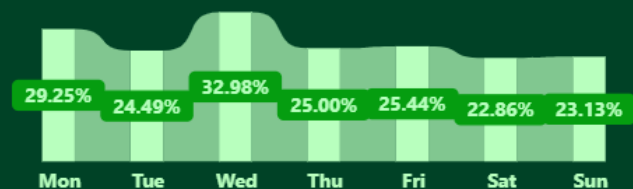
Fail Reason



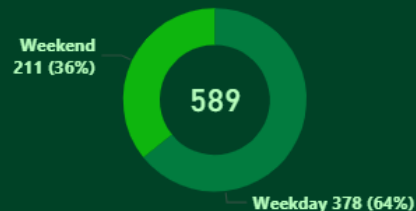
Top 5 Ride Hours




Weekday Cancellation Rate



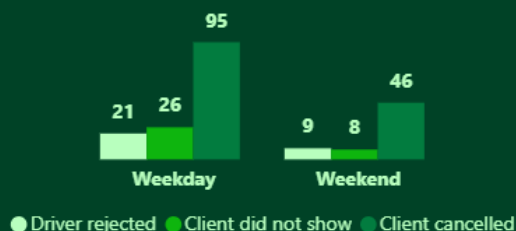
Day Type - Ride Share



Top 5 Ride Costs (h)



Fail Reason by Day Type



Payment Method Share



Top 5 Longest Rides (minute)

