

UPS Electronic Return Label: View/Print Label

1. Ensure that there are no other tracking labels attached to your shipment.
2. Fold the printed label at the dotted line. Place the label in a UPS Shipping Pouch. If you do not have a pouch, affix the folded label using clear plastic shipping tape over the entire label. Take care not to cover any seams or closures.

3. GETTING YOUR SHIPMENT TO UPS

- o Daily Pick up customers may add return package(s) to their outbound shipments by having them ready for the driver as usual.

o Take this parcel to any location of The UPS Store®, UPS Access Point™, UPS Drop Box, UPS Customer Center, UPS Alliance partners (Office Depot® or Staples®) or an Authorized Shipping Outlet near you. Return items sent via UPS Returns® services (including via UPS Ground) are accepted at all UPS Drop Box locations. To find the closest drop box location, visit [UPS Global Locator](#)

UPS Access Point™
ADVANCE AUTO PARTS STORE
5324
2060 NEW CASTLE AVE
NEW CASTLE DE 19720-2777

UPS Access Point™
CVS STORE # 6869
8 LANDERS LN
NEW CASTLE DE 19720-2023

UPS Access Point™
ADVANCE AUTO PARTS STORE
7633
4200 N MARKET ST
WILMINGTON DE 19802-2224

FOLD HERE


1 OF 1

1 LBS


RS

WILMINGTON DE 19801

SHIP TO:
BOSE REPLACEMENTS
5088797330
BOSE
3550 E 40TH ST,
YUMA AZ 85365




AZ 853 0-01




UPS GROUND

TRACKING #: 1Z 401 9RY 90 9541 2260



BILLING: P/P
DESC: QC EARBUDS REPLACEMENT
RETURN SERVICE

Reference #1: WS00787372
Reference #2: WS00787372

TM

XOL 21.06.14 NV45 29.0A 07/2021*

WS00787372