

BANK LOAN REPORT | SUMMARY



SUMMARY

OVERVIEW

DETAILS

Purpose

All

Grade

All

Verification Status

All

Total Loan Applications

17.2K

MTD

1.7K

MoM

-4.1%

Total Funded Amount

\$219.3M

MTD

\$23.9M

MoM

0.1%

Total Amount Received

\$238.5M

MTD

\$25.7M

MoM

3.4%

Avg Interest Rate

11.8%

MTD

12.1%

MoM

4.2%

Avg DTI

13.2%

MTD

13.3%

MoM

1.3%

GOOD LOAN ISSUED

Good Loan Applications

33.2K

Good Loan Funded Amount

\$370.2M

Good Loan Amount Received

\$435.7M



BAD LOAN ISSUED

Bad Loan Application

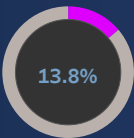
5.33K

Bad Loan Total Funded Amount

\$65.5M

Bad Loan Amount Received

\$37.3M



LOAN STATUS

Loan Status	Total Loan Applications	Total Amount Received	Total Funded Amount	MTD Total Funded Amount	MTD Total Amount Received	Avg Int Rate	Avg DTI
Charged Off	5,332	\$37.3M	\$65.5M	\$8.7M	\$5.3M	13.88%	14.00%
Current	1,097	\$24.2M	\$18.8M	\$3.9M	\$4.9M	15.10%	14.72%
Fully Paid	32,141	\$411.6M	\$351.3M	\$41.3M	\$47.8M	11.64%	13.17%
Grand Total	38,570	\$473.0M	\$435.7M	\$54.0M	\$58.1M	12.05%	13.33%

BANK LOAN REPORT | SUMMARY



SUMMARY

OVERVIEW

DETAILS

Select Measure
Total Funded Amount

Purpose
All

Grade
All

Verification Status
All

Total Loan Applications

17.2K

MTD

1.7K

MoM

-4.1%

Total Funded Amount

\$219.3M

MTD

\$23.9M

MoM

0.1%

Total Amount Received

\$238.5M

MTD

\$25.7M

MoM

3.4%

Avg Interest Rate

11.8%

MTD

12.1%

MoM

4.2%

Avg DTI

13.2%

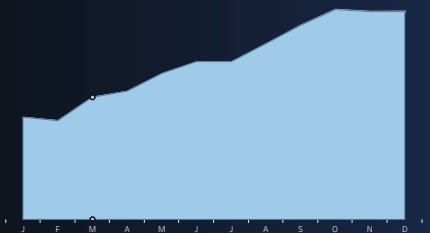
MTD

13.3%

MoM

1.3%

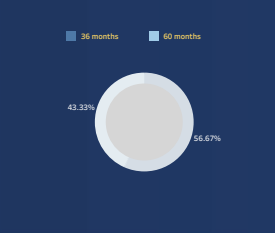
Total Funded Amount by Month



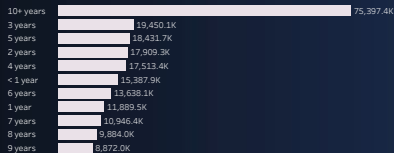
Total Funded Amount by State



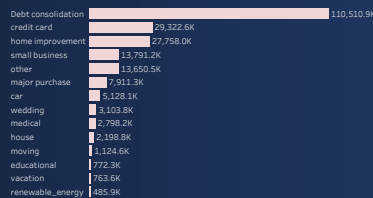
Total Funded Amount By Term




Total Funded Amount By Employee Lenght



Total Funded Amount By Purpose



Total Funded Amount By Home Ownership



BANK LOAN REPORT | DETAILS



Total Loan Applications

17.2K

MTD

1.7K

MoM

-4.1%

Total Funded Amount

\$219.3M

MTD

\$23.9M

MoM

0.1%

Total Amount Received

\$238.5M

MTD

\$25.7M

MoM

3.4%

Avg Interest Rate

11.8%

MTD

12.1%

MoM

4.2%

Avg DTI

13.2%

MTD

13.3%

MoM

1.3%

SUMMARY

OVERVIEW

DETAILS

Select Measure
Total Funded Amount

Purpose

Grade

Verification Status

Id	Purpose	Home Ownership	Grade	Sub Grade	Installment	Int Rate	Day, Month, Year of Issue D.	Loan Amount	Total Payment
54734	Debt consolidation	RENT	B	B4	829.1	0.1189	9 August 2021	25,000	29,330
57352	credit card	RENT	B	B5	238.22	0.1071	8 May 2021	7,000	8,212
57245	Debt consolidation	OWN	C	C2	40.5	0.1311	10 March 2021	1,200	1,458
57416	Debt consolidation	RENT	C	C3	366.86	0.1357	9 November 20..	10,800	13,208
58915	Debt consolidation	RENT	B	B3	162.34	0.1008	8 April 2021	7,500	8,844
59006	credit card	MORTGAGE	C	C5	102.92	0.1426	9 September 20..	3,000	3,705
61390	credit card	MORTGAGE	A	A5	125.13	0.0788	10 February 20..	4,000	4,452
61413	Debt consolidation	RENT	D	D2	194.02	0.1586	10 February 20..	5,000	6,475
62102	Debt consolidation	RENT	B	B1	103.08	0.0988	10 April 2021	3,200	3,414
65426	car	MORTGAGE	B	B1	131.22	0.1114	9 August 2021	4,000	2,755
65640	home improvement	MORTGAGE	C	C2	87.19	0.1134	8 May 2021	5,000	3,154
66431	Debt consolidation	RENT	B	B5	84.12	0.1221	9 February 2021	2,525	3,028
66749	Debt consolidation	MORTGAGE	C	C4	360.43	0.1347	8 December 20..	10,625	12,975
66943	Debt consolidation	RENT	B	B4	61.57	0.1149	10 August 2021	2,800	3,144
66964	Debt consolidation	MORTGAGE	D	D3	251.58	0.1324	8 June 2021	7,500	9,129
67927	Debt consolidation	MORTGAGE	A	A1	218.11	0.0819	9 October 2021	10,000	12,285
68163	small business	MORTGAGE	A	A3	92.82	0.0714	10 February 20..	3,000	3,342
68381	Debt consolidation	RENT	A	A5	208.54	0.0863	8 March 2021	6,625	7,542
68817	major purchase	MORTGAGE	C	C1	327.53	0.1103	8 March 2021	10,000	11,709
68926	moving	RENT	D	D2	77.69	0.1317	8 August 2021	2,300	2,797
69001	credit card	MORTGAGE	A	A5	476.58	0.0894	9 September 20..	15,000	17,136
69124	Debt consolidation	MORTGAGE	B	B4	184.12	0.1035	8 March 2021	18,000	21,068
69169	major purchase	RENT	E	E4	173.65	0.1513	8 April 2021	5,000	6,251
69251	other	MORTGAGE	A	A3	189.02	0.08	8 May 2021	6,000	6,784
69550	Debt consolidation	RENT	D	D3	268.4	0.1533	10 May 2021	11,200	15,924
69828	other	OWN	A	A5	474.42	0.0863	8 March 2021	15,000	17,208
69924	credit card	RENT	D	D4	339.6	0.1355	8 March 2021	10,000	12,225
69990	credit card	RENT	A	A5	484.85	0.0788	10 February 20..	15,500	17,438
70348	Debt consolidation	RENT	C	C5	320.19	0.1229	8 March 2021	9,000	11,341
70997	other	MORTGAGE	B	B2	219.03	0.0921	7 July 2021	5,000	5,721
84918	other	MORTGAGE	A	A2	155.38	0.0743	7 September 20..	5,000	5,200
87023	Debt consolidation	OWN	E	E2	255.43	0.1375	7 June 2021	7,500	9,195
88854	house	RENT	A	A2	155.38	0.0743	7 August 2021	5,000	5,174
90376	other	MORTGAGE	A	A2	155.38	0.0743	7 July 2021	5,000	5,174
90395	Debt consolidation	MORTGAGE	A	A4	156.84	0.0807	7 July 2021	5,000	5,272
90685	credit card	RENT	C	C1	275.38	0.1026	7 July 2021	9,500	9,913
90666	home improvement	MORTGAGE	A	A2	155.38	0.0743	7 July 2021	5,000	5,174