


# Отчет об использовании велосипедов в районе залива Сан-Франциско.

Power BI  
Мини проект  
Махаметов Эльмурат

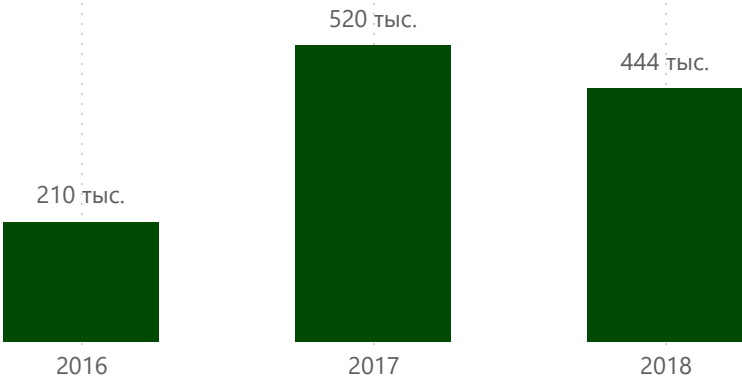
MoM Growth



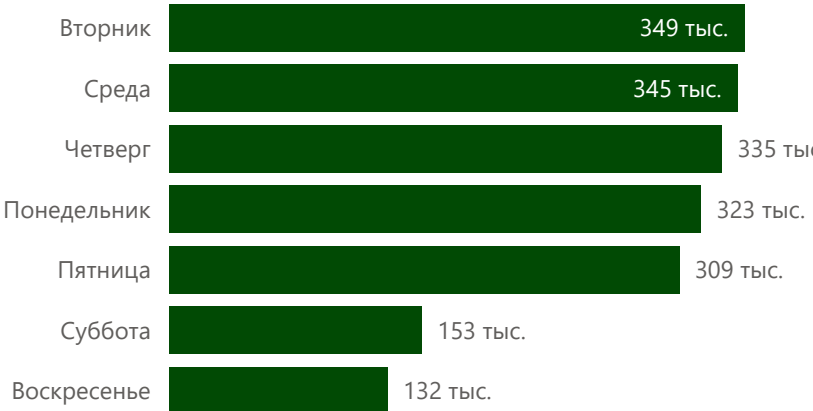
QoQ Growth



YoY Growth



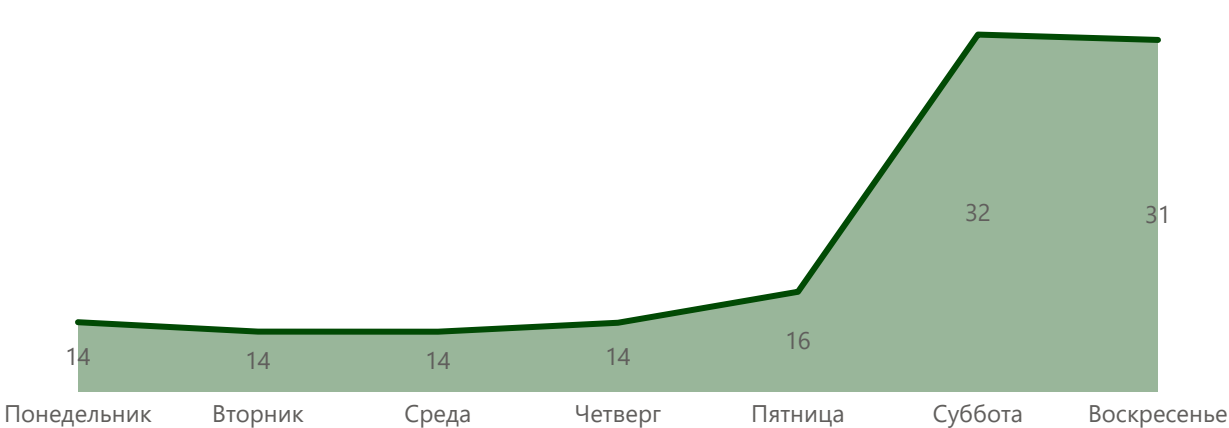
Total Trips by Weekday



Average Daily Trips

1,35

Average Trip Duration by Weekday (minute)



# Trip Volume by Hour and Weekday

Часы	Понедельник	Вторник	Среда	Четверг	Пятница	Суббота	Воскресенье	Всего
0	708	788	859	905	1054	1789	1665	7768
1	329	327	412	410	501	1087	1028	4094
2	223	198	222	257	263	595	674	2432
3	181	160	169	171	173	253	315	1422
4	460	498	471	452	428	190	173	2672
5	1537	1870	1890	1669	1548	362	367	9243
6	6852	8173	7606	7206	6148	844	656	37485
7	22305	25295	24563	23182	19482	2089	1649	118565
8	45442	50228	49480	46861	40703	4889	3362	240965
9	32884	34870	35439	33606	31208	7385	6561	181953
10	13408	13844	14306	14006	14043	10295	9168	89070
11	10953	11682	11956	12542	12960	12562	11083	83738
12	12748	14108	13988	14488	14726	13895	12188	96141
13	11946	12404	12889	13311	14291	14455	12868	92164
14	10430	10471	10835	11324	13125	14078	12556	82819
15	13425	14040	14550	14365	16646	13524	12544	99094
16	27048	28890	28066	27268	28115	13101	11797	164285
17	44816	46836	45536	43504	38076	11126	9906	239800
18	31285	34260	32866	30952	24628	9322	7823	171136
19	16050	17574	16545	16287	12196	6849	5669	91170
20	8961	9885	9763	9453	6870	4831	3975	53738
21	5810	6634	6531	6576	5102	3794	3061	37508
22	3267	4062	4010	4299	4203	3257	2007	25105
23	1605	2092	2123	2394	2983	2574	1279	15050
Всего	322673	349189	345075	335488	309472	153146	132374	1947417

# Top 10 Routes

Top Routes	Total Trips
Harry Bridges Plaza (Ferry Building) - Embarcadero at Sansome	9150
San Francisco Caltrain 2 (330 Townsend) - Townsend at 7th	8508
2nd at Townsend - Harry Bridges Plaza (Ferry Building)	7620
Harry Bridges Plaza (Ferry Building) - 2nd at Townsend	6888
Embarcadero at Sansome - Steuart at Market	6874
Townsend at 7th - San Francisco Caltrain 2 (330 Townsend)	6836
Embarcadero at Folsom - San Francisco Caltrain (Townsend at 4th)	6351
San Francisco Caltrain (Townsend at 4th) - Harry Bridges Plaza (Ferry Building)	6215
Steuart at Market - 2nd at Townsend	6039
Steuart at Market - San Francisco Caltrain (Townsend at 4th)	5959

# Least Popular Stations

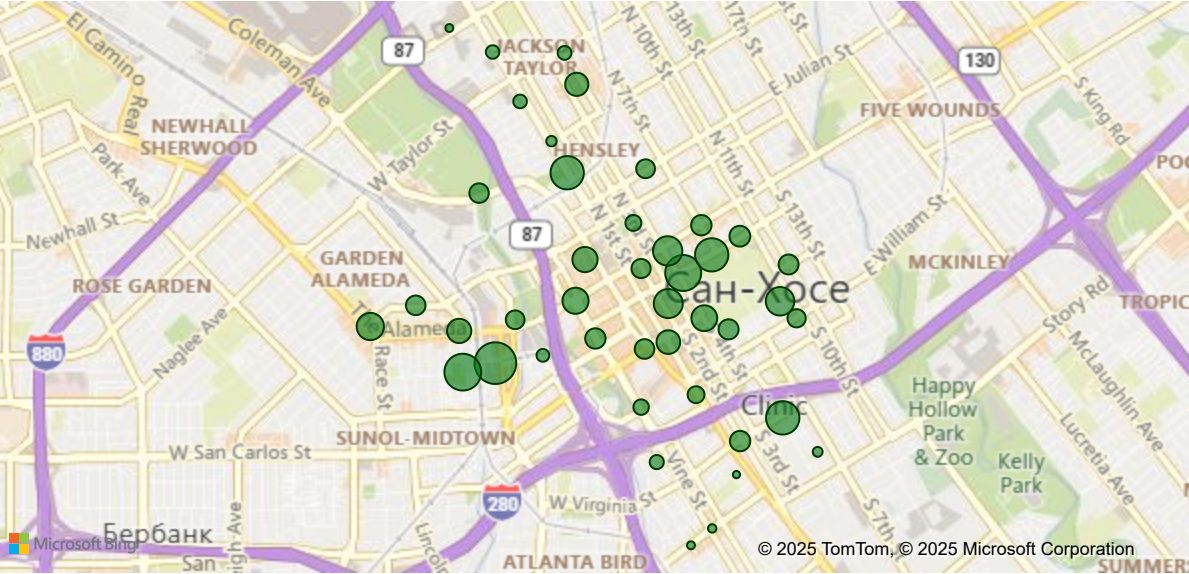
name station	Total Trips
Oak St at 1st St	27
San Pedro St at Hedding St	39
Palm St at Willow St	41
22nd St at Dolores St	47
San Pablo Park	47
Willow St at Vine St	52
Berry St at King St	69
23rd Ave at Foothill Blvd	72
Bond St at High St	74
27th St at MLK Jr Way	78
Foothill Blvd at Harrington Ave	90
Bestor Art Park	91
Market St at 45th St	93
21st St at 5th Ave	95
26th Ave at International Blvd	95
Hubbell St at 16th St	97
Alcatraz Ave at Shattuck Ave	103

# Monthly Trip Volume in San Jose

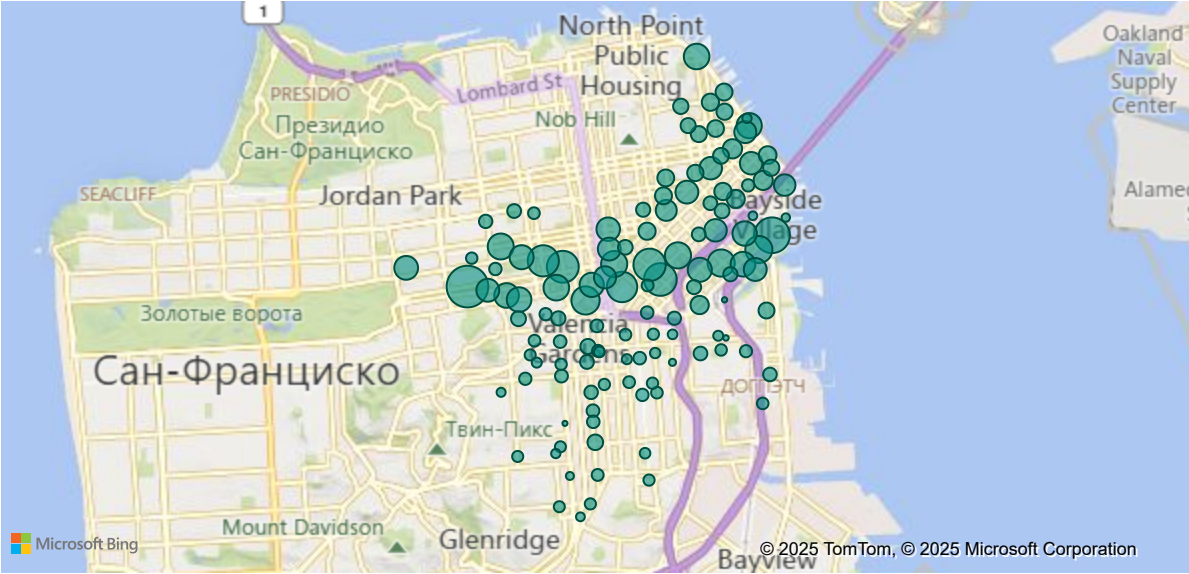


# Trip Volume by Region

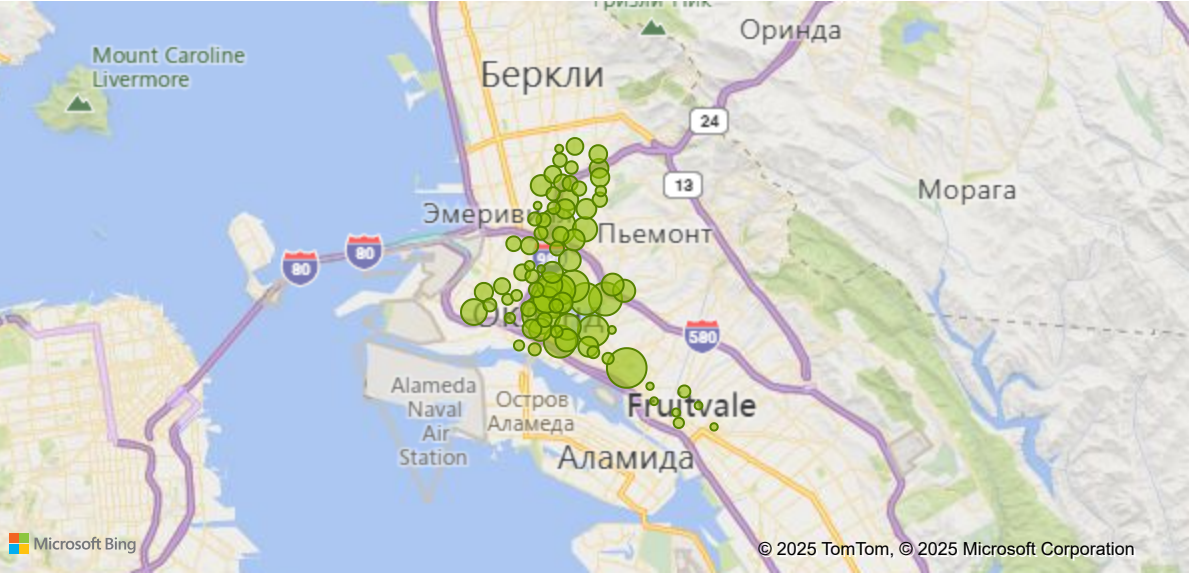
Region ● San Jose



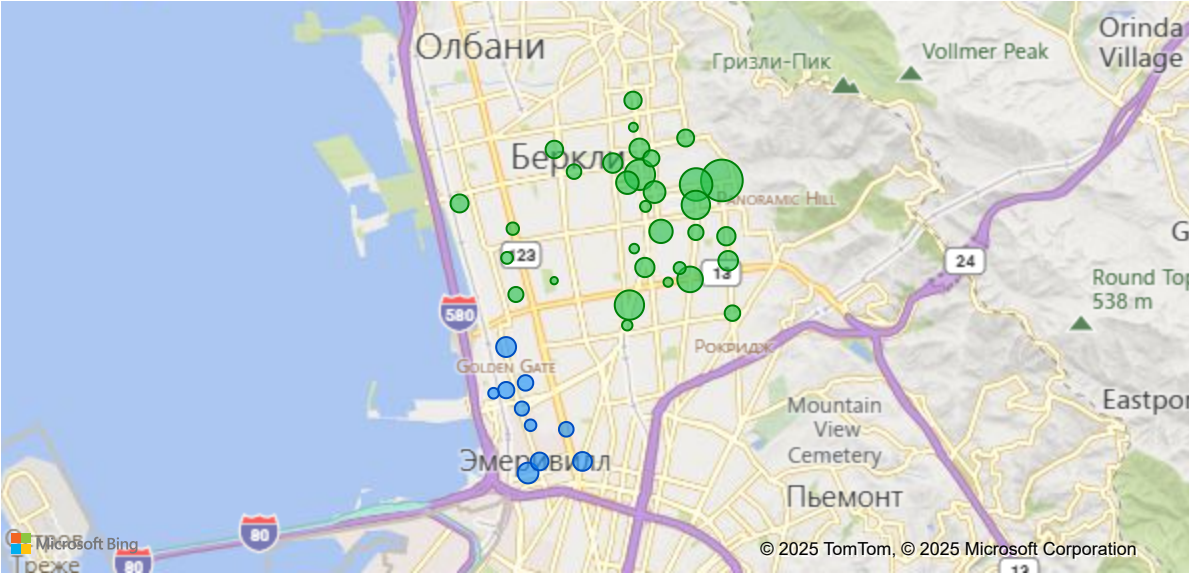
Region ● San Francisco



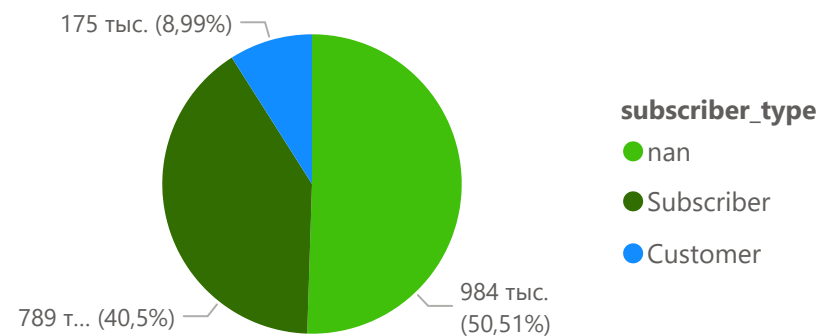
Region ● Oakland



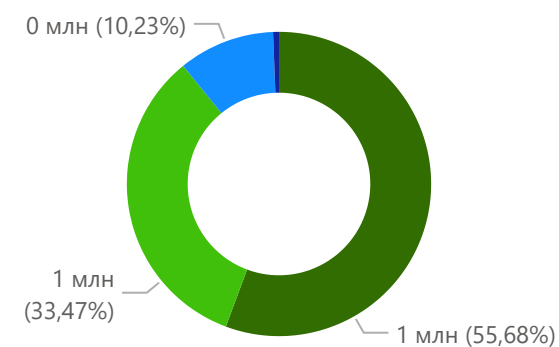
Region ● Berkeley ● Emeryville



### Types of users



### Number of users by gender



### Number of users by age

