



COLUMN SWITCH OR VCB
 WALL SWITCH OR VCB

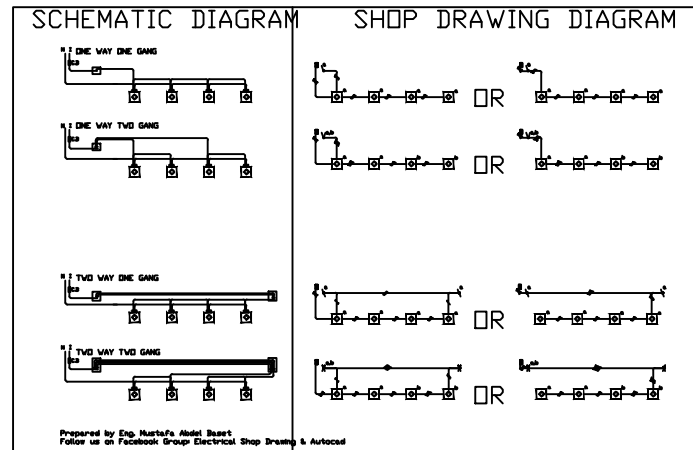
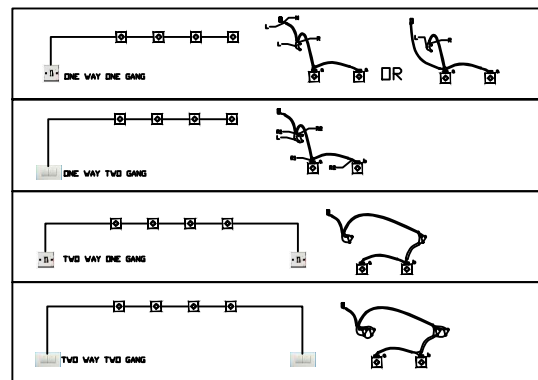
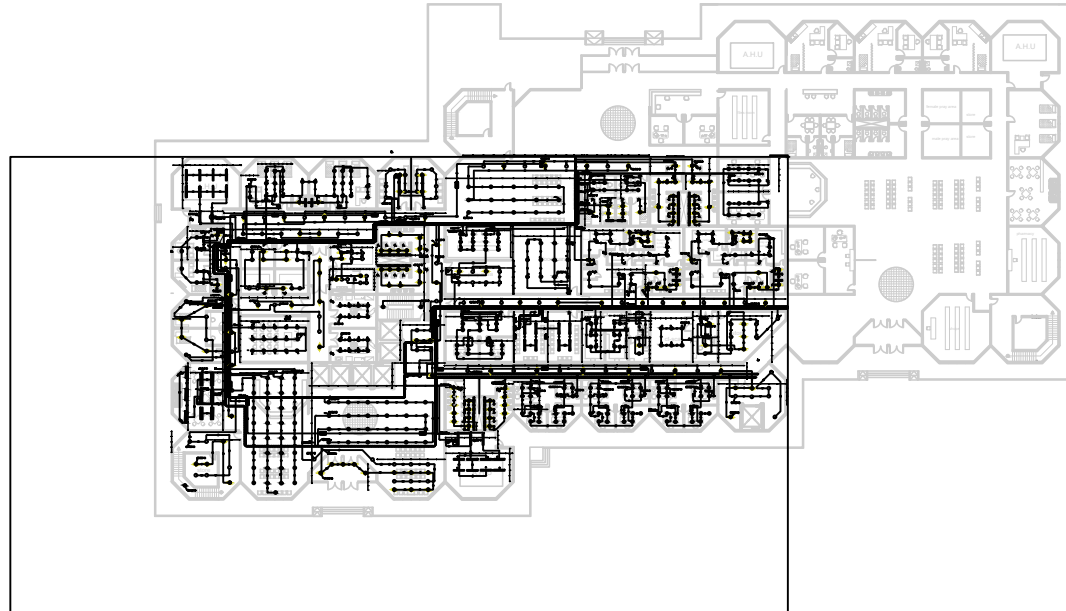
○	<table> <tr> <td>1</td><td>Live = line from C.B</td></tr> <tr> <td>2</td><td>Neutral = line from C.B</td></tr> <tr> <td>3</td><td>Earth</td></tr> <tr> <td>4</td><td>Return = line between switches OR line from switch to lighting fixture</td></tr> </table>	1	Live = line from C.B	2	Neutral = line from C.B	3	Earth	4	Return = line between switches OR line from switch to lighting fixture
1	Live = line from C.B								
2	Neutral = line from C.B								
3	Earth								
4	Return = line between switches OR line from switch to lighting fixture								

www.4mat.com.eg



المجمع الطبي للأطفال
المطلة الاسكندرية لجامعة القاهرة

designed by	Moustafa Gamal	PROJECT NO.	CA171200
checked by	Ahmed Gamal		
approved by	Ahmed Gamal		
designed by	Ehsan Gamal	SCALE	
checked by	Mohamed Gamal	DATE	10/10/2020
approved by	Mohamed Gamal	DRAWING NO.	



Prepared by Eng. Mustafa Abdel Bassit
Follow us on Facebook Group Electrical Shop Drawing & Autocad