

CITY

All

MONTH

☐ January

☐ February

☐ March

☐ April

WEEKDAY

☐ Wednesday

☐ Tuesday

☐ Thursday

☐ Sunday

☐ Saturday

SALES DASHBOARD

2019

34.49M

REVENUE

209.08K

SALES QTY

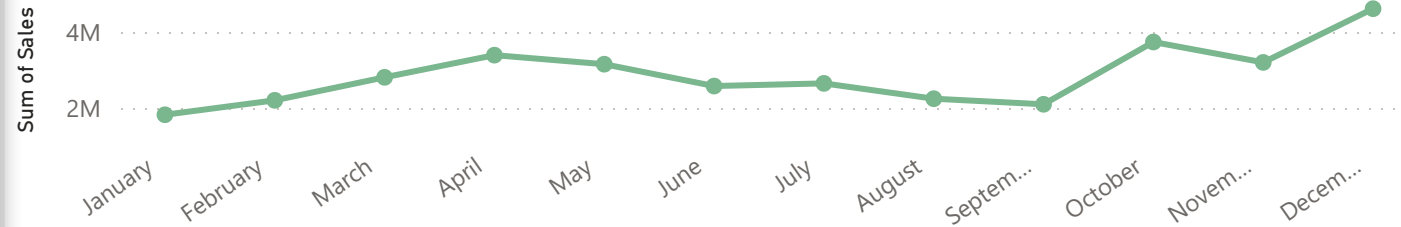
58.83%

PROFIT MARGIN

PRODUCT

All


Sales by Month



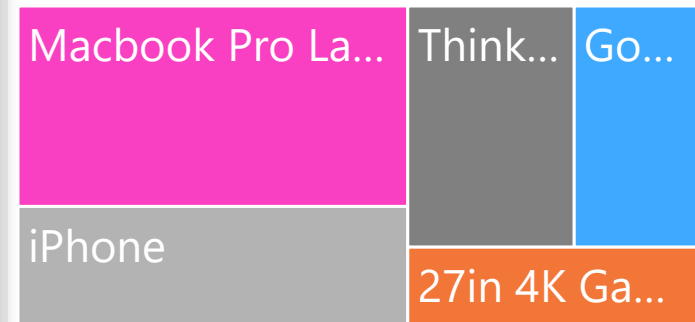
Top 5 Cities by Sales



Weekly Sales Distribution by Weekday



Top 5 Products By Sales Count



Top 5 Best Selling Products

