

“ Debugging network problems is challenging because of the fundamental nature of networking. ”

Apple

# Network Debugging Tools

Ever found yourself struggling with network issues while developing mobile apps, so much so that you felt like banging your head against the wall? Fear no more! We have just the solution you need. In this tutorial, you'll learn how to harness the power of network debugging tools to make your day-to-day work a breeze.

Emad Ghorbaninia

Lead iOS Engineer at **Tax Ministry of Denmark**

Video Instructor, Tech Editor and Article Author at **Kodeco** (The new Raywenderlich)



<https://www.linkedin.com/in/emadgnia/>




<https://twitter.com/emadgnia>




APP  
DEV  
CON



ENDPOINT  
api developers conference



# Tools



Proxyman

From Free



Charles

From Free

# Tasks

Welcome to the Ultimate Network Debugging Tutorial!

1

## Project & Tools

Install the tool and get the starter project

2

## App Inspection

Use the proxy to show all the api calls

3

## Basic Proxying

Get to know how to use proxies

4

## Advanced Usage

Do everything you want with proxies

# Interactive Tutorial



2,592,000 s

Network Debugging tools will save so much time



# Gifts



30% Off  
For Proxyman



Free Proxyman  
License




30% Off  
For Proxyman

Kodeco Book

## Kodeco

THE NEW RAYWENDERLICH.COM



30% Off  
For Proxyman




Free Proxyman  
License



Kodeco Book



1 month free subscription for  
10 people




Free Proxyman  
License



Kodeco Book



30% Off  
For Proxyman



30% Off  
For Proxyman



Free Proxyman  
License



Kodeco Book

30% Off  
For Proxyman



Kodeco Book

# SSL Pinning

Secure Socket Layer

1

Client → Server

Install the tool and get the starter project

2

Server give response  
(Public key, Certificate)

3

Client ← Response  
(Any key, Certificate)

4

Client Verify if it's  
from known host





<https://www.emadgnia.com>

**THANKS**



More Gifts