

EMIRHAN GOZUKUCUK



Frontend Developer

CONTACT



+90 534 011 56 91



emirhangozukucuk07@gmail.com
/ www.emirhangozukucuk.com



Umraniye / Istanbul

EDUCATION

2023 - 2024

Nisantasi University
Acunmedya Academy

Software Expertise - Frontend

2014 - 2020

Ozel Dudullu Tercih Anatolia High
School
science

LANGUAGE

English

B1

SKILLS

- Html
- Css
- Javascript
- React
- Node.js
- Figma
- Git

ABOUT

Hi, I'm Emirhan Gozukucuk, a frontend developer with intensive training in HTML, CSS, JavaScript, and React and experience in freelance projects. In a dynamic team environment, I understand the value of teamwork more and more every day. With my attention to detail, desire to write clean code and problem solving ability, I am constantly improving myself in the field of frontend development. With my passion for creating innovative user experiences, I am ready to contribute to your projects and grow together by working with you in a full-time position.

REFERENCE

Orhan Ekici - Acunmedya Academy
Software Department Head

Iskender Kara - Trattoria Enzo

Contact details of my references are available and I will be happy to share them if needed.

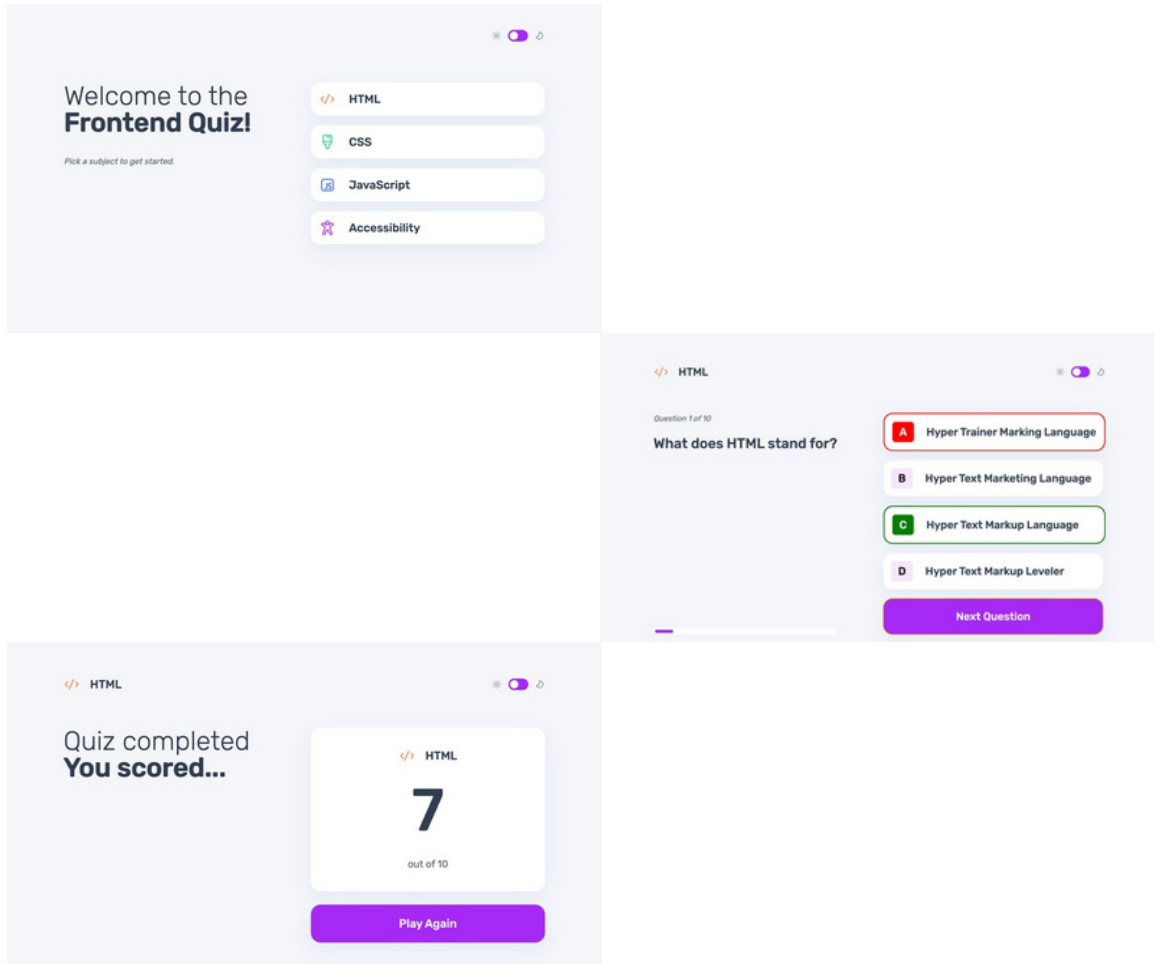
PROJECT

You can visit my portfolio to examine the projects I have realised during my Frontend Expertise training.

www.emirhangozukucuk.com

FRONTEND QUIZ WEB APP

HTML - CSS - REACT



PROJECT LINK

<https://react-frontend-quiz.vercel.app/>

SOURCE CODE LINK

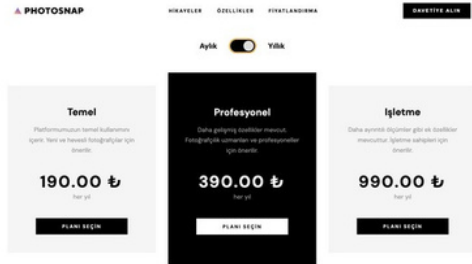
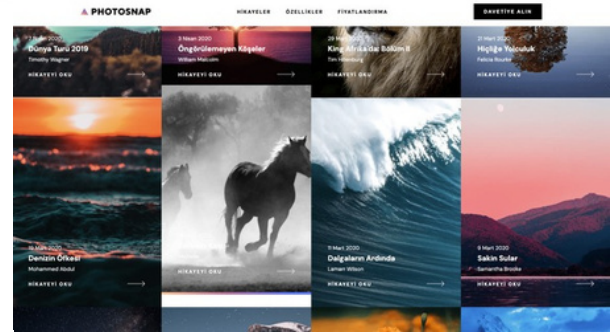
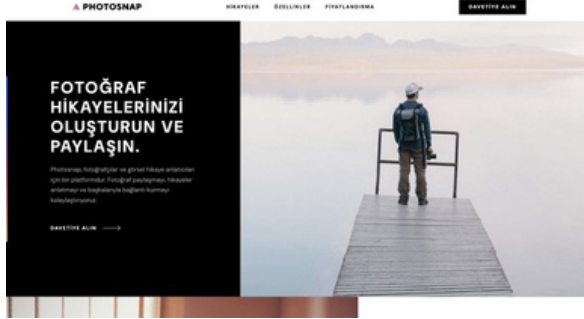
<https://github.com/EmirhanG7/ReactFrontendQuizWebApp>

In my project, using the useState hook, I have created a questionnaire consisting of a total of 40 questions in 4 different categories. When participants answer the questions correctly, they will receive a green are highlighted with a frame. Incorrect answers are marked with a red frame, while the correct answer is indicated by a green frame. At the end of the quiz, the question that users answered correctly with a scoreboard showing the number of points scored.

www.emirhangozukucuk.com

PHOTOSNAPE WEB PAGE

HTML - CSS - REACT



PROJECT LINK

<https://react-photo-snape-mpw.vercel.app/>

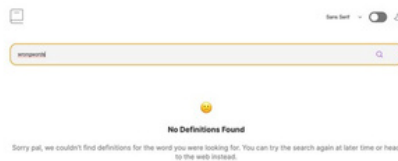

SOURCE CODE LINK

<https://github.com/EmirhanG7/ReactPhotoSnapeMPW>

Create a layout for the fixed parts of the application using React's facilities I created it so that users can navigate seamlessly between different pages. for React Router, and I integrated useState to manage pricing options. I used the hook. In some parts of the design, there are a few things

DICTIONARY

HTML - CSS - REACT



PROJECT LINK

<https://react-dictionary-app-red.vercel.app/>

SOURCE CODE LINK

<https://github.com/EmirhanG7/ReactDictionaryApp>

The word the user wants to search for is stored in a variable using `useState`. When there is a change in this state, `useEffect` is triggered and the word entered from the API detail information is fetched with `fetch` and this information is kept in a different state. The word I did a custom validation for the input where the word was entered. state is again managed using `useState`. Apart from this, the application uses font and color mode can also be changed.