



DASHBOARD ➤



UBER



OVERALL



VEHICLE TYPE



REVENUE



CANCELLATION



RATING

Date

Date

1/1/2024



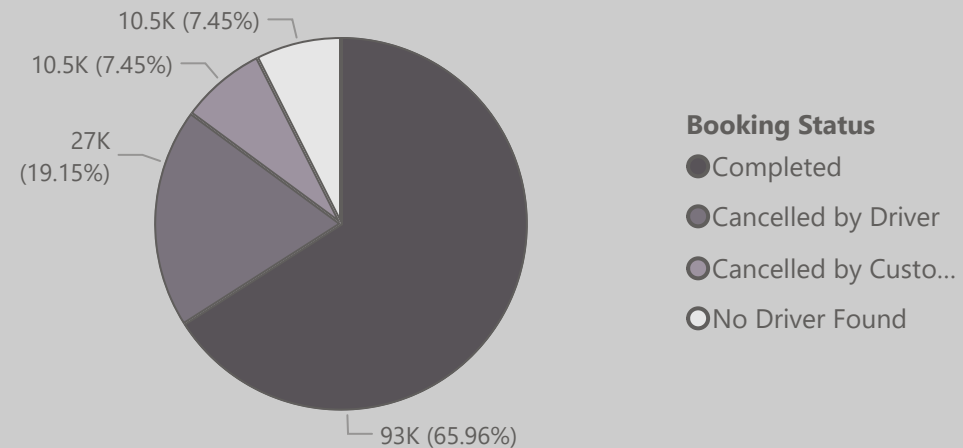
12/30/2024



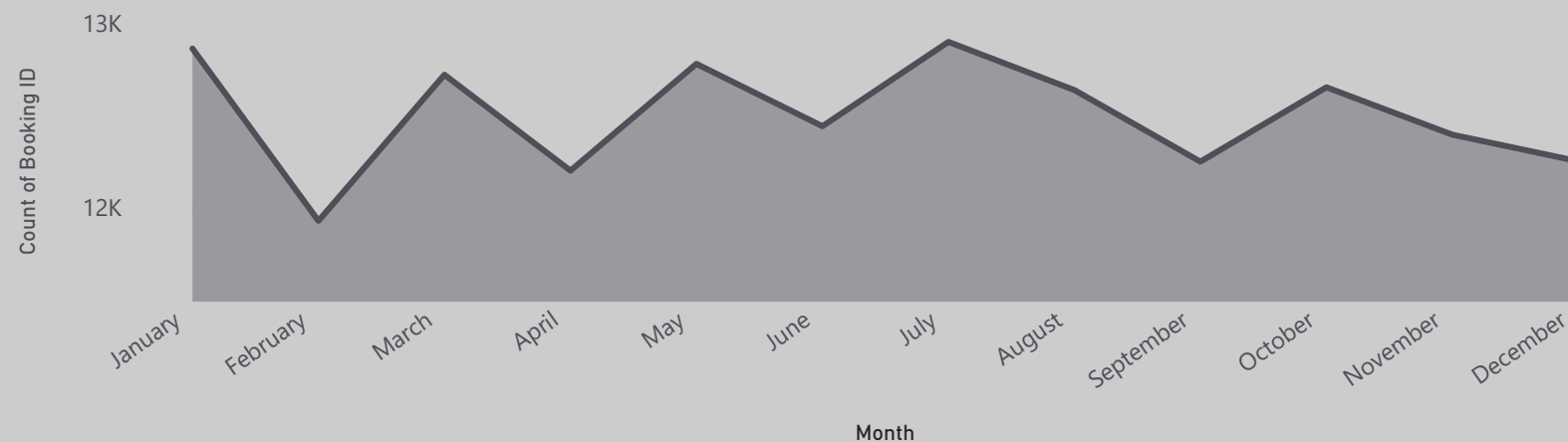
TOTAL BOOKING

148.77K

Count of Booking Status by Booking Status



Monthly Ride Volume Trend (2024)





UBER



Overall



Vehicle Type



Revenue



Cancellation



Rating

1/1/2024



12/30/2024



VEHICLE TYPE	TOTAL BOOKING VALUE	SUCCESS BOOKING VALUE	AVR. DISTANCE TRAVELLED	TOTAL DISTANCE TRAVELLED
GO MINI	10.34M	9.41M	25.99	482K
GO SEDAN	9.37M	8.54M	25.98	433K
UBER XL	1.53M	1.41M	25.72	72K
PREMIER SEDAN	6.28M	5.73M	25.95	292K
AUTO	12.88M	11.73M	25.99	602K
EBIKE / BIKE	11.46M	10.44M	26.11	537K



UBER



Overall



Vehicle type



Revenue

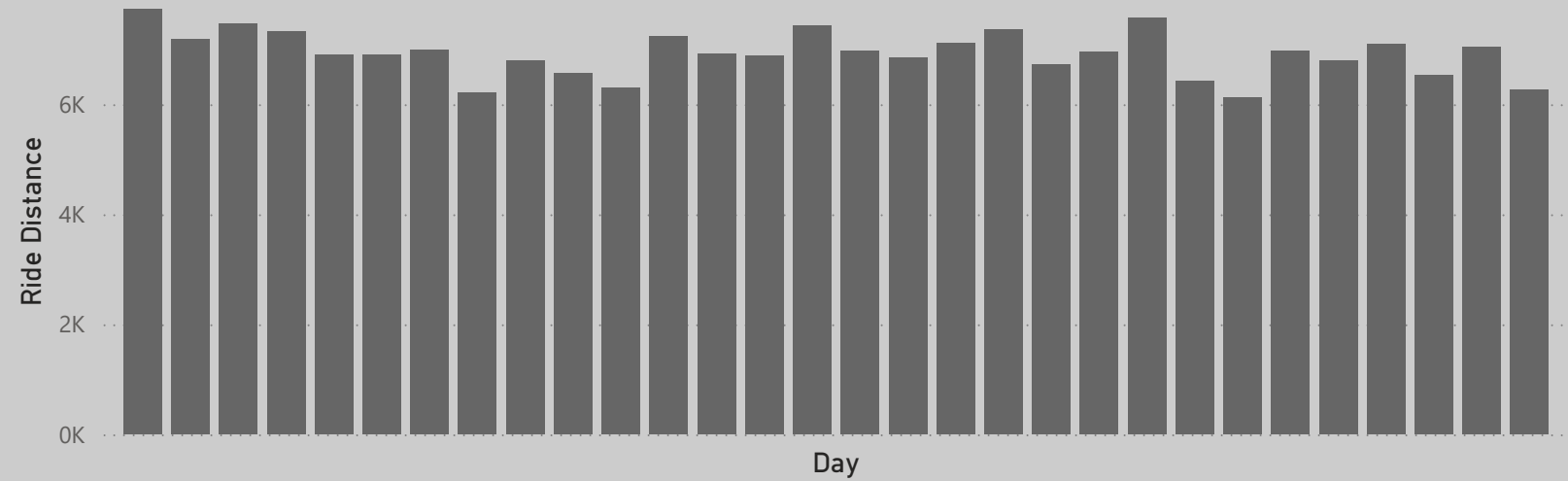


Cancellation

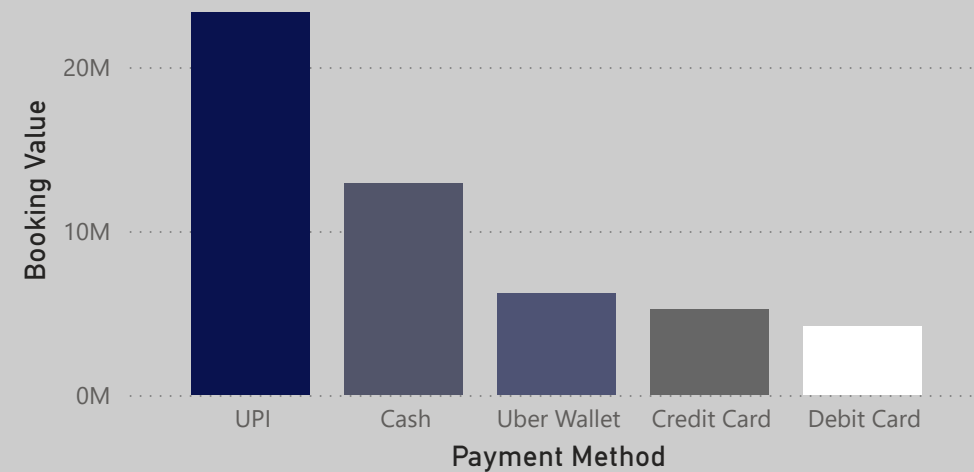


Rating

Ride Distance Distribution



Revenue by Payment Method



Top 5 Customers

Customer ID	Sum of Booking Value
"CID9354540"	3942
"CID8107092"	4060
"CID7154344"	3893
"CID6182570"	3838
"CID2674107"	4093
Total	19826

Date

1/1/2024



12/30/2024





UBER



Overall



Vehicle type



Revenue

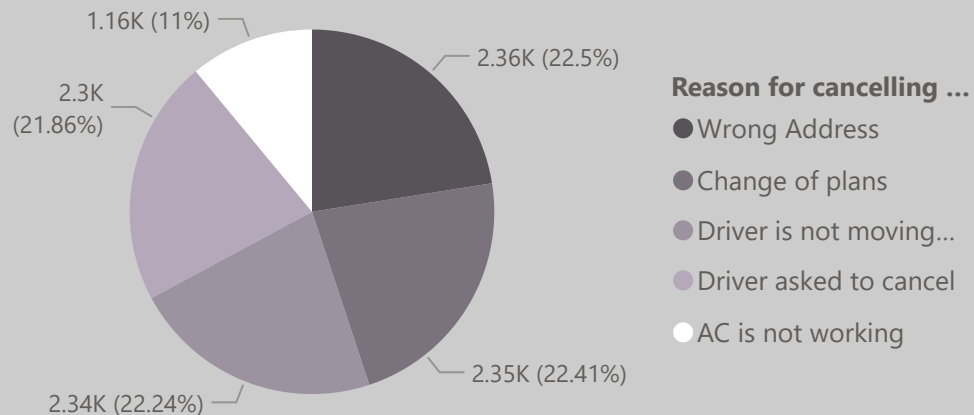


Cancellation



Rating

Cancelled Rides by Customer



Date

1/1/2024



12/30/2024



Total bookings

148.77K

Success booking

92.55K

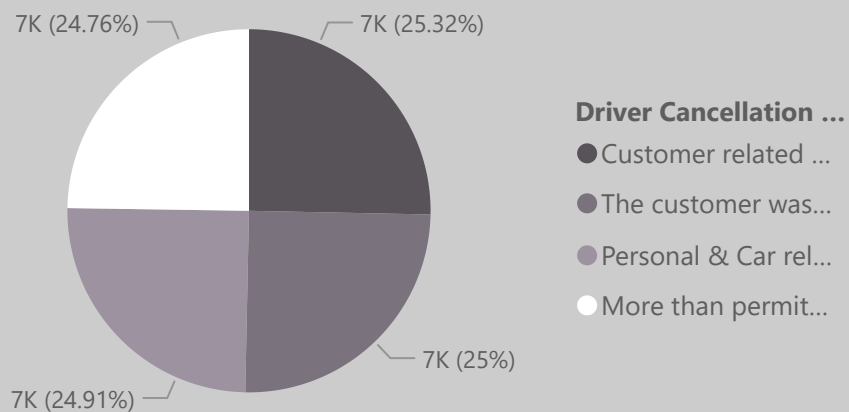
Cancelled bookings

37.43K

Cancelled percentage

25%

Cancelled Rides by Drivers





UBER



OVERALL



VEHICLE TYPE



REVENUE



CANCELLATION



RATING

CUSTOMER RATING

GO MINI	GO SEDAN	UBER XL	PREMIER SEDAN	AUTO	BIKE	EBIKE
4.40	4.41	4.40	4.40	4.40	4.40	4.40

DRIVER RATING

GO MINI	GO SEDAN	UBER XL	PREMIER SEDAN	AUTO	BIKE	EBIKE
4.23	4.23	4.24	4.23	4.23	4....	4.23