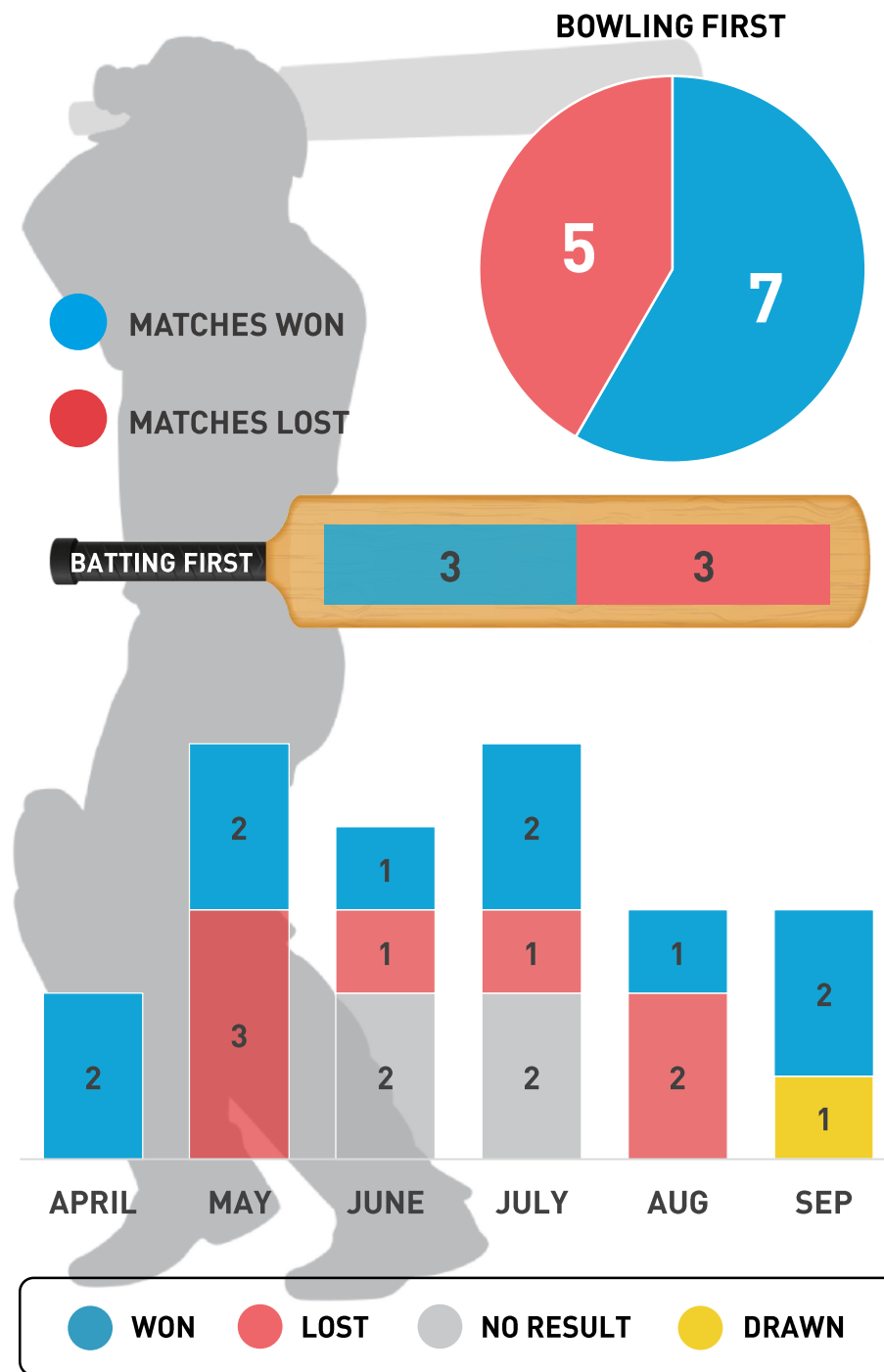
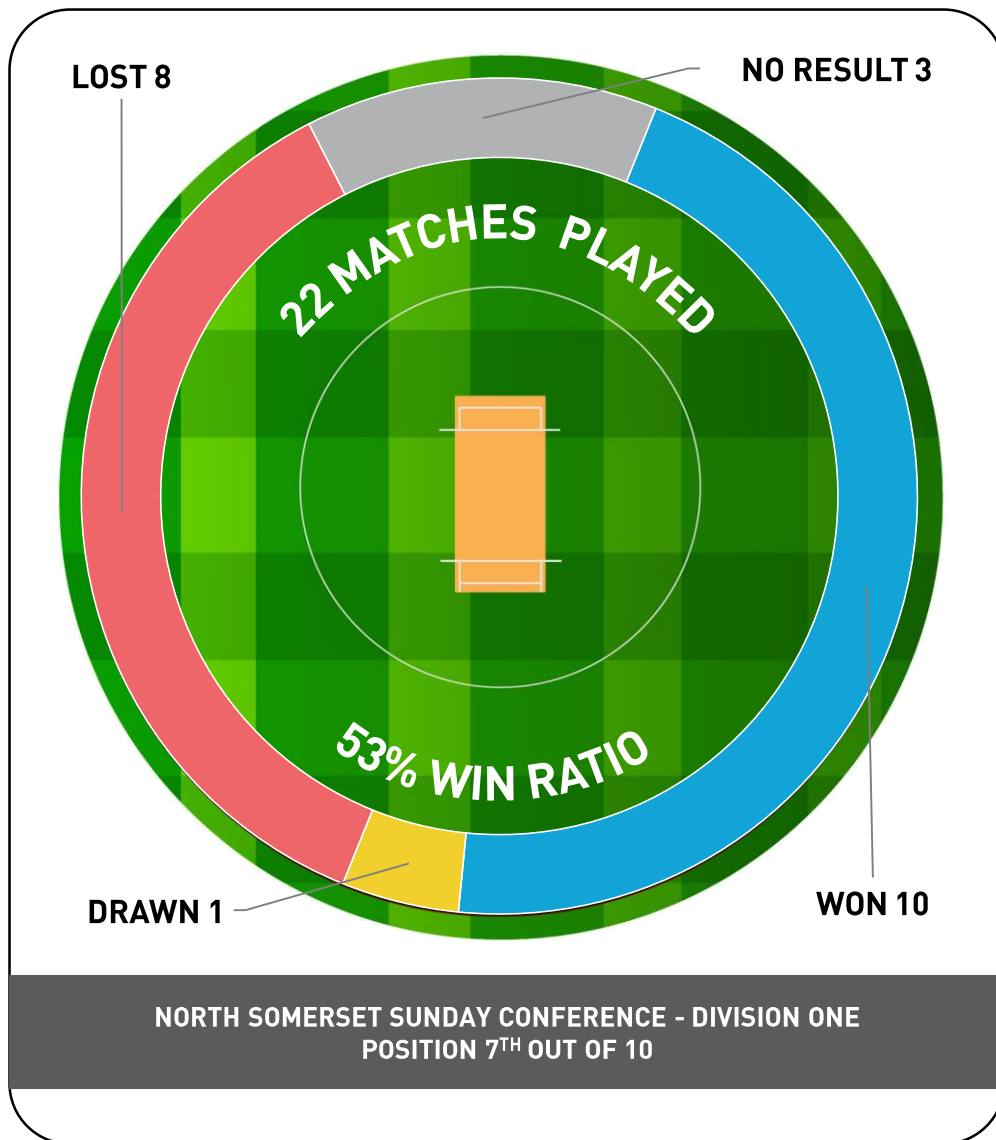
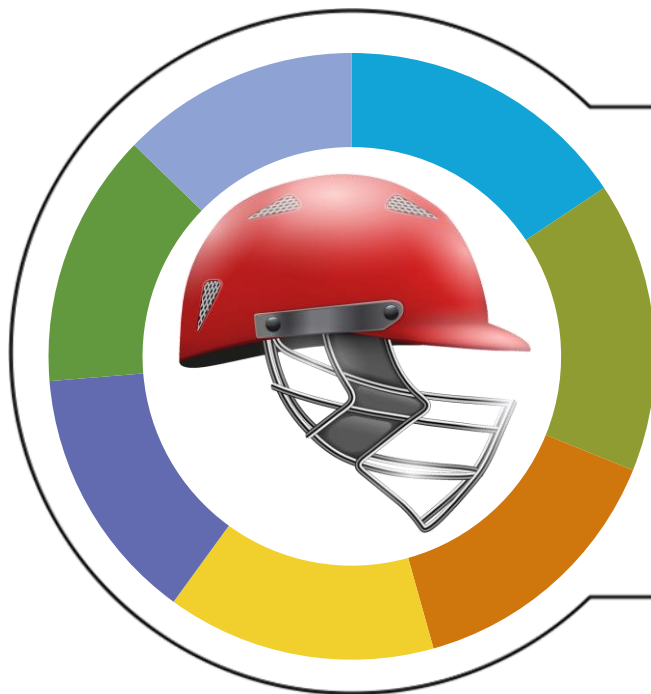


THE STAR CRICKET CLUB

STATISTICAL REFLECTION 2016



HIGHEST TEAM SCORES



SCORE	OPPOSITION	RESULT	INNINGS	DATE
243	HAMPSET CC	WIN	BAT FIRST	JULY 3
241	OLD ENGLAND	WIN	BAT FIRST	AUGUST 21
226	BEAR FLAT	LOSE	BAT FIRST	JULY 31
223	HINTON CHARTERHOUSE	WIN	BAT SECOND	MAY 15
213	STOKEINTEIGNHEAD	DRAW	BAT FIRST	SEPTEMBER 10
211	HINTON CHARTERHOUSE	WIN	BAT SECOND	JULY 17
198	WHITCHURCH	LOSE	BAT SECOND	MAY 22

1-100
100-150
150-200
200-250
250+

7 MATCHES

6 MATCHES

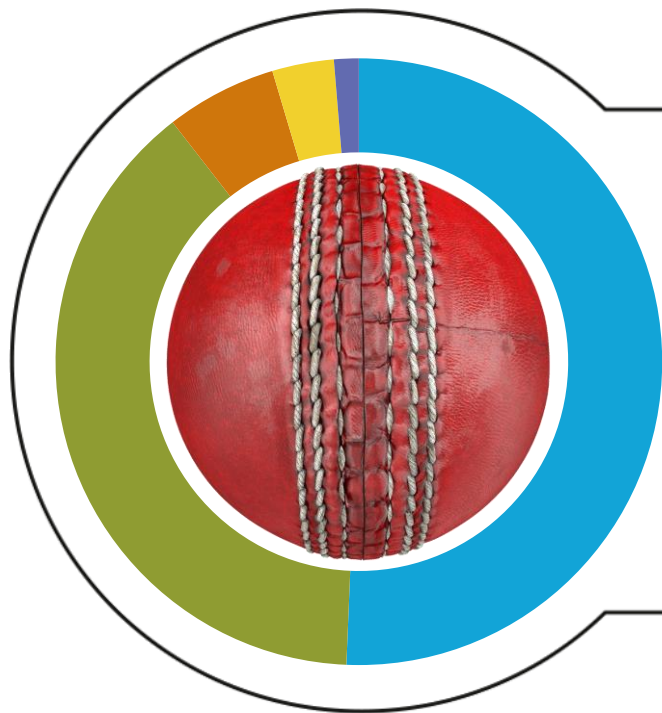
6 MATCHES

HIGHEST SCORE BATTING FIRST 243

HIGHEST SCORE BATTING SECOND 223

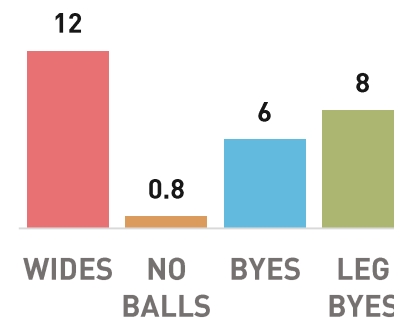
AVERAGE FIRST
INNINGS SCORE

188



WICKETS TAKEN

METHOD	DISMISSALS
CAUGHT	77
BOWLED	59
LBW	9
RUN OUT	5
STUMPED	2
HIT WICKET	0
OTHER	0



AVG. EXTRAS IN 40 OVERS

0-2 WICKETS TAKEN

2 MATCHES

3-5 WICKETS TAKEN

4 MATCHES

6-8 WICKETS TAKEN

8 MATCHES

9-10 WICKETS TAKEN

5 MATCHES

AVERAGE EXTRAS RECEIVED 22


AVERAGE EXTRAS GIVEN 20

BEST TEAM
BOWLING

7 2 - 1 0

EASTON COWBOYS

MOST FIELDING DISMISSALS



PLAYER	CATCHES	RUN OUTS	STUMPINGS	TOTAL
● ALEX WOODWARD	8	2	0	10
● CHRIS SOWTON	9	0	1	10
● STEVE GIBSON	6	0	0	6
● DAVID BROWN	6	0	0	6
● HARJEET AWLAK	5	0	0	5
● ANDREW STEADY	5	0	0	5
● ORLANDO PERSTIDGE	4	0	0	4

MOST DISMISSALS IN AN INNINGS

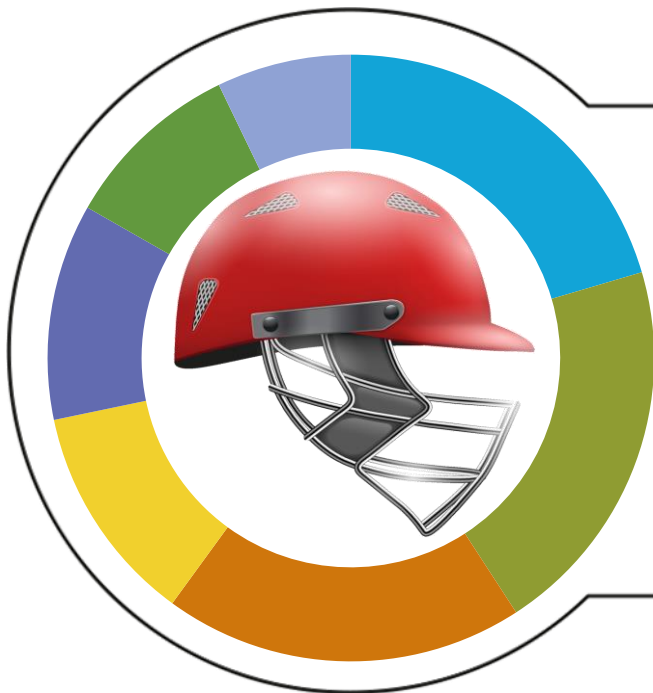
J BOREHAM v. PORTWAY	2	1
MARLOW v. OLD ENGLAND	3	
MORRISON v. BEAR FLAT	2	1

● CATCHES ● RUN OUTS

WICKET KEEPERS

JERRY FRY	5	200	6.8
JEREMY BOREHAM	3	114	3.9
ALISTAIR STEEL	1 1	184	7.6

● CATCHES ● STUMPINGS ● OVERS ● AVG. BYES IN 40 OVERS



TOP RUN SCORERS

BATSMAN	TOTAL	BEST	OPPOSITION	DATE
ANDREW STEADY	459	76*	PORTWAY	JUNE 5
ALEX WOODWARD	458	63	BEAR FLAT	MAY 29
CHRIS SOWTON	431	92	HAMPSET	JULY 3
DAVID BROWN	263	61	BEAT FLAT	JULY 31
ADRIAN BOREHAM	259	70	OLD ENGLAND	AUGUST 21
NIGEL CAMMANN	215	95*	PRISTON	SEPT 4
OWEN THOMAS	161	42	WHITCHURCH	MAY 22

WOODWARD	18 INNINGS	1*
SOWTON	17 INNINGS	2*
STEADY	16 INNINGS	3*
AWLAK	13 INNINGS	5*
BROWN	12 INNINGS	2*

[*] NOT OUT

TOP INDIVIDUAL SCORE 95

TOP TEAM SCORE 241

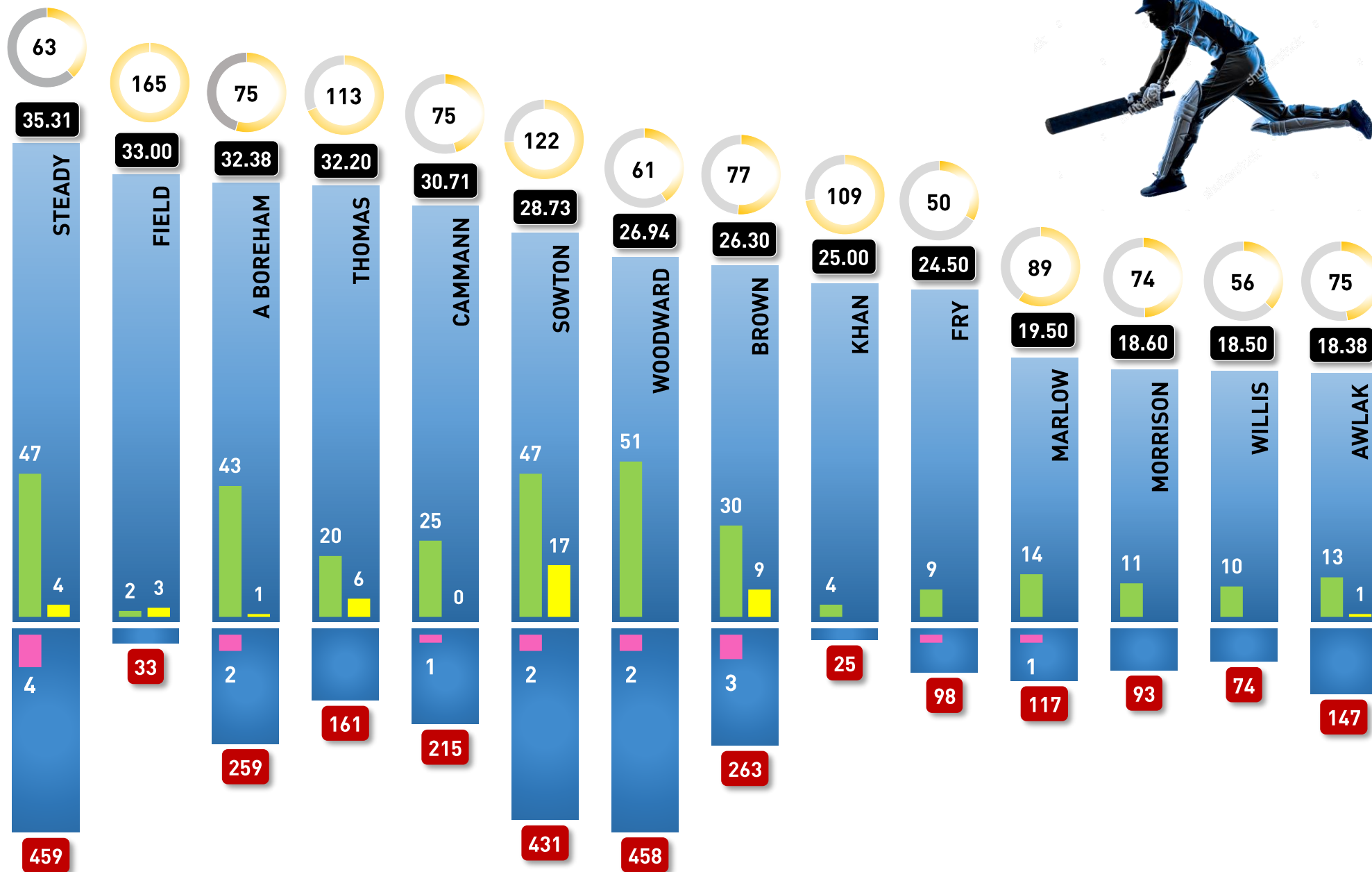
HIGHEST INDIVIDUAL
SCORE

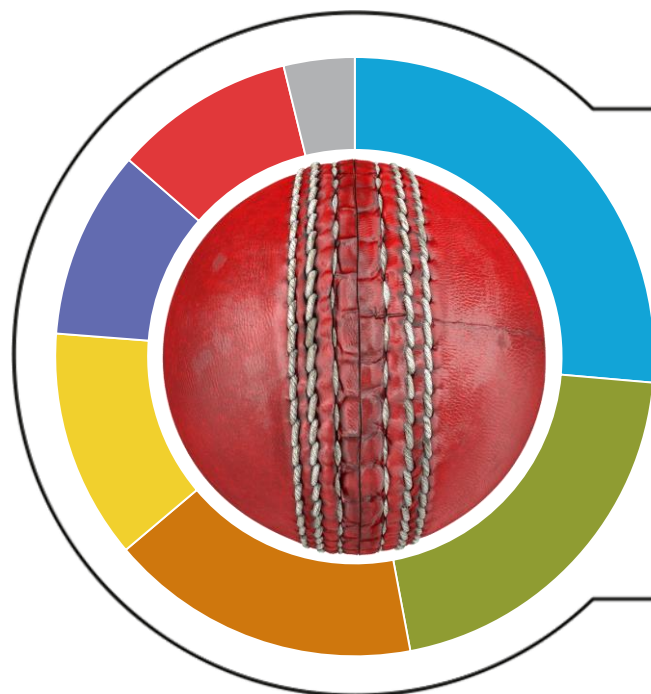
9

5








*

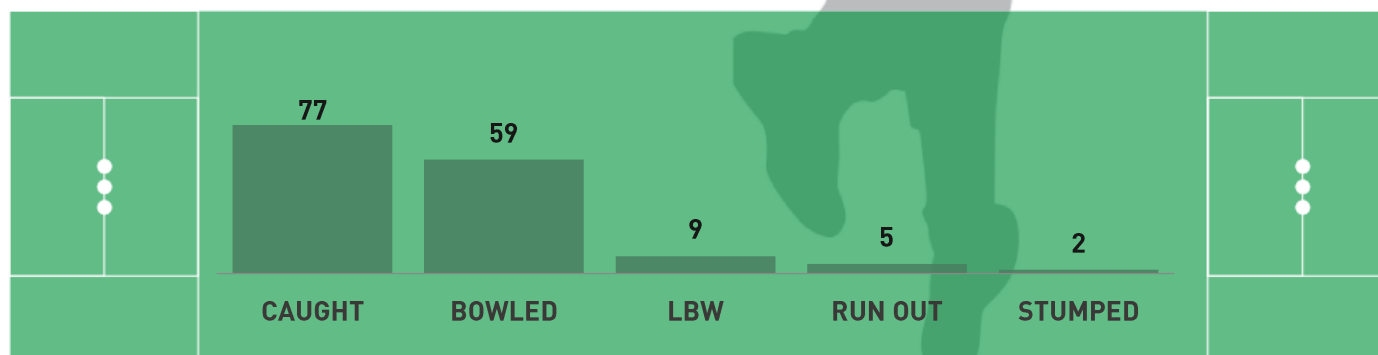
NIGEL CAMMANN





TOP WICKET TAKERS

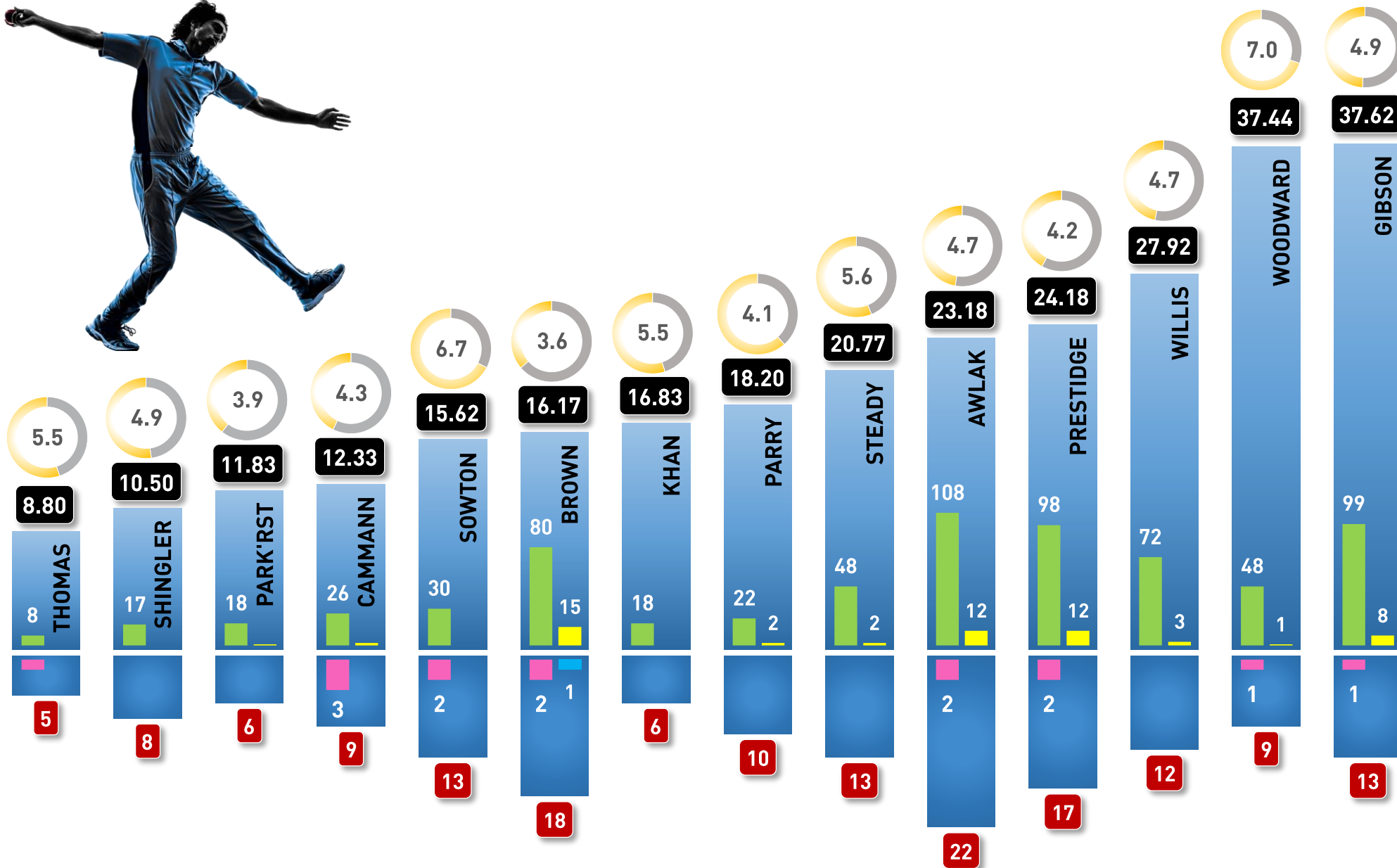
BOWLER	WICKETS	BEST	OPPOSITION	DATE
 HARJEET AWLAK	22	4-25	BRISTOL AFGHANS	AUGUST 14
 DAVID BROWN	18	3-13	BEAR FLAT CC	MAY 29
 ORLANDO PRESTIDGE	17	3-35	HINTON CHARTERHOUSE CC	JULY 17
 STEVE GIBSON	13	3-28	BITTON CC	MAY 8
 ANDREW STEADY	13	2-7	OLD ENGLAND	AUGUST 21
 CHRIS SOWTON	13	3-10	FARMBOROUGH	APR 10
 DAVE WILLIS	12	3-27	HAMPSET	JULY 3



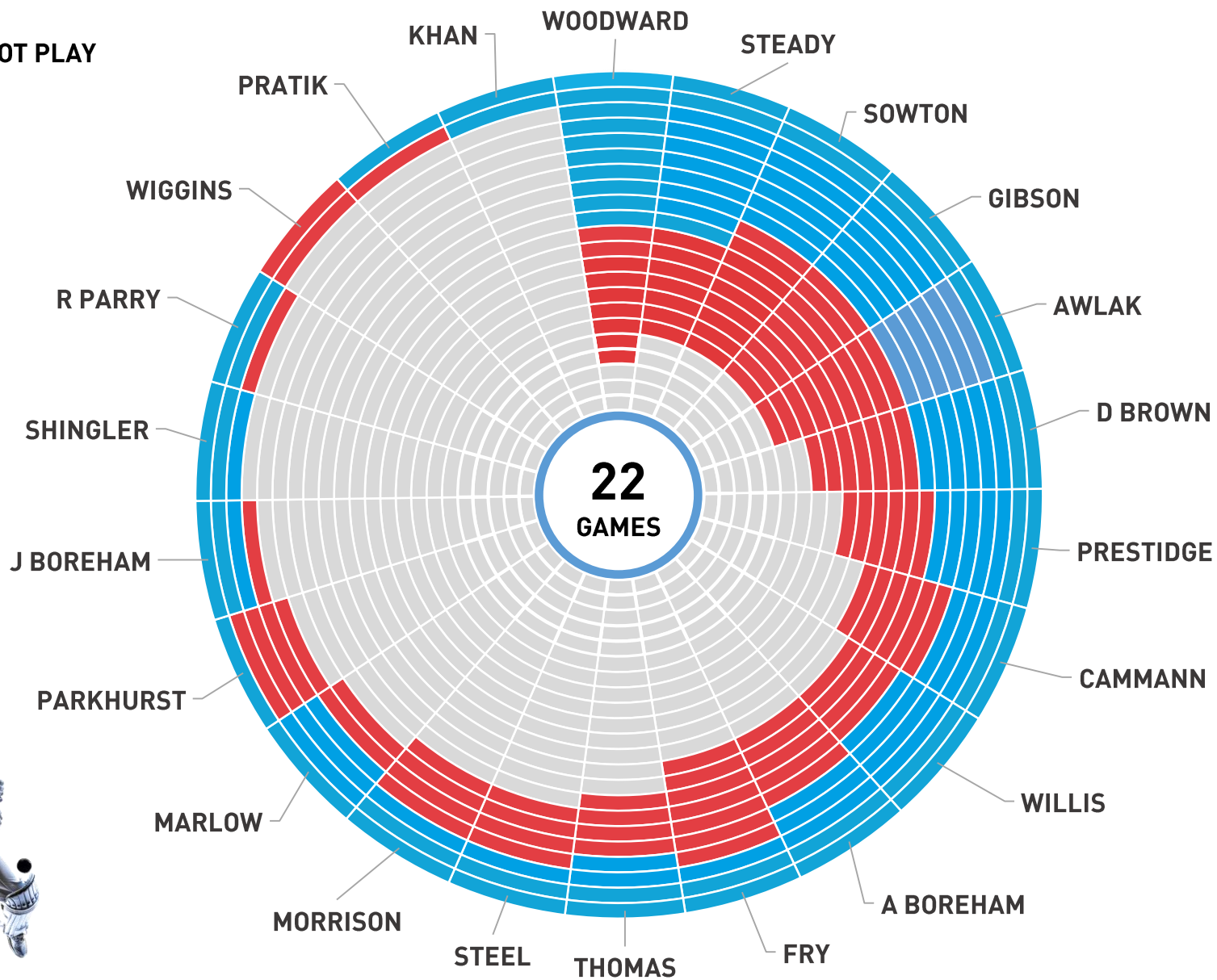
BEST INDIVIDUAL BOWLING

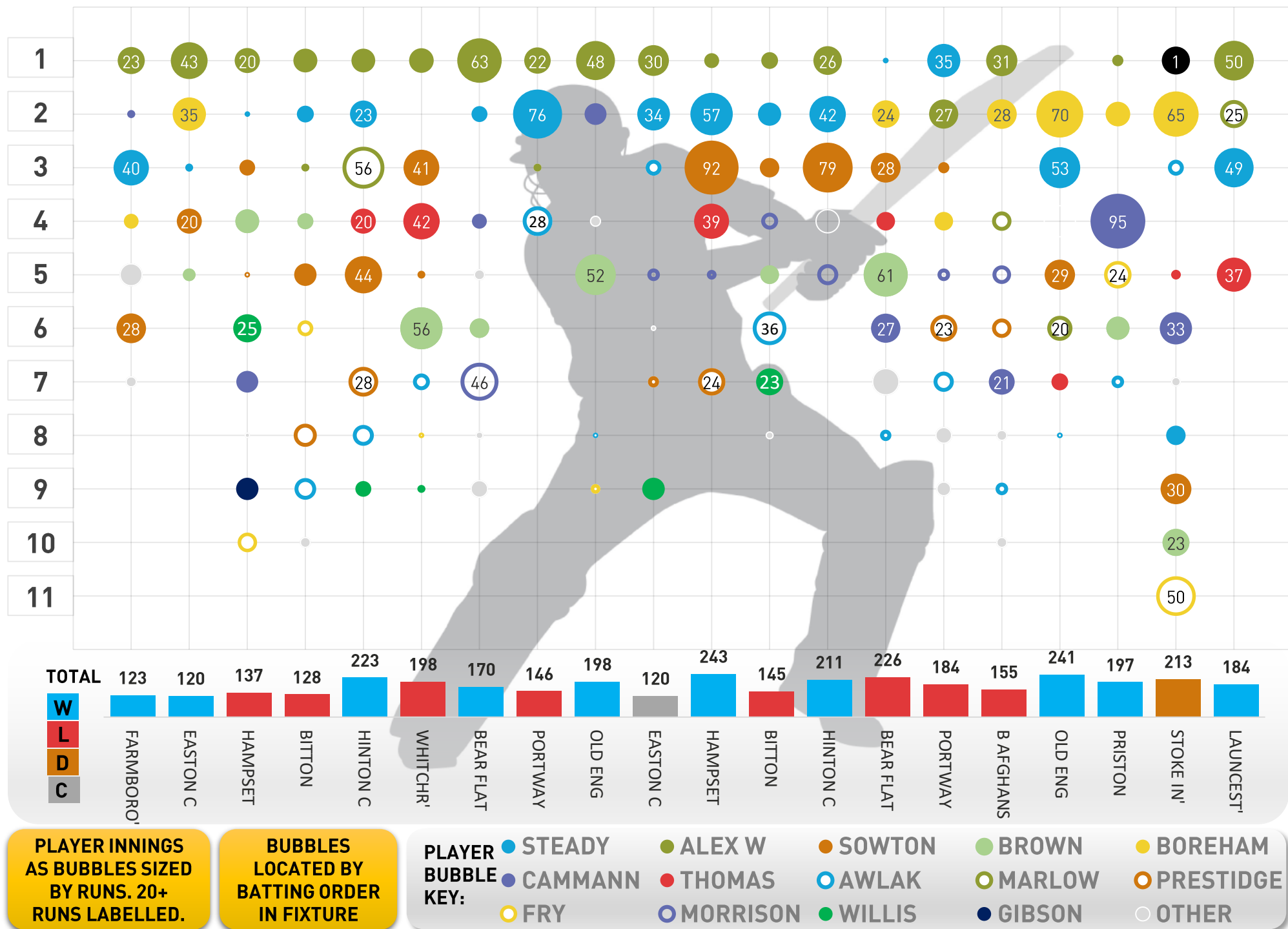
8 - 3 - 2 5 - 4

HARJEET AWLAK



- WINNING FIXTURE
- LOSING FIXTURE
- DID NOT PLAY

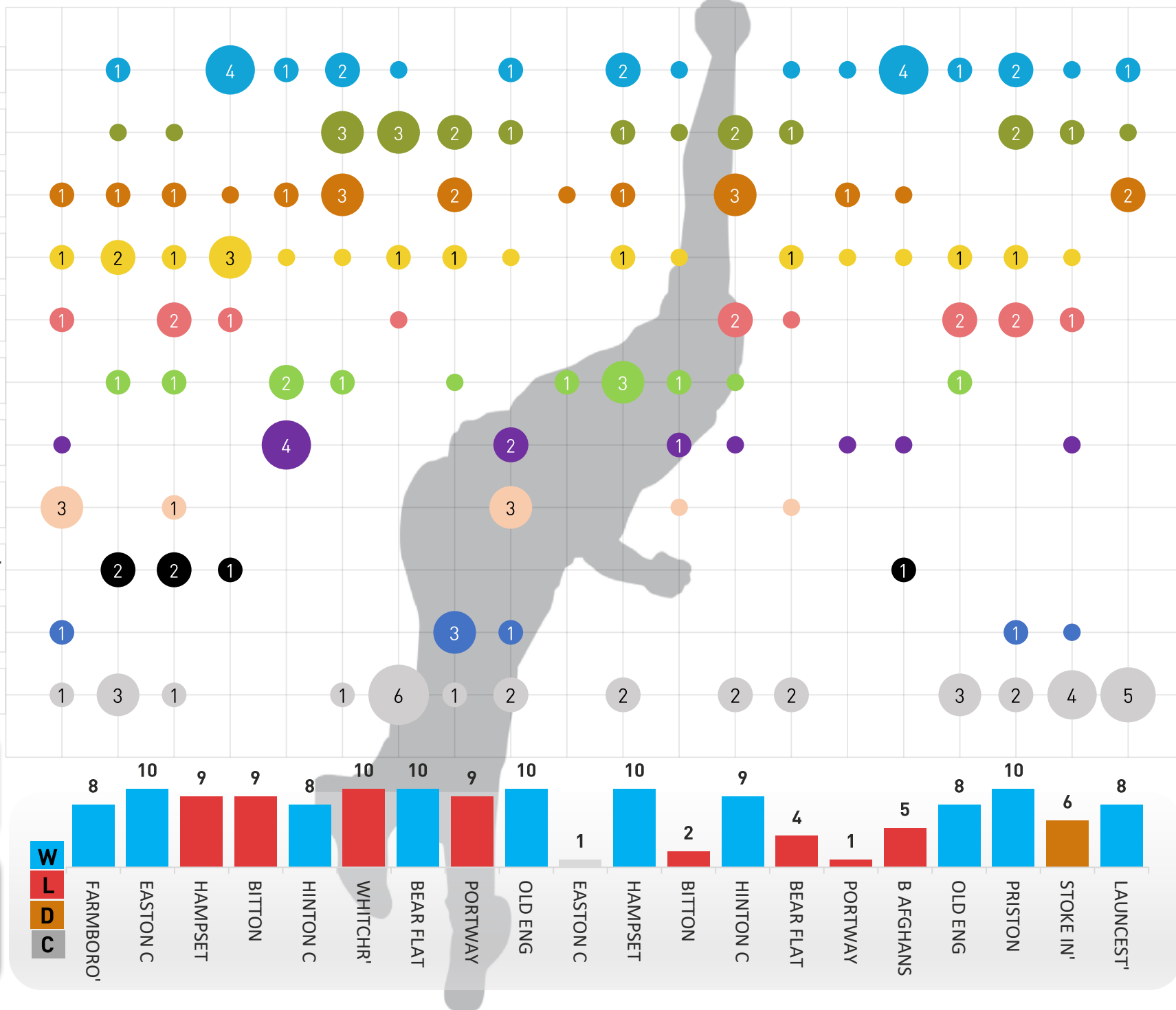




19	AWLAK
16	BROWN
16	PRESTIDGE
13	GIBSON
11	STEADY
11	WILLIS
7	WOODWARD
7	SOWTON
6	PARKHURST
6	CAMMANN
35	OTHER

TOP 10
WICKET
TAKERS

WICKETS
TAKEN IN
EACH
FIXTURE AS
BUBBLES



29 MAY

MATCH SUMMARY

NSCL DIVISION ONE @ GLASS HOUSE.

CLOSEST WIN BATTING FIRST

THE STAR CC 40 OVERS

170-7

ALEX WOODWARD

63 [99]

MALHOTRA

2-21

MORRY MORRISON

46 [36]

NEWMAN

2-24

DAVE BROWN

12 [35]

SAM WIGGINS

10* [12]

BEAR FLAT CC 39.3 OVERS

156-10

ELLIS

31

DAVE BROWN

3-13

MORRIS

28

CHRIS JAMES

3-13

WOOD

28

CRISPIN SHINGLER

2-28

STEVE GIBSON

1-25

THE STAR CC WIN BY 14 RUNS



MATCH SUMMARY

NSCL DIVISION ONE @ HINTON CHARTERHOUSE C.C.

CLOSEST WIN BATTING SECOND

HINTON CHARTERHOUSE – SUNDAY X1 40 OVERS

221-8

ANTROBUS 52 **ALEX WOODWARD** 4-44

BORTON 46 **DAVE WILLIS** 2-46

J JACOB 35* **ORLANDO PRESTIDGE** 1-43

HARJEET AWLAK 1-49

STAR CC 39 OVERS

223-7

JASPER MARLOW 56 [62] **BORTON** 3-30

CHRIS SOWTON 44 [36] **TAYLOR** 2-33

ORLANDO PRESTIDGE 28 [26]

ANDREW STEADY 23 [35]

THE STAR CC WIN BY 3 WICKETS

3 JULY

MATCH SUMMARY

NSCL DIVISION ONE @ FARMBOROUGH.

BIGGEST WIN BATTING FIRST

THE STAR CC 40 OVERS

243-6

CHRIS SOWTON

92 (70)

MACDONALD

2-43

ANDREW STEADY

57 (78)

OWEN THOMAS

39 (34)

ORLANDO PRESTIDGE

24 (26)

HAMPSET CC 40 OVERS

113-10

HILL

23

DAVE WILLIS

3-27

AUST

20

CRISPIN SHINGLER

2-8

HARJEET AWLAK

2-37

DAVE BROWN

1-8

THE STAR CC WIN BY 130 RUNS



MATCH SUMMARY

FRIENDLY @ LAUNCESTON.

BIGGEST WIN BATTING SECOND

LAUNCESTON 35 OVERS

182-8

GLIDON	44	OWEN THOMAS	2-19
--------	----	-------------	------

POTTER	35	ORLANDO PRESTIDGE	2-26
--------	----	-------------------	------

YEO	22		2-27
-----	----	--	------

STAR CC 26 OVERS

184-2

ALEX WOODWARD	50* [52]	CHAPMAN	1-48
---------------	----------	---------	------

ANDREW STEADY	49* [39]	POTTER	1-36
---------------	----------	--------	------

OWEN THOMAS	37* [35]		
-------------	----------	--	--

JASPER MARLOW	25 [21]		
---------------	---------	--	--

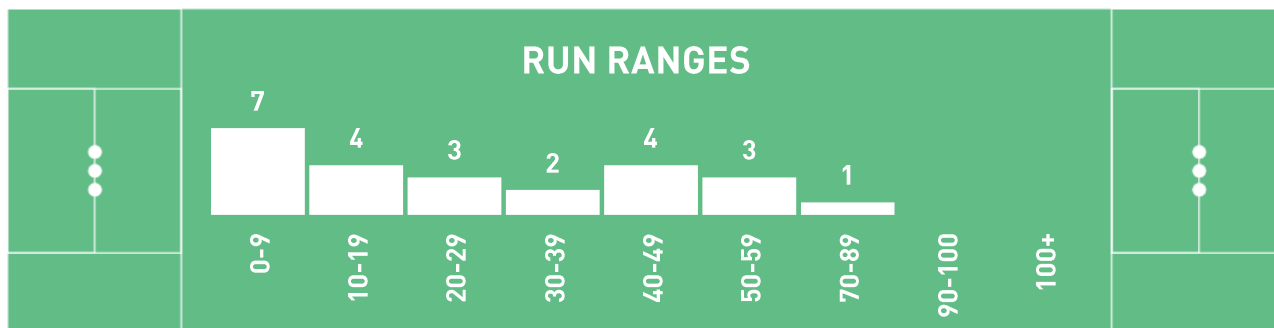

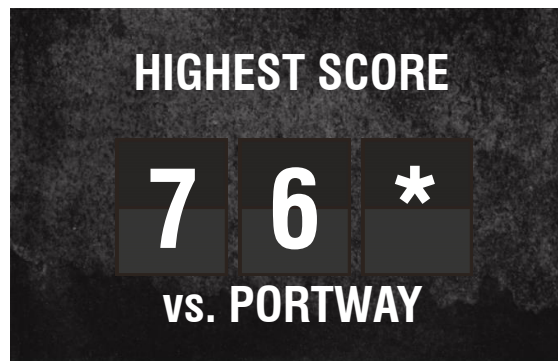
THE STAR CC WIN BY 130 RUNS

ANDREW STEADY

PLAYERS' PLAYER

RUNS	459
AVERAGE	35.31
STRIKE RATE	63

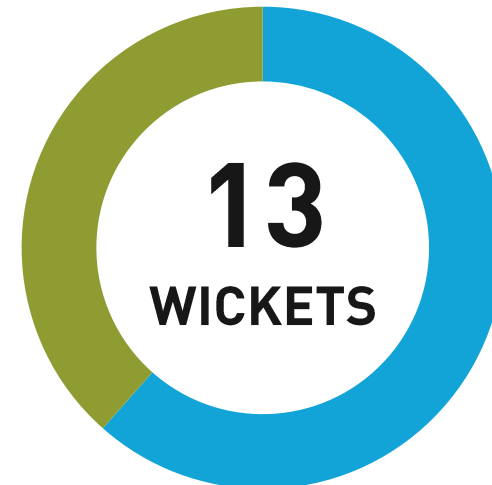
BATTING



FIELDING

CATCHES	5	STUMPINGS	0	RUN OUTS	0
---------	---	-----------	---	----------	---

BOWLING



AVERAGE	20.77
ECONOMY	5.6
5 WICKET HAUL	0



CHRIS SOWTON

BATSMAN OF THE SEASON



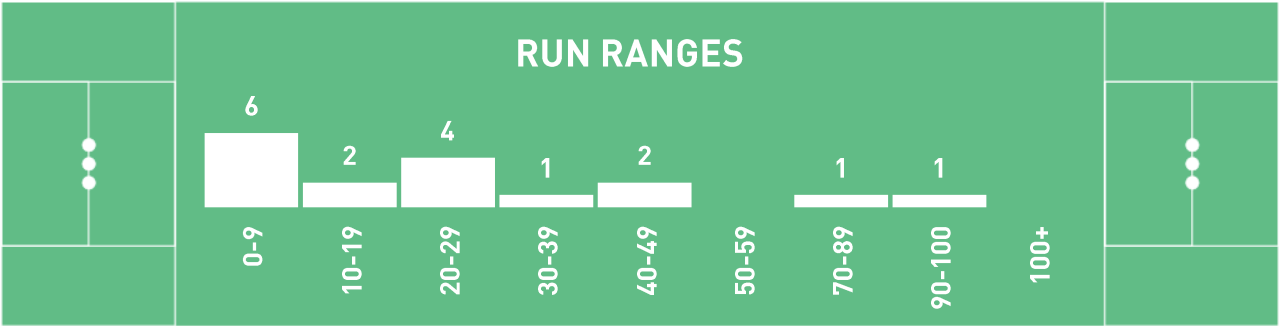

INNINGS	17
RUNS	431
AVERAGE	28.73
STRIKE RATE	122

HIGHEST SCORE

9

2

vs. HAMPSET



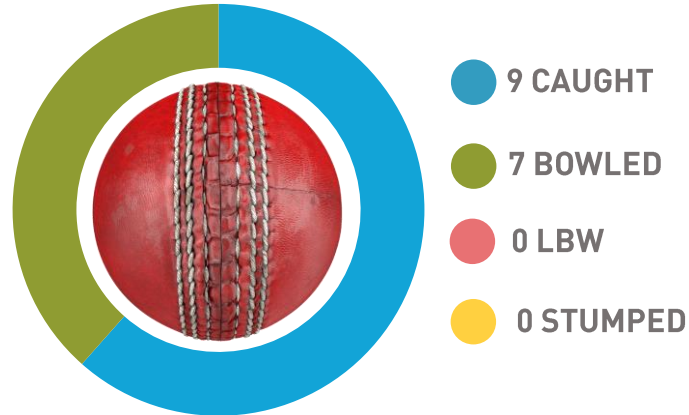
FIELDING

CATCHES	9	STUMPINGS	1	RUN OUTS	0
---------	---	-----------	---	----------	---

DAVID BROWN

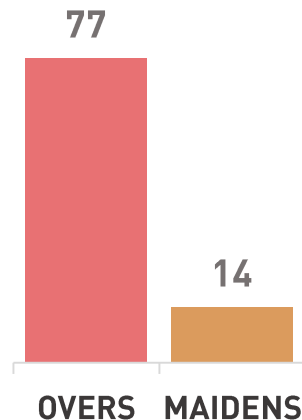
BOWLER OF THE SEASON

WICKETS	14
AVERAGE	459
ECONOMY	35.31
STRIKE RATE	63



2x
3 WICKET
HAULS

0x
5 WICKET
HAULS



BEST BOWLING

8 - 3 - 1 3 - 3

vs. OLD ENGLAND

FIELDING

CATCHES	6	STUMPINGS	0	RUN OUTS	1
---------	---	-----------	---	----------	---



Contact info@sportingvisuals.com to order your teams' statistics brochures
Data taken from your existing online system – we do all the work
Select your memorable fixtures for match summary pages
Include player profiles for your chosen cricketers

A SPORTING VISUALS PRODUCTION

SPORTINGVISUALS.NET

