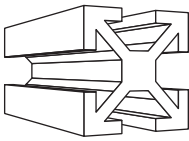
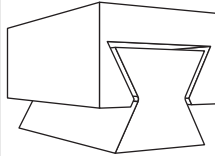


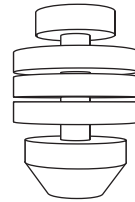
Composants




Profilé aluminium



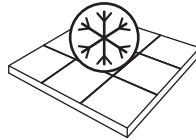
Rail +
Carriot



Tête
Caufante




Plateau chaud




Plateau froid




Threaded rod



Direct extruder



Geared extruder



Geared extruder
bowden

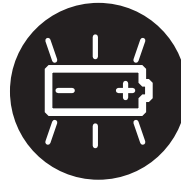
Artributs



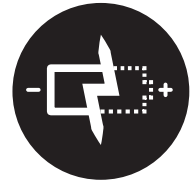
Pliable



Faible
consommation
d'énergie



Faible
consommation
d'énergie



Faible
consommation
d'énergie



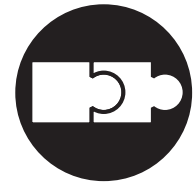
Pas de soudure



Pièces
découpés au laser



Peu de
composants



Facilité
de construction



Autoréplication



Fil résistif



Peltier



PCB

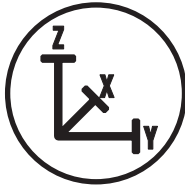


Film adhésif


Caractéristiques



Précision



Taille de la machine



Taille de la machine



volume imprimable




Résolution



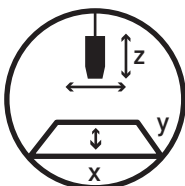
Résolution



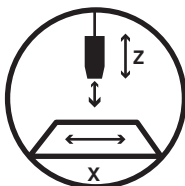
Vitesse



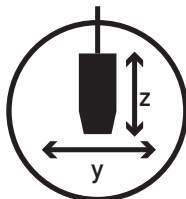
volume imprimable




déplacement
de la buse et
du plateau



déplacement
de la buse et
du plateau



déplacement
de la buse y-z

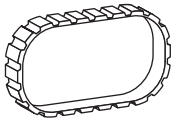


déplacement
de la buse x-z

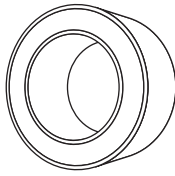


Résistance

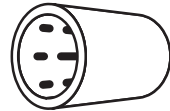
Composants



Timing belt



Roulement à bille



Roulement
linéaire



Patin en plastique



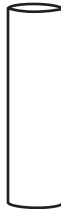
Patin en plastique
imprimé



Arbre rectifié



Arbre alu



Arbre