

## HOTEL BOOKINGS DASHBOARD

by

TAIWO  
AJAGUNSEGUN

Gender

- ☐ Female  
☐ Male

Origin Country

All

Destination Co...

All

Payment Mode

All

Destination City

All

Year

2010

2019

67K

Total Booking

67K

Total Customers

14M

Booking Amount

4.29

Avg. Rating

Total Booking trended up, resulting in a 98.06% increase between 2010 and 2019.

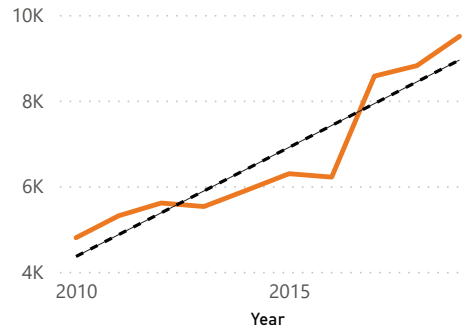
Total Booking started trending up on 2014, rising by 60.90% (3596) in 5 years.

### Top Total Destinations

New Zeal...	3447
Nepal	3446
Egypt	3422
Colombia	3408
China	3391
Denmark	3375
Israel	3356
France	3346
Iceland	3344
Italy	3340

Total Booking trended up, resulting in a 98.06% increase between 2010 and 2019.

### Total Booking by Year

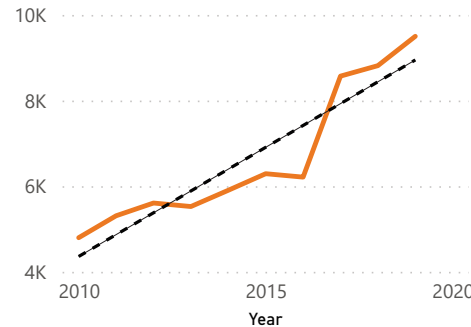


### Total Customers by Origin Country

Thailand	12170
Malaysia	12049
Singapore	12036
Indonesia	11986
Philippines	6383
Vietnam	5959
Cambodia	5952

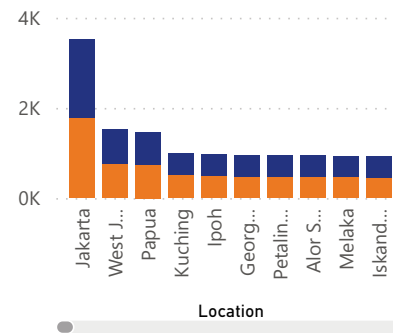
At 9501, 2019 had the highest Total Customers and was 98.06% higher than 2010, which had the lowest Total Customers at 4797.

### Total Customers by Year

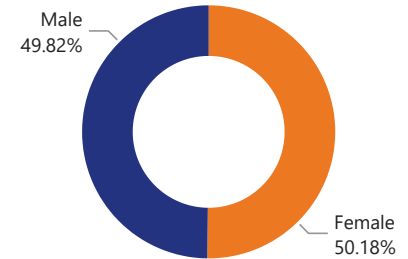


### Total Customers by Location and Gender

Gender ● Female ● Male



### Total Customers by Gender



### Top10 Hotels by Total Booking

Hotel Name	Total Booking	Booking Amount	Avg. Rating
Grand Hyatt	221	47,084	4.29
Ace Hotel	146	30,504	4.25
Enchanted Isle	146	32,775	4.31
Secret Mirage	146	33,803	4.28
Inn It To Win It	141	30,622	4.30
The New Yorker	140	32,681	4.28
Reefs Resort & Club	139	31,448	4.33
Land's End Resort	138	28,802	4.31
Big Dreams Hotel	137	28,324	4.30
Main Street Motel	137	27,904	4.30
The Worldly Traveler	137	29,286	4.28
<b>Total</b>	<b>1628</b>	<b>353,233</b>	<b>4.29</b>