

# A & B SUPERMARKET SALES REPORT

Total revenue generated

\$322,967

Total quantity

5510

Total customer type

2

Cities

3

Branches

3

Branch

All

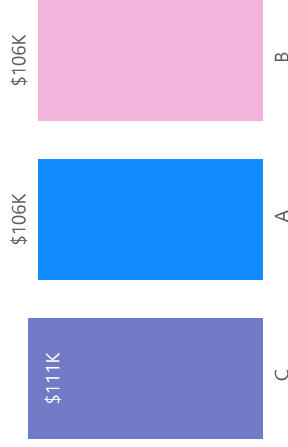
>

City

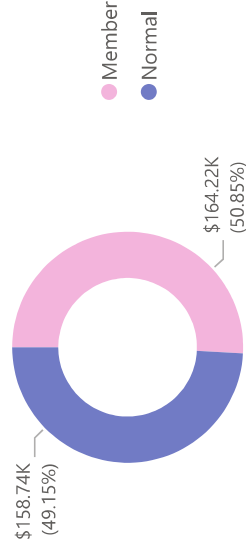
All

>


Total Revenue by Branch



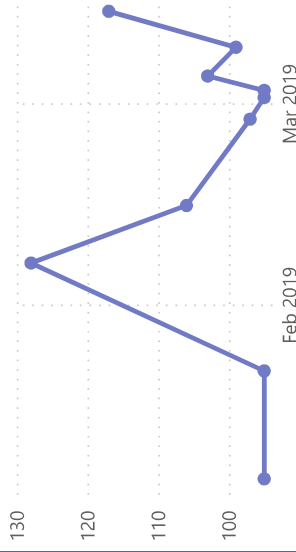
Total Revenue Generated by Customer type



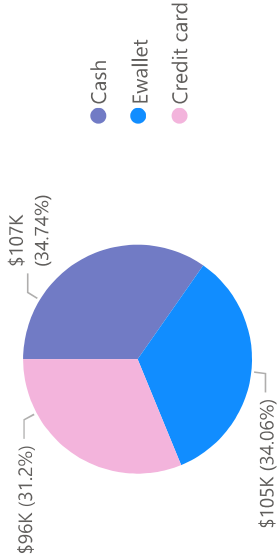
Total Quantity by City




Total Quantity Sold in 2019



Cost of goods sold by payment method



Sum of cogs by Product line



## Build visuals with your data

Select or drag fields from the **Data** pane onto the report canvas.

