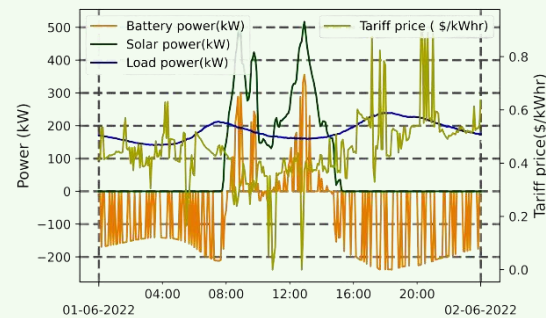


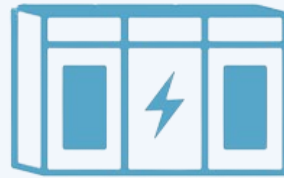
Control Algorithm



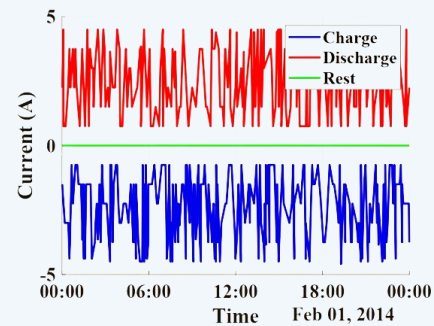
DRL in [2] achieves frequent switching of BESS Setpoints



BESS



RW appears in BESS patterns including voltage, current and temperature



SoH Predictor

SoH predictor uses GP to compute SOH accurately in the presence of RW

