

A1 Vrinda Store Annual Report

Month

Jan

product Category

kurta

## Vrinda Store Annual Report

Channel

Others

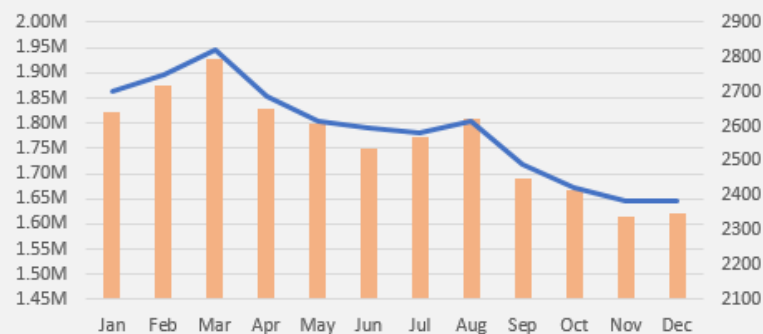
state

ARUNACHAL P...

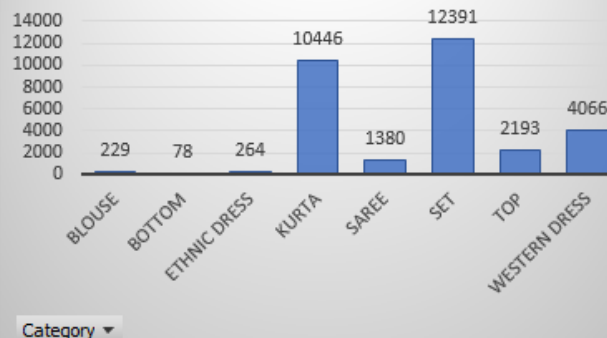
## Sales Vs Orders

Sum of Amount

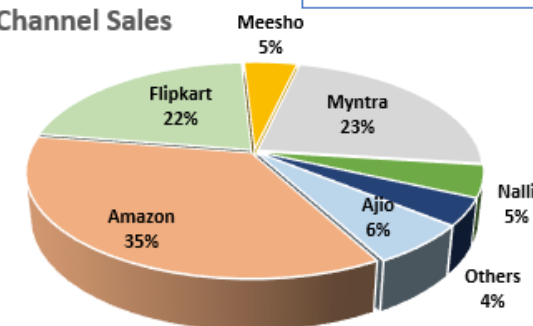
Count of Order ID



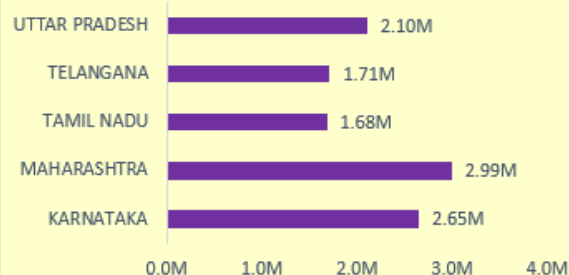
## Product Category Sales




## Channel Sales

Ajo  
Amazon  
Flipkart  
Meesho  
Myntra  
Nalli  
Others

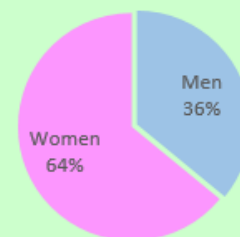
## Top 5 States Sales



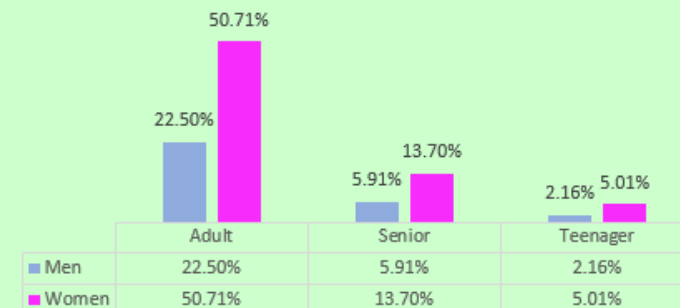
## Order Status



## Sales: Men Vs Women



## Age Group wise Orders: Men/Women



H48

	A	B	C	D	E	F	G	H	I	J	K	L	M	N	O	P	Q	R	S	T	U
1		Vrinda Store																			
2																					
3																					
4																					
5		Objectives :																			
6																					
7		Comapre the Sales and Orders using Chart																			✓
8																					
9		Which Month got the Highest Sales and Order																			✓
10																					
11		Who purchased more - Men or Women in 2022																			✓
12																					
13		What are Different Order Status in 2022																			✓
14																					
15		List Top 10 States contributing to the Sales																			✓
16																					
17		Relation b/w Age and Gender based on numbers																			✓
18																					
19		Which Channel is contributing to Maximum Sales																			✓
20																					
21		Highest Selling Category? Etc...																			✓
22																					
23																					
24																					

Objective Vrinda store Report **Vrinda Store Dataset** Category wise sales Channel sales Age wise sales Men and Women Order Status Top 5 States sa ...

Vrinda Store Data Analysis - Excel

Search

harsh kaushik

HK

File

Home

Insert

Page Layout

Formulas

Data

Review

View

Help

Power Pivot

Share

F31053

	L	M	N	O	P	Q	R	S	T	U	V
1	Category	Size	Qty	currency	Amount	ship-city	ship-state	ship-postal-cod	ship-county	B2B	
2	kurta	XXL	1	INR	376	MOHALI	PUNJAB	140301	IN	FALSE	
3	Set	L	1	INR	1449	GURUGRAM	HARYANA	122002	IN	FALSE	
4	Set	S	1	INR	453	KOLKATA	WEST BENGAL	700029	IN	FALSE	
5	Set	M	1	INR	729	THANJAVUR	TAMIL NADU	613007	IN	FALSE	
6	kurta	XXL	1	INR	544	GURUGRAM	HARYANA	122001	IN	FALSE	
7	Western Dress	XXL	1	INR	735	SANGLI MIRAJ KUPWAD	MAHARASHTRA	416436	IN	FALSE	
8	kurta	XXL	1	INR	735	BENGALURU	KARNATAKA	560029	IN	FALSE	
9	kurta	M	1	INR	435	GURUGRAM	HARYANA	122001	IN	FALSE	
10	kurta	XL	1	INR	385	BENGALURU	KARNATAKA	562149	IN	FALSE	
11	kurta	L	1	INR	771	VIJAYAWADA	ANDHRA PRADESH	520002	IN	FALSE	
12	kurta	S	1	INR	517	THIRUVANANTHAPURAM	KERALA	695018	IN	FALSE	
13	Top	M	1	INR	399	ARAKONAM	TAMIL NADU	631003	IN	FALSE	
14	Set	XL	1	INR	786	GUWAHATI	ASSAM	781017	IN	FALSE	
15	Set	M	1	INR	911	BENGALURU	KARNATAKA	562125	IN	FALSE	
16	Set	M	1	INR	967	HYDERABAD	TELANGANA	500098	IN	FALSE	
17	Top	L	1	INR	523	NEW DELHI	DELHI	110062	IN	FALSE	
18	Set	XL	1	INR	1115	Bhubaneswar	ODISHA	751022	IN	FALSE	
19	Set	XS	1	INR	563	SIROHI	RAJASTHAN	307001	IN	FALSE	
20	Western Dress	XXL	1	INR	473	MUMBAI	MAHARASHTRA	400097	IN	FALSE	
21	Set	M	1	INR	545	AMRITSAR	PUNJAB	143001	IN	FALSE	
22	Set	3XL	1	INR	1164	LUCKNOW	UTTAR PRADESH	226024	IN	FALSE	
23	Western Dress	XXL	1	INR	743	NEW DELHI	DELHI	110087	IN	FALSE	

Objective

Vrinda store Report

Vrinda Store Dataset

Category wise sales

Channel sales

Age wise sales Men and Women

Order Status

Top 5 States

sa ...

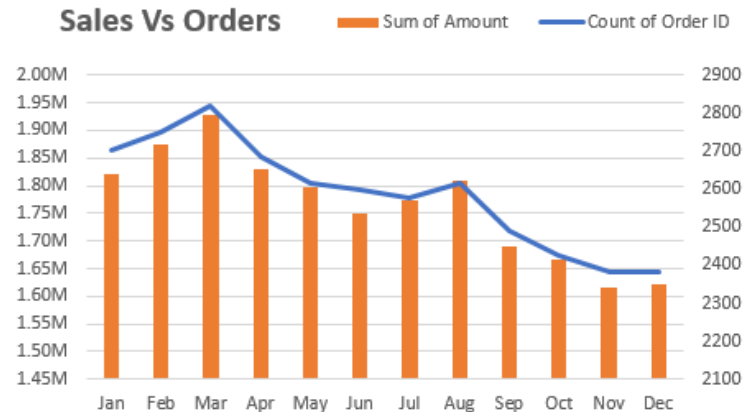
</

G3

✕ ✓ f<sub>x</sub>

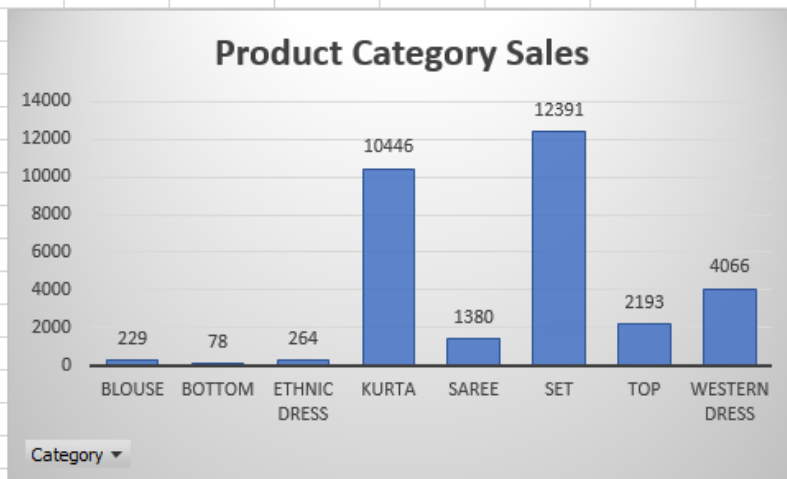
	A	B	C	D	E	F	G	H	I	J	K	L	M	N	O	P	Q	R	S	T
1																				
2																				
3	Row Labels	Count of Order ID	Sum of Amount																	
4	Jan	2702	1820601																	
5	Feb	2750	1875932																	
6	Mar	2819	1928066																	
7	Apr	2685	1829263																	
8	May	2617	1797822																	
9	Jun	2597	1750966																	
10	Jul	2579	1772300																	
11	Aug	2617	1808505																	
12	Sep	2490	1688871																	
13	Oct	2424	1666662																	
14	Nov	2383	1615356																	
15	Dec	2384	1622033																	
16																				
17																				
18																				
19																				
20																				
21																				
22																				
23																				
24																				
25																				
26																				
27																				

Sales Vs Orders



K8

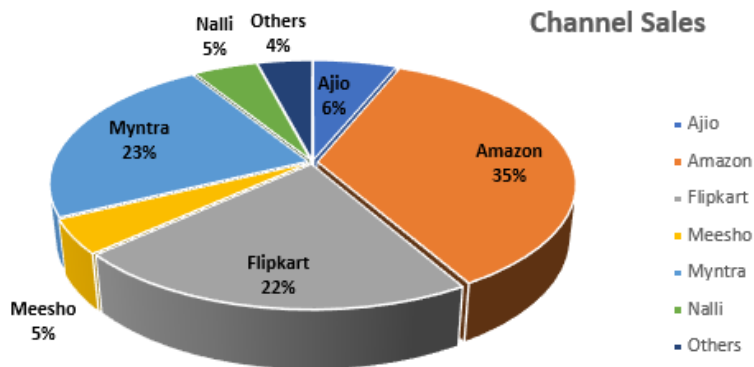
	A	B	C	D	E	F	G	H	I	J	K	L	M	N	O	P	Q	R	S
1																			
2																			
3	Row Labels	Count of Order ID																	
4	Blouse	229																	
5	Bottom	78																	
6	Ethnic Dress	264																	
7	kurta	10446																	
8	Saree	1380																	
9	Set	12391																	
10	Top	2193																	
11	Western Dress	4066																	
12	Grand Total	31047																	
13																			
14																			
15																			
16																			
17																			
18																			
19																			
20																			
21																			
22																			
23																			
24																			
25																			
26																			
27																			



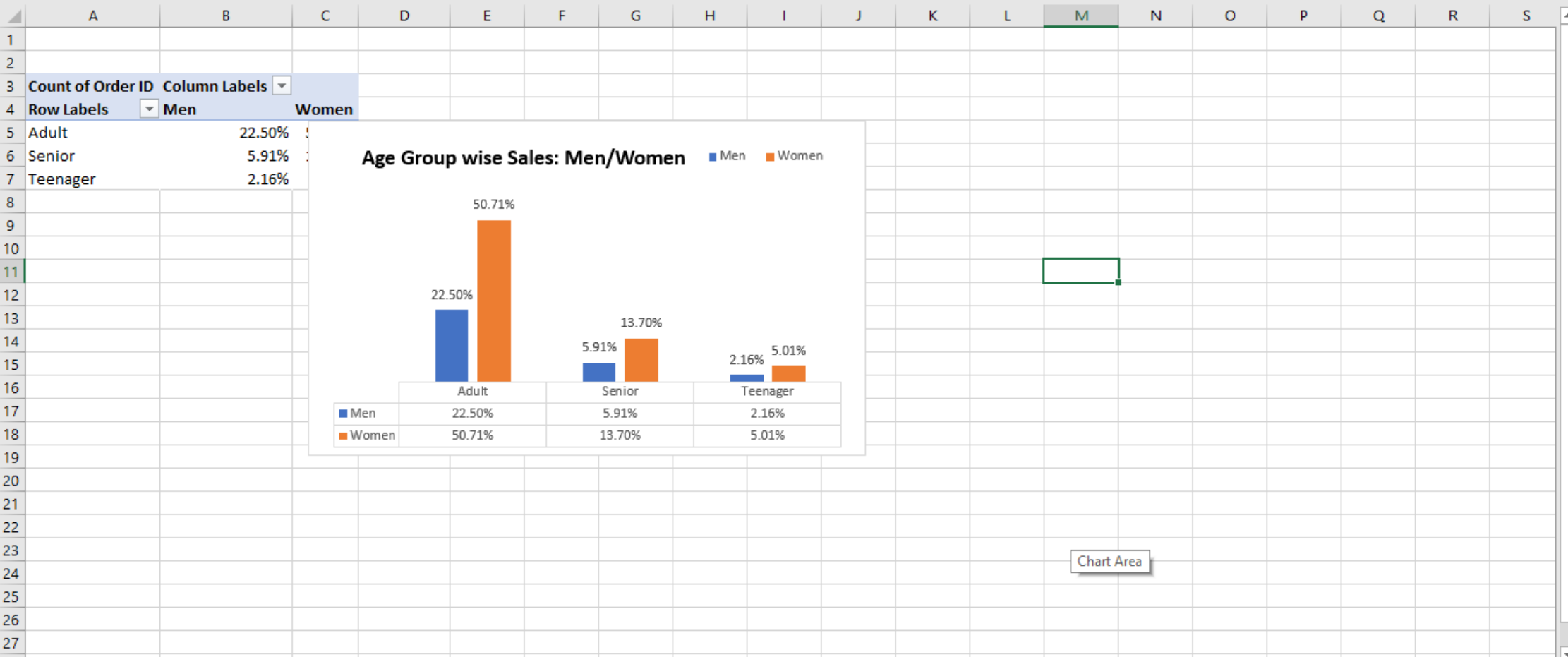
E53

✕ ✓ f<sub>x</sub>

	A	B	C	D	E	F	G	H	I	J	K	L	M	N	O	P	Q	R	S
1																			
2																			
3	Row Labels	Count of Order ID																	
4	Ajio	6.22%																	
5	Amazon	35.48%																	
6	Flipkart	21.59%																	
7	Meesho	4.50%																	
8	Myntra	23.36%																	
9	Nalli	4.78%																	
10	Others	4.06%																	
11																			
12																			
13																			
14																			
15																			
16																			
17																			
18																			
19																			
20																			
21																			
22																			
23																			
24																			
25																			
26																			
27																			



M11

✕ ✓ f<sub>x</sub>



File

Home

Insert

Page Layout

Formulas

Data

Review

View

Help

Power Pivot

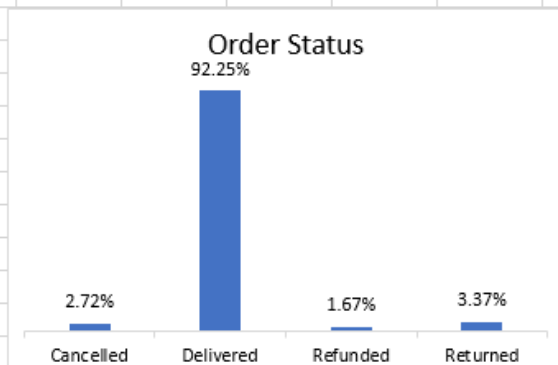
PivotTable Analyze

Design

Share

B4 2.71845911038104%

	A	B	C	D	E	F	G	H	I	J	K	L	M	N	O	P	Q	R	S
1																			
2																			
3	Row Labels	Count of Order ID																	
4	Cancelled	2.72%																	
5	Delivered	92.25%																	
6	Refunded	1.67%																	
7	Returned	3.37%																	
8																			
9																			
10																			
11																			
12																			
13																			
14																			
15																			
16																			
17																			
18																			
19																			
20																			
21																			
22																			
23																			
24																			
25																			
26																			
27																			



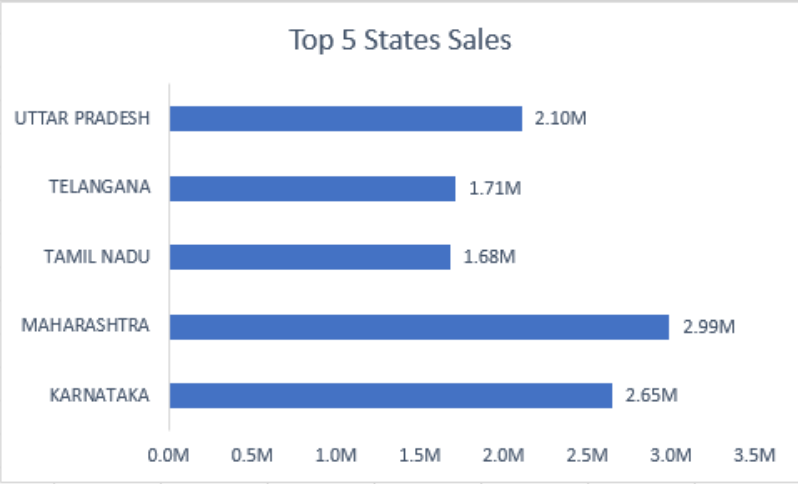
F42

✕

✓

*fx*

	A	B	C	D	E	F	G	H	I	J	K	L	M	N	O	P	Q	R	S
1																			
2																			
3	Row Labels	Sum of Amount																	
4	KARNATAKA	2646358																	
5	MAHARASHTRA	2990221																	
6	TAMIL NADU	1678877																	
7	TELANGANA	1712439																	
8	UTTAR PRADESH	2104659																	
9																			
10																			
11																			
12																			
13																			
14																			
15																			
16																			
17																			
18																			
19																			
20																			
21																			
22																			
23																			
24																			
25																			
26																			
27																			



$\times$	$\checkmark$	$f_x$
----------	--------------	-------

T

Women	13562773
-------	----------

64%