

# Confetti Effect GUI

## 目录

Import Confetti Effect GUI Package.....	2
How to Confetti Effect GUI add to Scene?.....	2
More question?.....	3

Confetti Effect GUI Version: V1.0

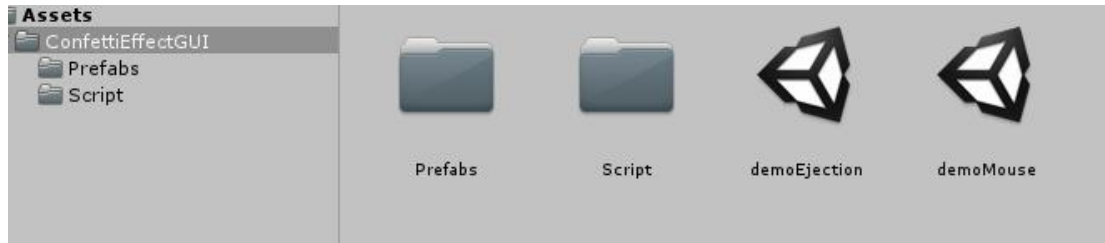
<http://www.maything.com>

Thank you very much for purchasing this package.

This guide will tell you how to use Confetti Effect GUI!

## Import Confetti Effect GUI Package

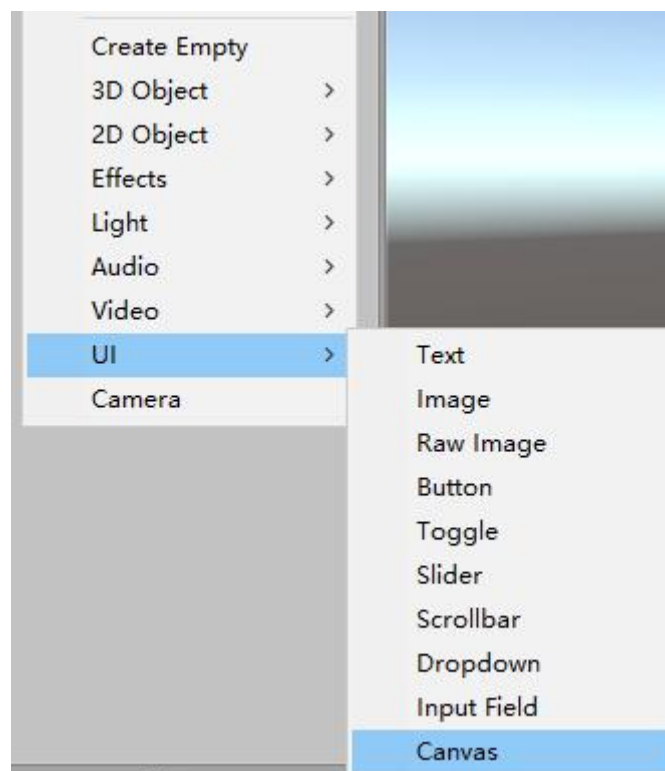
First you need import Confetti Effect GUI package for your project! You can see:



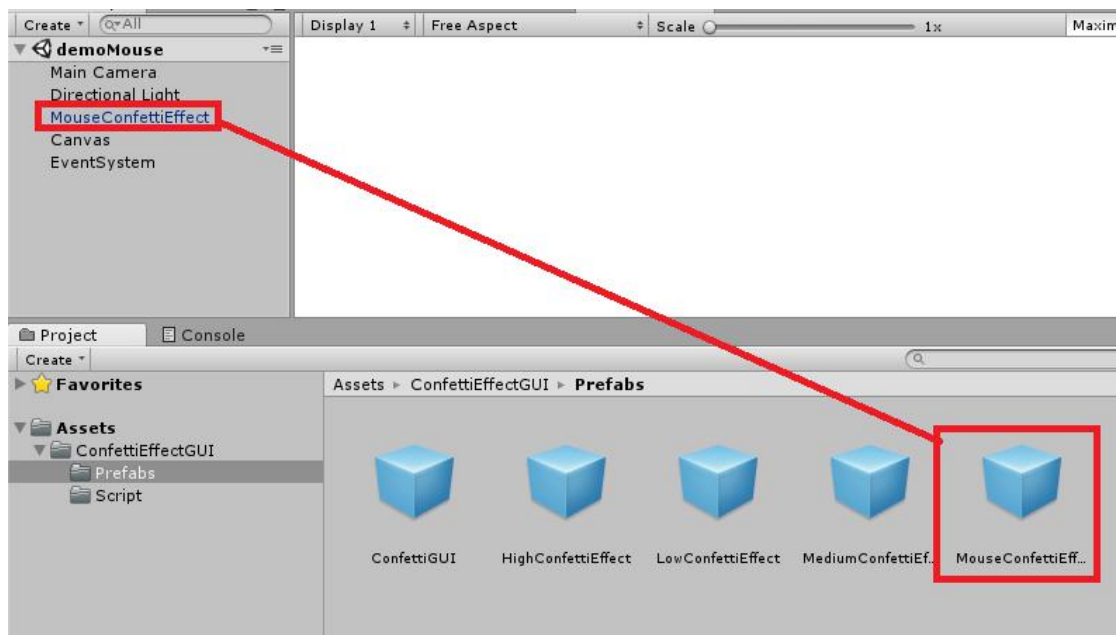
And now you can use Confetti Effect GUI!

## How to Confetti Effect GUI add to Scene?

- You need add UI Canvas on your scene node:



- Drag “MouseConfettiEffect” Prefab on your scene node!



- Set “Canvas GUI” to Canvas!
- Click run!

## More question?

If you have more problems in the process of using.You can content me.

My E-mail: [winspy1929@qq.com](mailto:winspy1929@qq.com)