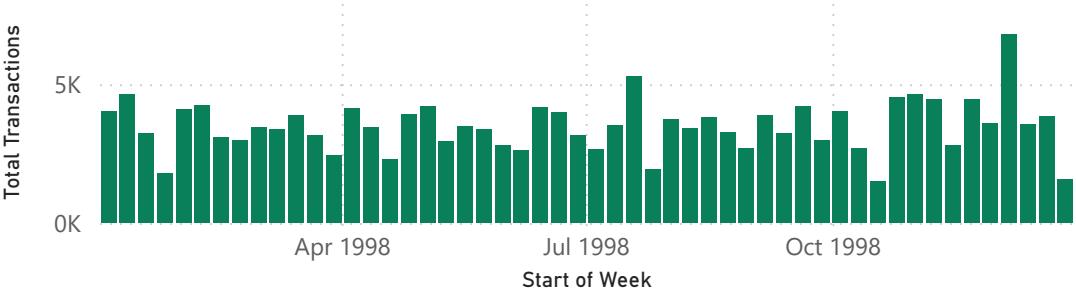




Top 30 Product Brand

product_brand	Total Transactions	Total Profit	Return Ratio
Blue Label	2,462	\$9,973.11	0.92%
Pleasant	2,550	\$10,133.45	0.92%
Carlson	2,550	\$10,493.22	0.98%
Landslide	3,247	\$10,581.59	0.98%
Hilltop	2,431	\$10,752.59	1.11%
Bravo	2,465	\$10,944.32	0.81%
PigTail	3,442	\$11,513.09	1.03%
CDR	3,057	\$11,988.04	1.11%
Plato	3,332	\$12,667.10	1.07%
BBB Best	3,496	\$12,912.83	0.81%
Golden	3,527	\$13,174.04	0.89%
Super	3,592	\$13,760.49	0.95%
Sunset	3,924	\$13,935.13	1.04%
Total	112,433	\$449,019.61	1.00%



1/4/1998

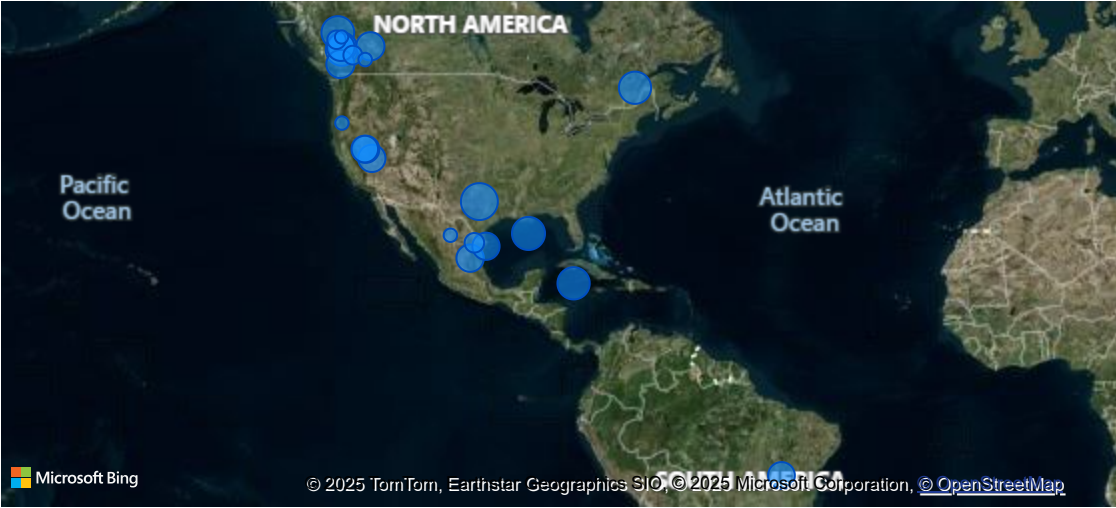


12/31/1998

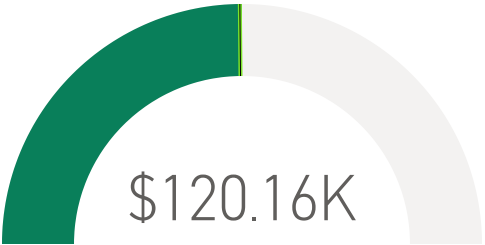


⚠ This visual type is being retired soon. Upgrade now to avoid errors.

Upgrade



Revenue vs. Target



\$0.00K

\$240.32K

● Mexico ... ● Mexico ... ● Canada ... ▶



Current Month Transactions

18,325✓

Goal: (Blank) (+Infinity%)

Current Month Profit

\$71.68K✓

Goal: 67.87K (+5.61%)

Current Month Transactions

496!

Goal: 482 (-2.9%)

Select all

Canada

Mexico

USA