


# Personal Finance Tracker

Dashboard

Spreadsheet



Finance

Jan

Feb

Mar

Apr

M...

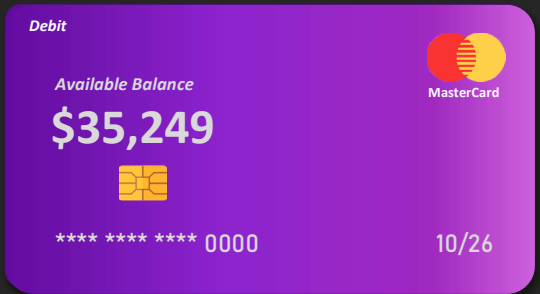
Jun

Jul

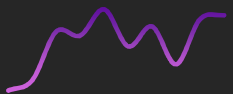
Aug

Sep

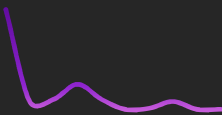
Oct



Spending  
**\$30,191**




Income  
**\$65,440**



## Income Sources

	Data with Decision	\$50,000
	Youtube	\$10,940
	Teachables	\$4,500

Data with  
Decision  
76%



YouTube  
17%

Teachable  
7%

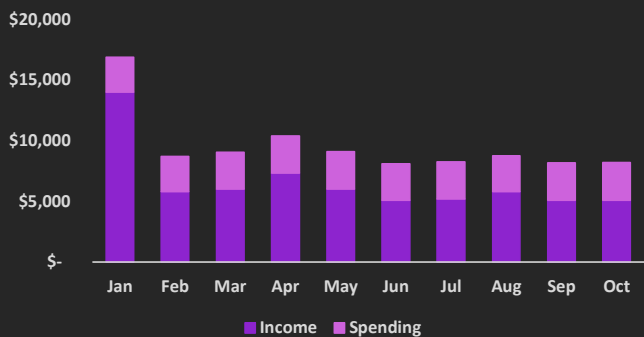
## Top Spending

	Rent	\$9,000
	Groceries	\$6,454
	Clothing	\$4,304
	Entertainment	\$1,813
	Cash Loan	\$1,500

## Monthly Trends Income and Spending

**\$900**  
Max Spending

**\$5,000**  
Max Income



## Weekly Trends Income and Spending

