



SALES DISTRIBUTION DASHBOARD

Month

Jan	Feb	Mar	Apr
May	Jun	Jul	Aug
Sep	Oct	Nov	Dec

TOTAL SALES

\$984,571

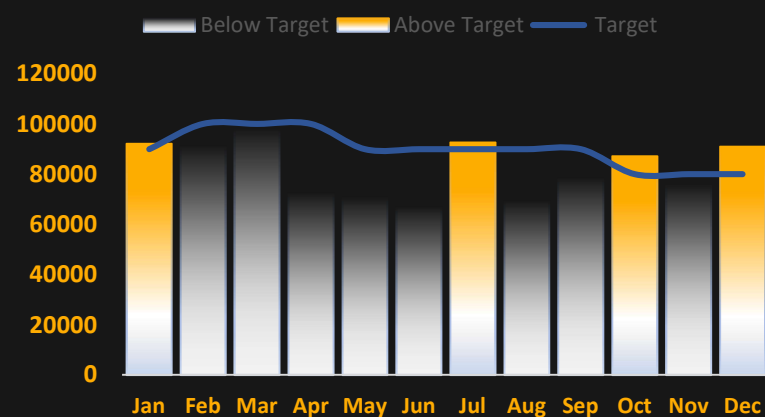
TOP 3 CUSTOMERS

- 1 Customer33
60,929
- 2 Customer22
45,113
- 3 Customer23
43,063

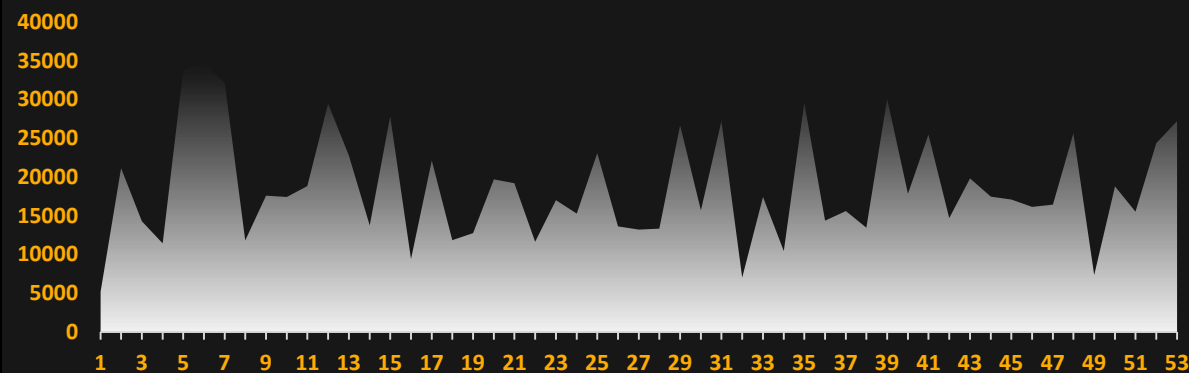
Region

Central
East
Export
North
Northeast
South
Western

MONTHLY (Target vs Actual)



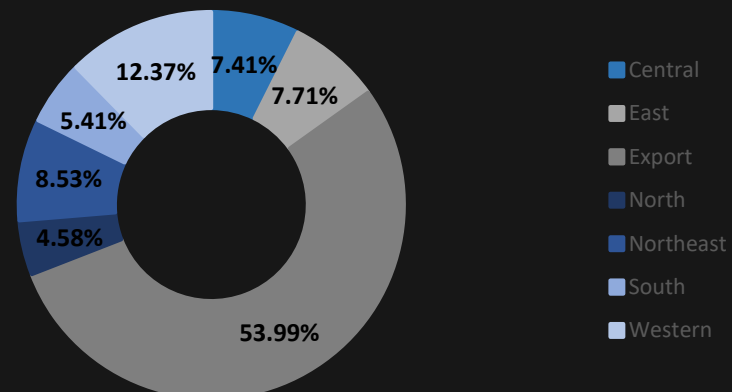
WEEKLY



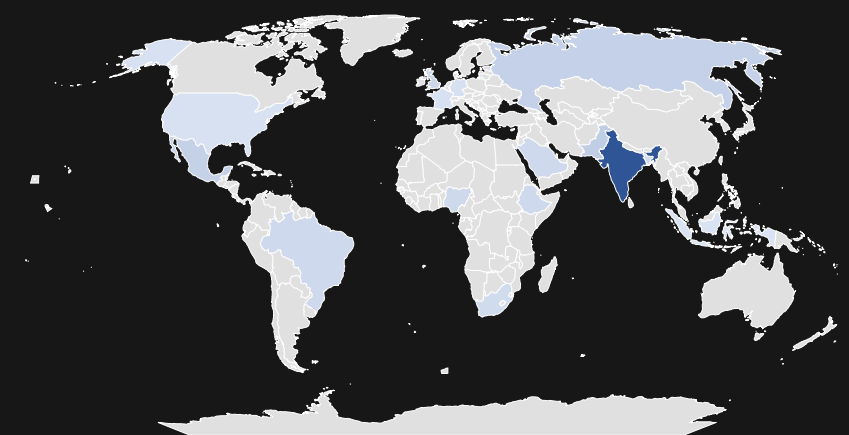
TOP 10 PRODUCTS

Product30	57,969
Product41	57,554
Product24	49,599
Product19	41,580
Product22	41,055
Product32	40,883
Product21	39,660
Product05	38,591
Product42	38,232
Product10	34,992

REGION



COUNTRY



Powered by Bing
© Australian Bureau of Statistics, GeoNames, Microsoft, Navinfo, Open Places, OpenStreetMap, TomTom, Zenrin

Series1

8394.32

452995.44