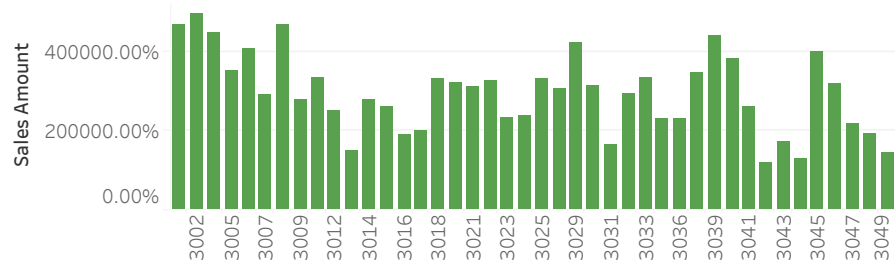


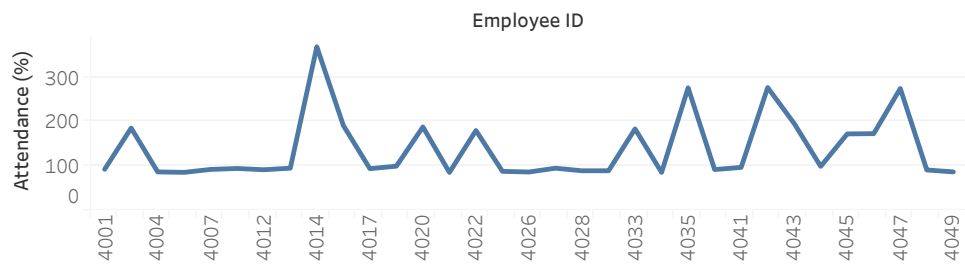
Shoplight Dashboard for Analytics and KPI's



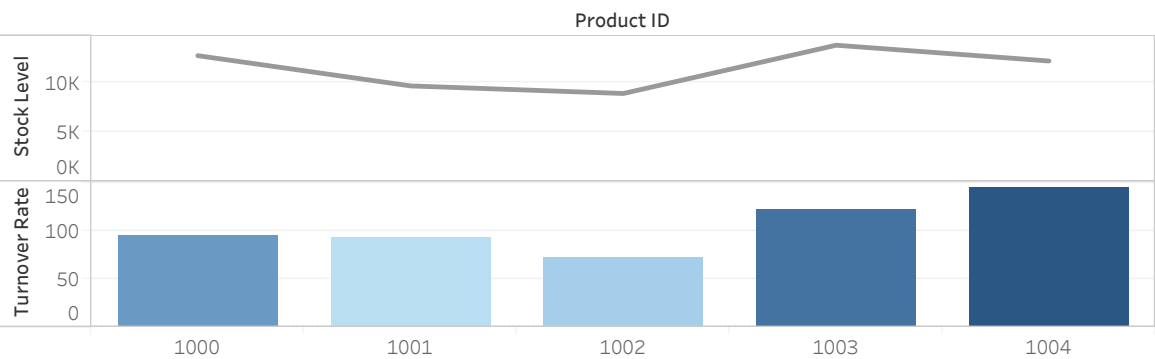
purchase of a customer



employee attendance



KPI's by inventory



sales data

Customer ID	Count of Sa..	Sales Amou..	Turnover R..	Units Prod..
Null	0		526	8,699
3001	1	466700.00%		249
3002	1	494400.00%		
3003	1	446500.00%		
3005	1	349400.00%		
3006	3	406400.00%		103
3007	3	291033.33%		82
3008	1	467900.00%		
3009	2	278750.00%		
3011	2	335450.00%		249

sales

