

# Credit Card Customer Report

Total Revenue

55.4M

Total Interest

7.9M

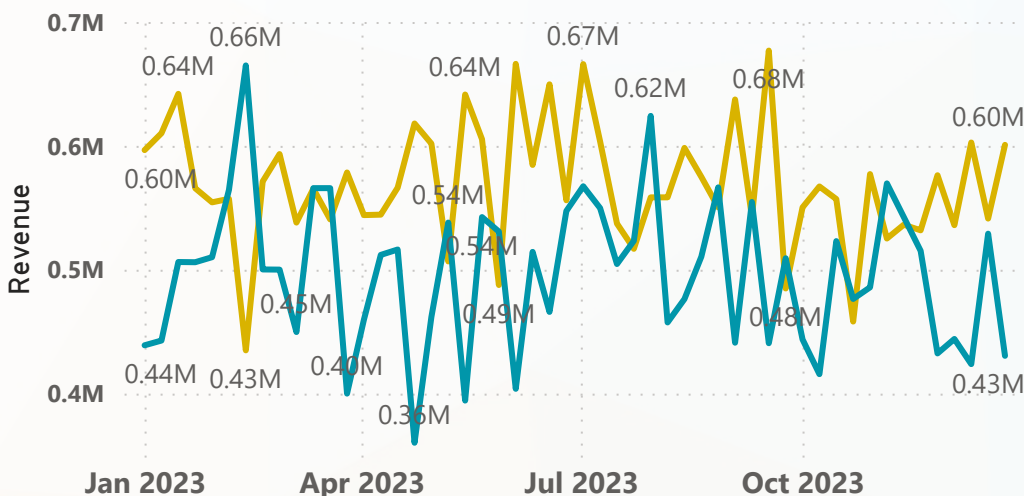
Total Income

577M

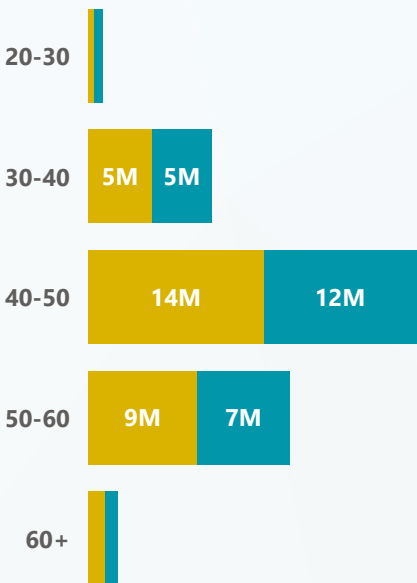
CSS

3.19

Revenue vs Gender



Age Group



F

29.6M

M

25.8M

Week\_Start\_Date

All

Low

Mid

High

Platinum

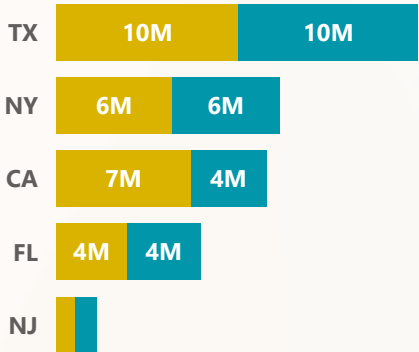
Gold

Silver


Blue

| Customer_Job | Revenue       | Sum of Total_Trans_Amt | Sum of Income |
|--------------|---------------|------------------------|---------------|
| Selfemployed | 1,39,89,258.0 | 11224983               | 7,54,35,370   |
| Businessman  | 1,06,38,013.0 | 8595931                | 18,72,92,178  |
| Blue-collar  | 86,71,904.0   | 6994023                | 7,24,63,375   |
| Govt         | 85,07,474.0   | 6830372                | 8,88,56,996   |
| White-collar | 83,23,136.0   | 6713203                | 10,41,40,130  |
| Retirees     | 52,81,088.0   | 4241670                | 4,87,34,360   |
| Total        | 5,54,10,873.0 | 44600182               | 57,69,22,409  |

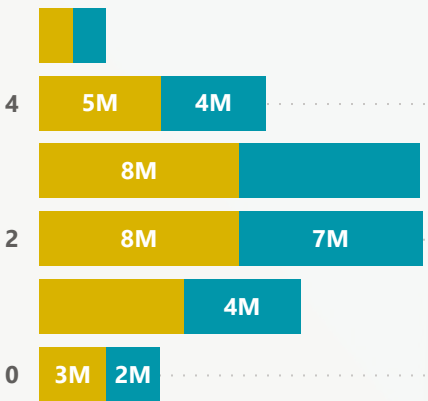
Top 5 States



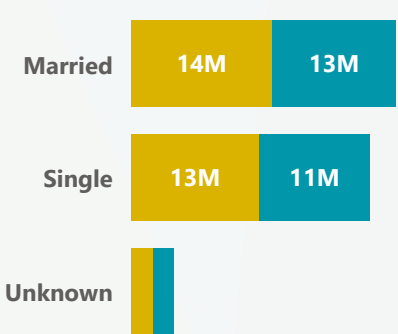
Salary Group



Dependent Count



Marital Status



Education Level

