



# REPORT FINANCEIRO

APRENDENDO NA PRÁTICA COM FORMAÇÃO POWER BI ANALYST

» Explorar análise



# Sales Report



Selecione a data

01/09/2013



01/12/2014



118,73 Mi

Total de Vendas

1,13 Mi

Unidades Vendidas

9,21 Mi

Soma de Discounts

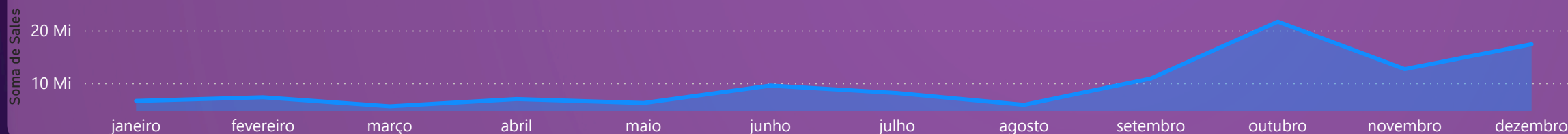
9,21 Mi

Soma de Discounts

101,83 Mi

Soma de COGS

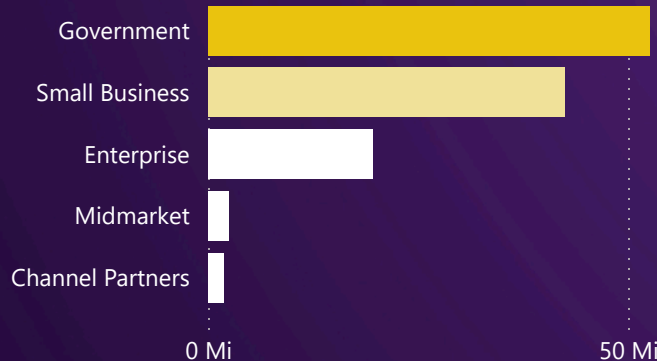
## Vendas por Período



## Vendas x Segmento

Bar Chart

Pie Chart



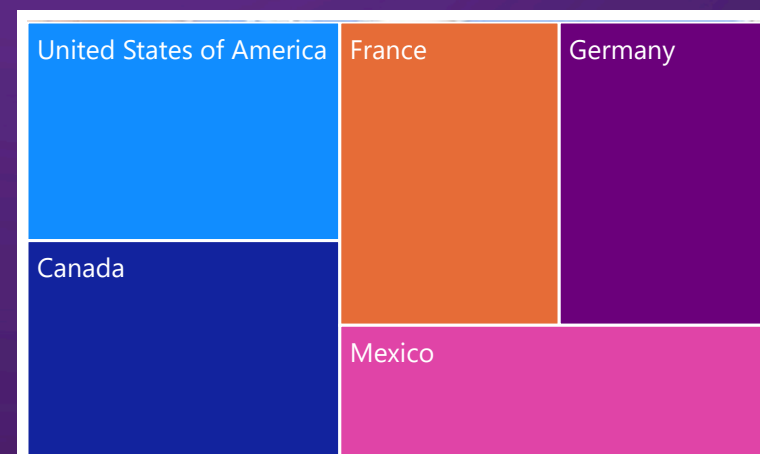
## Vendas por Produto

Somatório 13,82 Mi 33,01 Mi



Tremap...

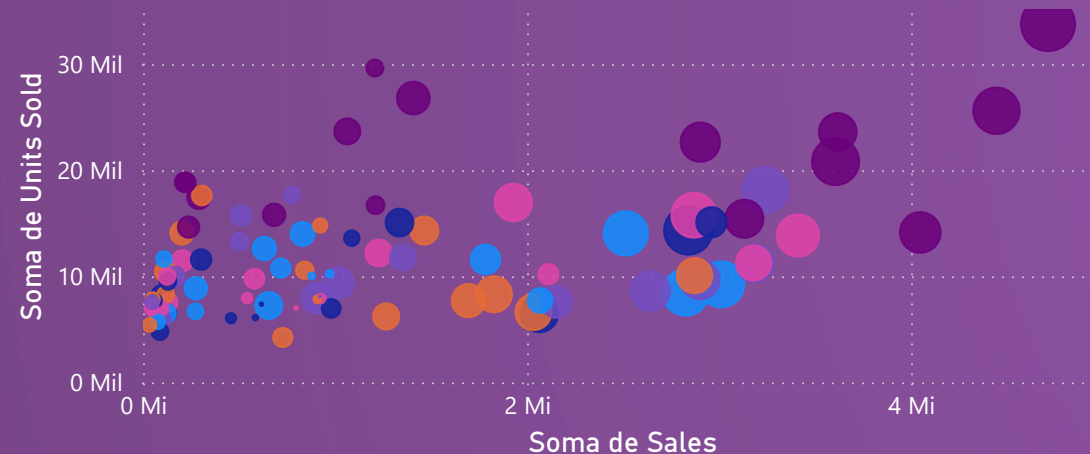
Map Chart



# Detalhes Top 3 produtos e países

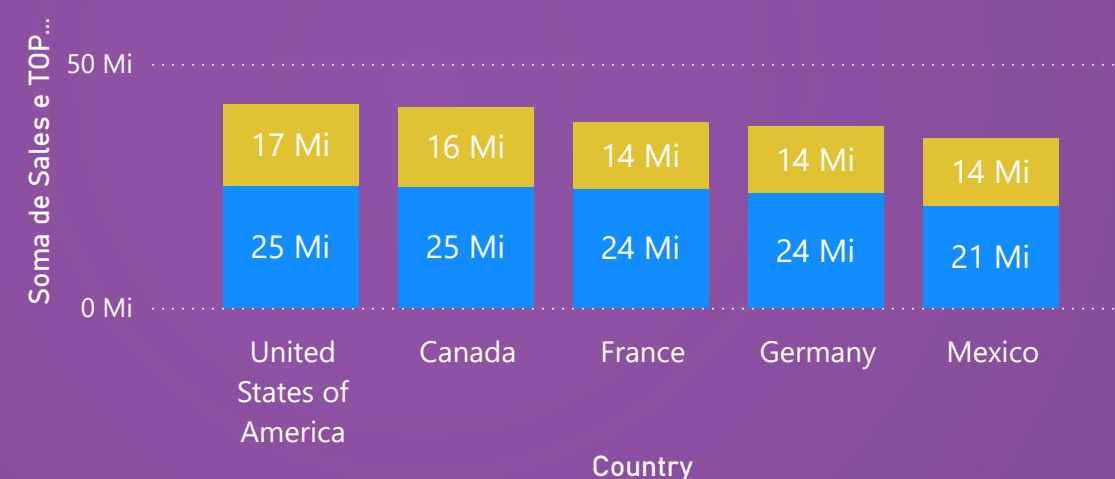
Soma de Sales, Soma de Units Sold e Soma de Profit por Date e Product

Product Amarilla Carretera Montana Paseo Velo VTT



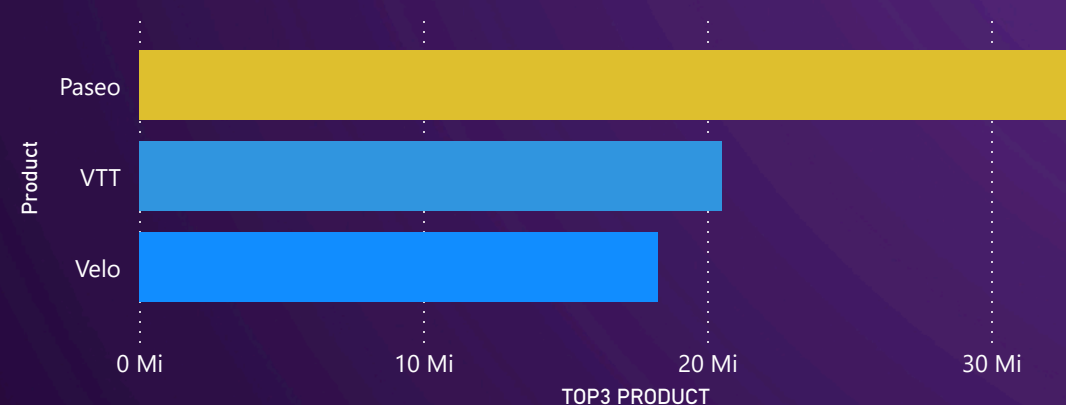
Soma de Sales e TOP3 PRODUCT por Country

Soma de Sales TOP3 PRODUCT



TOP3 PRODUCT por Product

TOP3 PRODUCT 18,25 Mi 33,01 Mi



Trimestre	2013	2014	Total
Trim 1		2.632.442,94	2.632.442,94
Trim 2		3.232.378,45	3.232.378,45
Trim 3	763.603,03	2.738.064,34	3.501.667,37
Trim 4	3.114.861,48	4.412.352,02	7.527.213,50
Total	3.878.464,51	13.015.237,75	16.893.702,26

# Análise de unidades vendidas

118,73 Mi

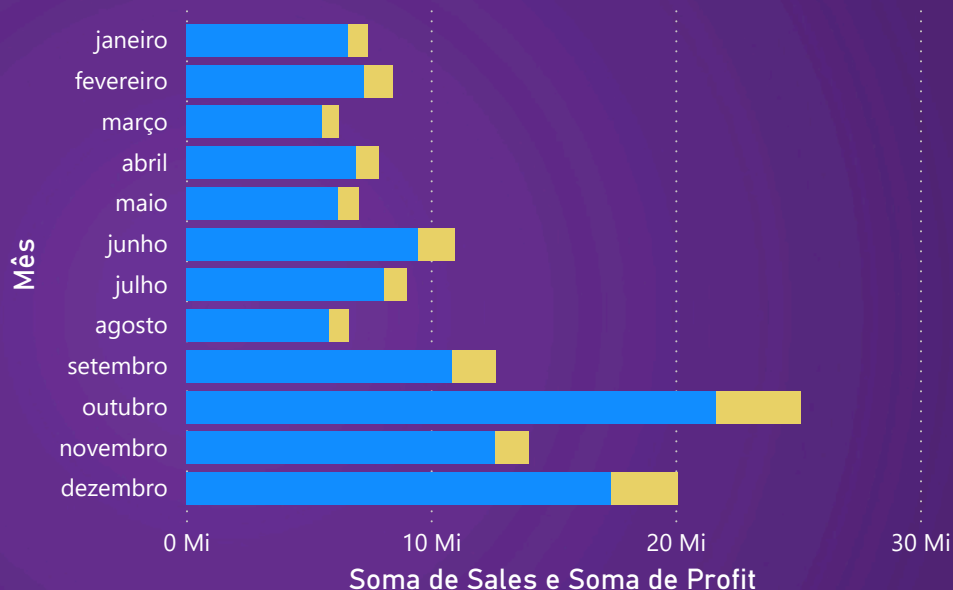
Soma de Sales

4,49 Mil

Máximo sold


## Soma de Sales e Soma de Profit por Mês

● Soma de Sales ● Soma de Profit



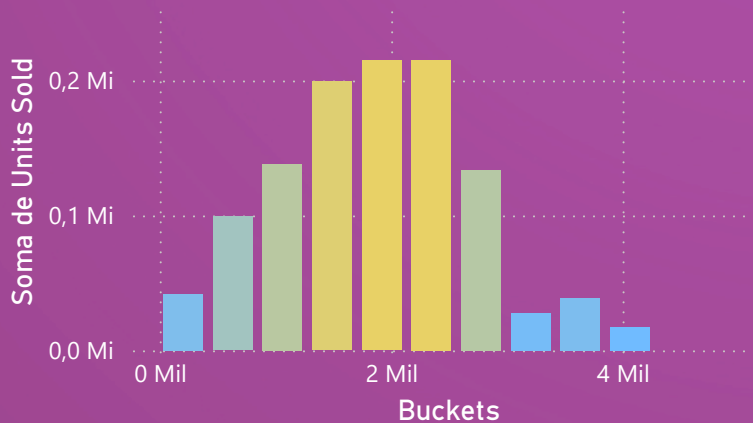
## Soma de Sales por Country

Máximo sold 2,99 Mil 4,49 Mil



## Soma de Units Sold por Buckets

Soma de Units Sold 0,02 Mi 0,22 Mi



## Soma de Units Sold e Soma de Sales por Mês

● Soma de Units Sold ● Soma de Sales

