



KMEL

Erick Jiménez Dominguez

6° Grupo A

Análisis y diseño de sistemas de software

05/02/2025

Ejercicio 1. Titulo.

```
<!DOCTYPE html>
<html lang="en">
<head>
  <meta charset="UTF-8">
  
  <h1>Universidad Critobal colon</h1>
  <h2 id="menu">Evaluacion Parcial</h2>
</head>
<body>
  <ol reversed>
    <li>Flow</li>
    <li>La semilla de la higuera sagrada</li>
    <li>Emilia Perez</li>
    <li>La chica de la aguja</li>
    <li>Aun estoy aqui</li>
  </ol>
  <h2>Rango de Edades y Datos</h2>
  <table border="1">
    <tr>
      <th>Rango de Edades</th>
      <th>Mujeres</th>
      <th>Hombres</th>
      <th>Promedio General</th>
    </tr>
    <tr>
      <th>Estatura, Peso</th>
      <th>Estatura, Peso</th>
      <th>Estatura, Peso</th>
      <th>Estatura, Peso</th>
    </tr>
    <tr>
      <td>5-10</td>
      <td>0.9, 35</td>
      <td>1.1, 38</td>
      <td>1.0, 36.5</td>
    </tr>
    <tr>
      <td>11-15</td>
      <td>0.98, 40</td>
      <td>1.6, 65</td>
      <td>1.3, 52.5</td>
    </tr>
    <tr>
      <td>21-30</td>
      <td>1.50, 45</td>
      <td>1.72, 70</td>
      <td>1.61, 57.5</td>
    </tr>
    <tr>
      <td>31-35</td>
      <td>1.60, 50</td>
      <td>1.7, 75</td>
      <td>1.65, 62.5</td>
    </tr>
    <tr>
      <td>35-40</td>
      <td>1.67, 64</td>
      <td>1.73, 78</td>
      <td>1.7, 71</td>
    </tr>
    <tr>
      <td></td>
      <td>1.62, 60</td>
      <td>1.71, 80</td>
      <td>1.68, 70</td>
    </tr>
  </table>
</body>
</html>
```

Preview of ExamenPt1.html

UNIVERSIDAD CRISTÓBAL COLÓN

Universidad Critobal colon

Evaluacion Parcial

- Flow
- La semilla de la higuera sagrada
- Emilia Perez
- La chica de la aguja
- Aun estoy aqui

Rango de Edades y Datos

Rango de Edades	Mujeres	Hombres	Promedio General
	Estatura, Peso	Estatura, Peso	Estatura, Peso
5-10	0.9, 35	1.1, 38	1.0, 36.5
11-15	0.98, 40	1.6, 65	1.3, 52.5
21-30	1.50, 45	1.72, 70	1.61, 57.5
31-35	1.60, 50	1.7, 75	1.65, 62.5
35-40	1.67, 64	1.73, 78	1.7, 71
	1.62, 60	1.71, 80	1.68, 70

Ejercicio 2. Logotipo

```
<!DOCTYPE html>
<html lang="en">
<head>
  <meta charset="UTF-8">
  
  <h1>Universidad Critobal colon</h1>
  <h2 id="menu">Evaluacion Parcial</h2>
</head>
<body>
  <ol reversed>
    <li>Flow</li>
    <li>La semilla de la higuera sagrada</li>
    <li>Emilia Perez</li>
    <li>La chica de la aguja</li>
    <li>Aun estoy aqui</li>
  </ol>
  <h2>Rango de Edades y Datos</h2>
  <table border="1">
    <tr>
      <th>Rango de Edades</th>
      <th>Mujeres</th>
      <th>Hombres</th>
      <th>Promedio General</th>
    </tr>
    <tr>
      <th>Estatura, Peso</th>
      <th>Estatura, Peso</th>
      <th>Estatura, Peso</th>
      <th>Estatura, Peso</th>
    </tr>
    <tr>
      <td>5-10</td>
      <td>0.9, 35</td>
      <td>1.1, 38</td>
      <td>1.0, 36.5</td>
    </tr>
    <tr>
      <td>11-15</td>
      <td>0.98, 40</td>
      <td>1.6, 65</td>
      <td>1.3, 52.5</td>
    </tr>
    <tr>
      <td>21-30</td>
      <td>1.50, 45</td>
      <td>1.72, 70</td>
      <td>1.61, 57.5</td>
    </tr>
    <tr>
      <td>31-35</td>
      <td>1.60, 50</td>
      <td>1.7, 75</td>
      <td>1.65, 62.5</td>
    </tr>
    <tr>
      <td>35-40</td>
      <td>1.67, 64</td>
      <td>1.73, 78</td>
      <td>1.7, 71</td>
    </tr>
    <tr>
      <td></td>
      <td>1.62, 60</td>
      <td>1.71, 80</td>
      <td>1.68, 70</td>
    </tr>
  </table>
</body>
</html>
```

Preview of ExamenPt1.html

UNIVERSIDAD CRISTÓBAL COLÓN

Universidad Critobal colon

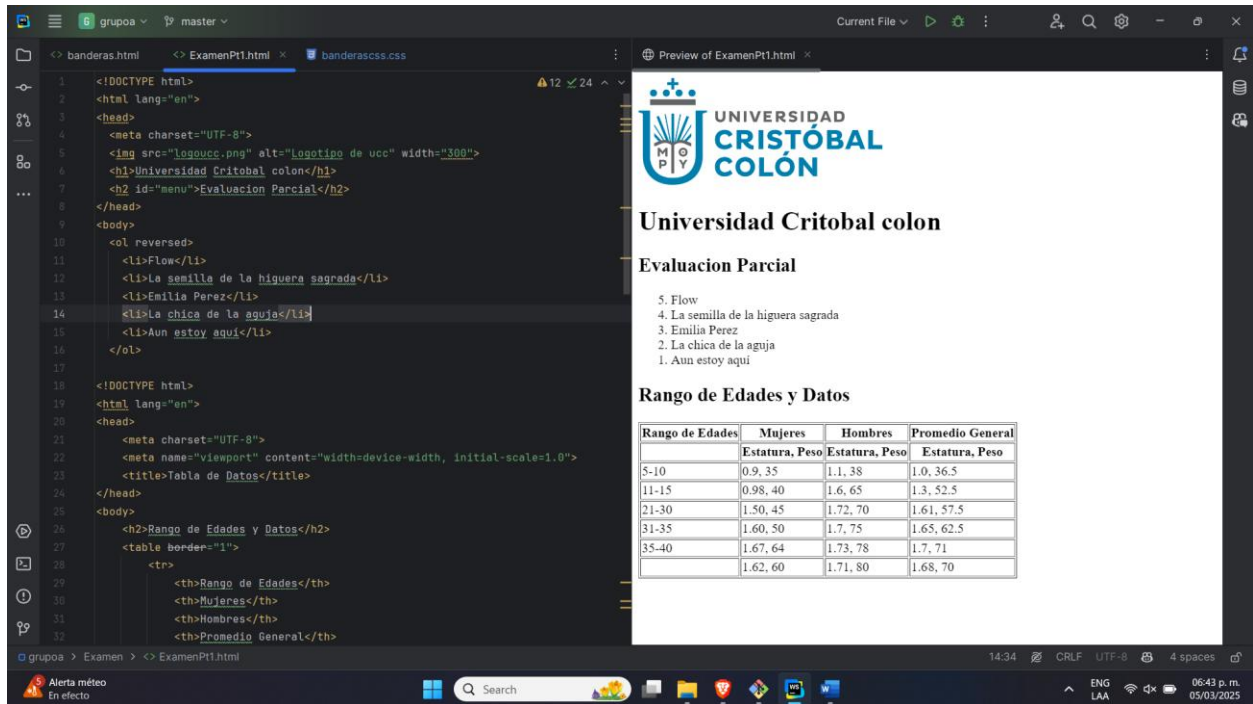
Evaluacion Parcial

- Flow
- La semilla de la higuera sagrada
- Emilia Perez
- La chica de la aguja
- Aun estoy aqui

Rango de Edades y Datos

Rango de Edades	Mujeres	Hombres	Promedio General
	Estatura, Peso	Estatura, Peso	Estatura, Peso
5-10	0.9, 35	1.1, 38	1.0, 36.5
11-15	0.98, 40	1.6, 65	1.3, 52.5
21-30	1.50, 45	1.72, 70	1.61, 57.5
31-35	1.60, 50	1.7, 75	1.65, 62.5
35-40	1.67, 64	1.73, 78	1.7, 71
	1.62, 60	1.71, 80	1.68, 70

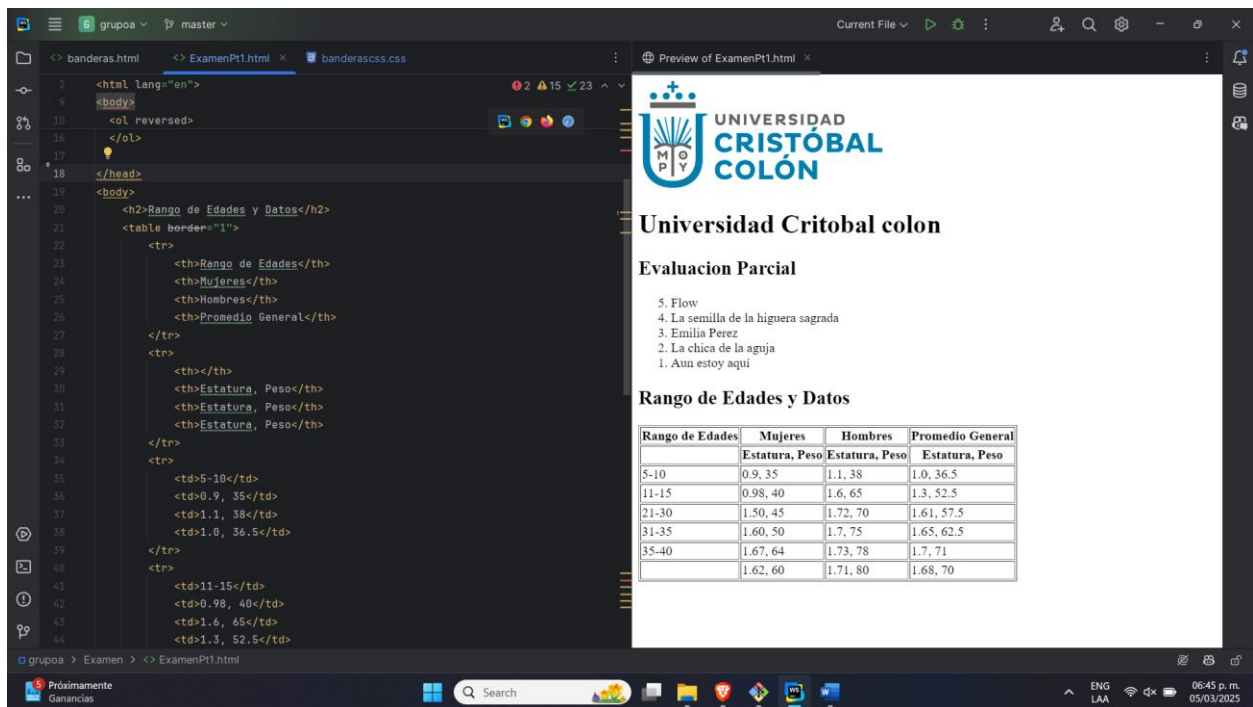
Ejercicio 3. Lista



```
1 <!DOCTYPE html>
2 <html lang="en">
3 <head>
4   <meta charset="UTF-8">
5   
6   <h1>Universidad Cristobal colon</h1>
7   <h2 id="menu">Evaluacion Parcial</h2>
8 </head>
9 <body>
10  <ol reversed>
11    <li>Flow</li>
12    <li>La semilla de la higuera sagrada</li>
13    <li>Emilia Perez</li>
14    <li>La chica de la aguja</li>
15    <li>Aun estoy aqui</li>
16  </ol>
17
18 <!DOCTYPE html>
19 <html lang="en">
20 <head>
21   <meta charset="UTF-8">
22   <meta name="viewport" content="width=device-width, initial-scale=1.0">
23   <title>Tabla de Datos</title>
24 </head>
25 <body>
26   <h2>Rango de Edades y Datos</h2>
27   <table border="1">
28     <tr>
29       <th>Rango de Edades</th>
30       <th>Mujeres</th>
31       <th>Hombres</th>
32       <th>Promedio General</th>
```

Rango de Edades	Mujeres	Hombres	Promedio General
	Estatura, Peso	Estatura, Peso	Estatura, Peso
5-10	0.9, 35	1.1, 38	1.0, 36.5
11-15	0.98, 40	1.6, 65	1.3, 52.5
21-30	1.50, 45	1.72, 70	1.61, 57.5
31-35	1.60, 50	1.7, 75	1.65, 62.5
35-40	1.67, 64	1.73, 78	1.7, 71
	1.62, 60	1.71, 80	1.68, 70

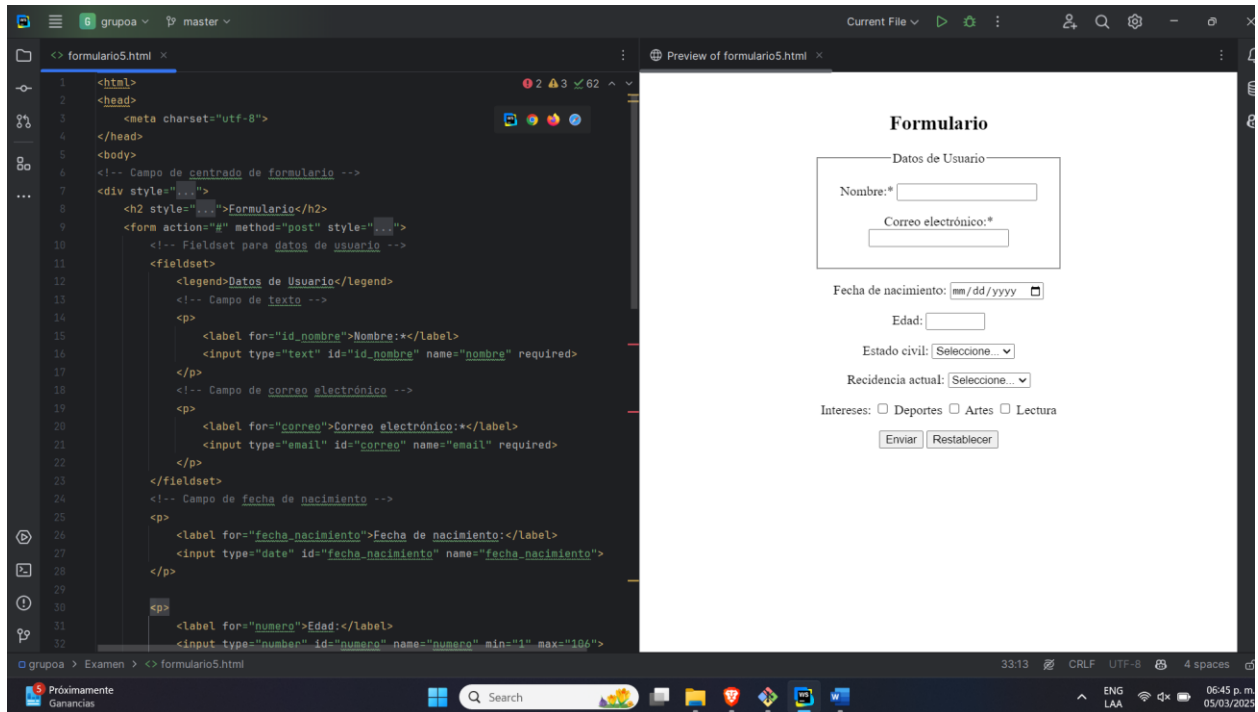
Ejercicio 4.



```
2 <html lang="en">
9 <body>
10  <ol reversed>
11    <li>Flow</li>
12    <li>La semilla de la higuera sagrada</li>
13    <li>Emilia Perez</li>
14    <li>La chica de la aguja</li>
15    <li>Aun estoy aqui</li>
16  </ol>
17
18 </head>
19 <body>
20   <h2>Rango de Edades y Datos</h2>
21   <table border="1">
22     <tr>
23       <th>Rango de Edades</th>
24       <th>Mujeres</th>
25       <th>Hombres</th>
26       <th>Promedio General</th>
27     </tr>
28     <tr>
29       <th></th>
30       <th>Estatura, Peso</th>
31       <th>Estatura, Peso</th>
32       <th>Estatura, Peso</th>
33     </tr>
34     <tr>
35       <td>5-10</td>
36       <td>0.9, 35</td>
37       <td>1.1, 38</td>
38       <td>1.0, 36.5</td>
39     </tr>
40     <tr>
41       <td>11-15</td>
42       <td>0.98, 40</td>
43       <td>1.6, 65</td>
44       <td>1.3, 52.5</td>
```

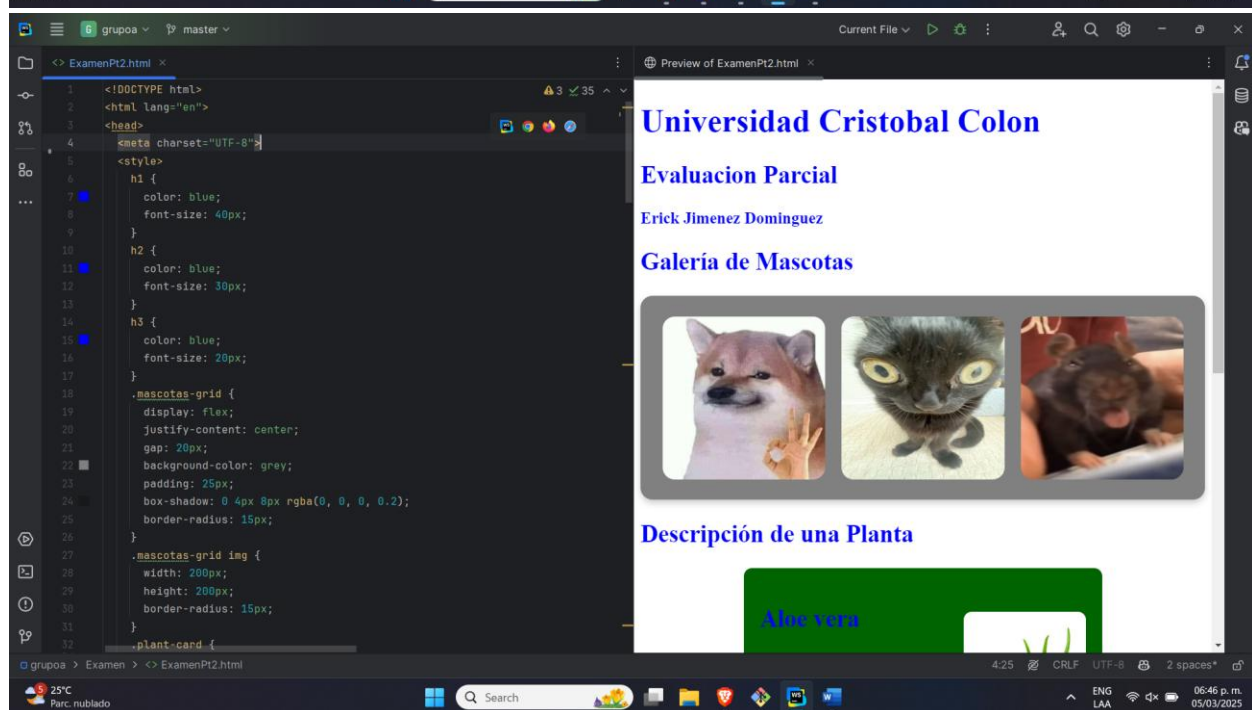
Rango de Edades	Mujeres	Hombres	Promedio General
	Estatura, Peso	Estatura, Peso	Estatura, Peso
5-10	0.9, 35	1.1, 38	1.0, 36.5
11-15	0.98, 40	1.6, 65	1.3, 52.5
21-30	1.50, 45	1.72, 70	1.61, 57.5
31-35	1.60, 50	1.7, 75	1.65, 62.5
35-40	1.67, 64	1.73, 78	1.7, 71
	1.62, 60	1.71, 80	1.68, 70

Ejercicio 5. Formulario

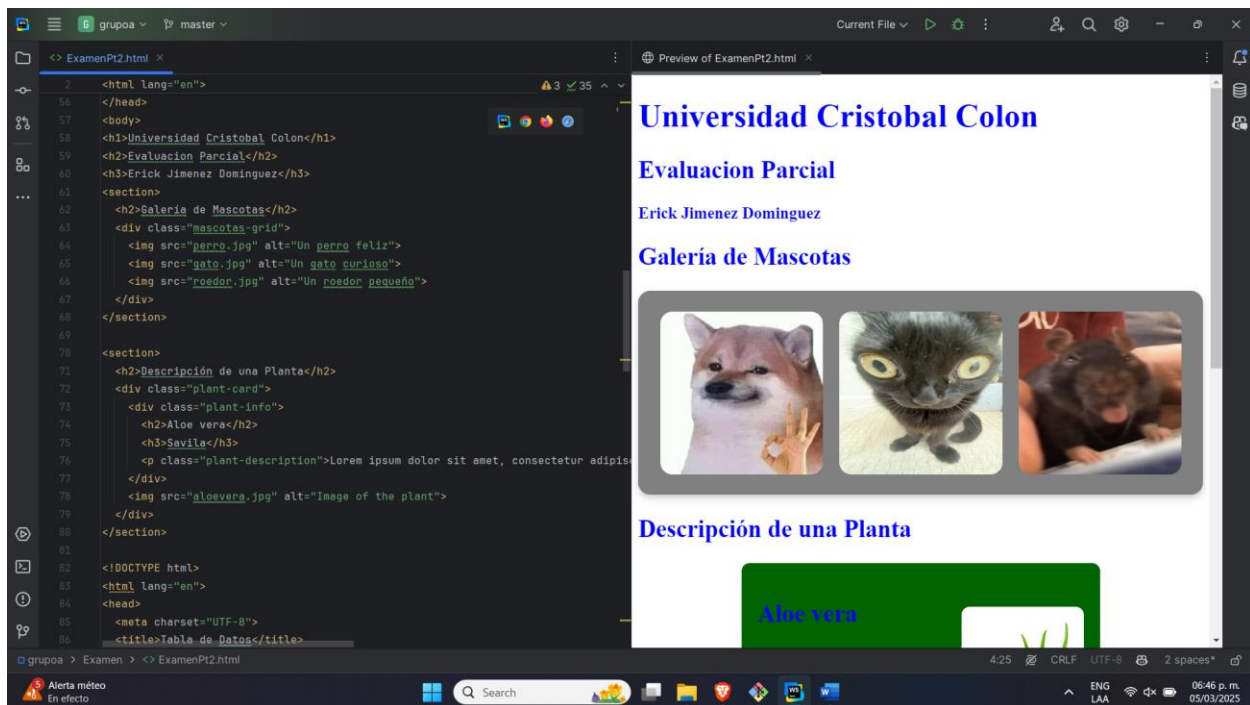


Parte 2

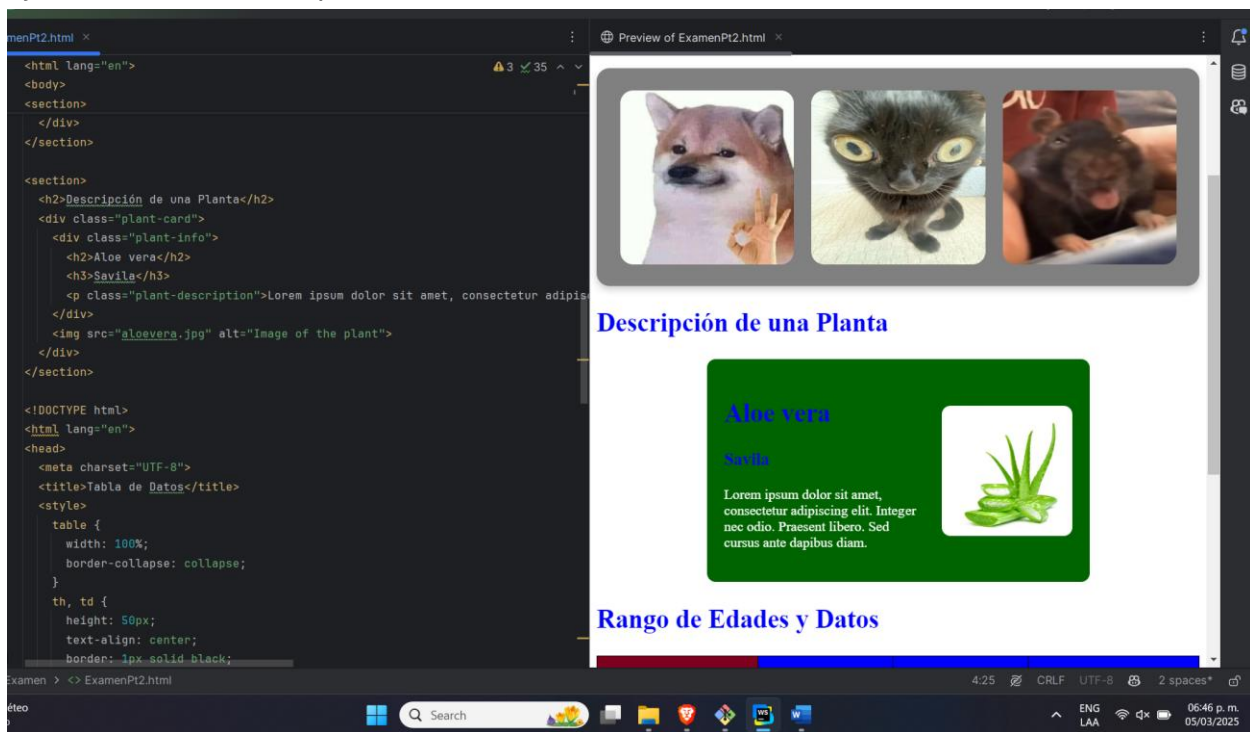
Ejercicio 1. Titulo css



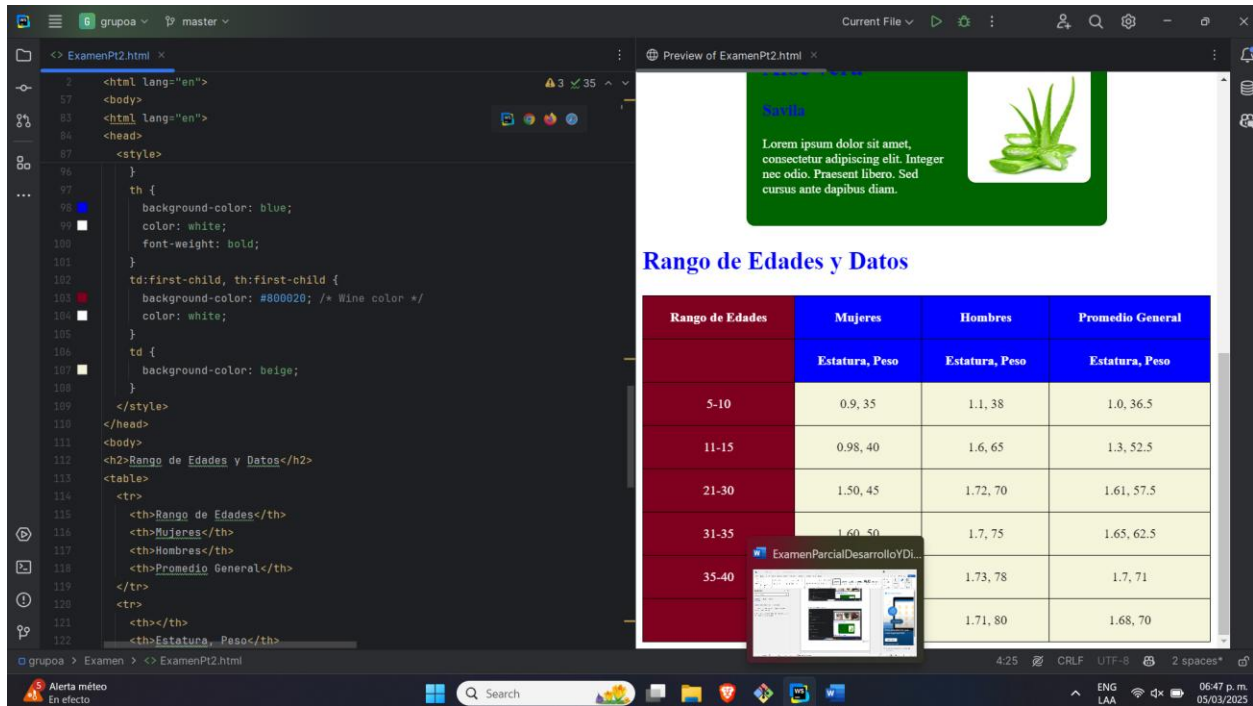
Ejercicio 2. Imágenes css



Ejercicio 3. Cosa de la planta



Ejercicio 4. Modificación de la tabla.



The screenshot shows a code editor with two panels. The left panel displays the HTML and CSS code for a web page. The right panel shows the preview of the page, which includes a green header with a plant image and a table titled "Rango de Edades y Datos".

HTML Code (ExamenPt2.html):

```
<html lang="en">
<body>
<html lang="en">
<head>
<style>
th {
background-color: blue;
color: white;
font-weight: bold;
}
td:first-child, th:first-child {
background-color: #800020; /* Wine color */
color: white;
}
td {
background-color: beige;
}
</style>
</head>
<body>
<h2>Rango de Edades y Datos</h2>
<table>
<tr>
<th>Rango de Edades</th>
<th>Mujeres</th>
<th>Hombres</th>
<th>Promedio General</th>
</tr>
<tr>
<th></th>
<th>Estatura, Peso</th>
<th>Estatura, Peso</th>
<th>Estatura, Peso</th>
</tr>
<tr>
<td>5-10</td>
<td>0.9, 35</td>
<td>1.1, 38</td>
<td>1.0, 36.5</td>
</tr>
<tr>
<td>11-15</td>
<td>0.98, 40</td>
<td>1.6, 65</td>
<td>1.3, 52.5</td>
</tr>
<tr>
<td>21-30</td>
<td>1.50, 45</td>
<td>1.72, 70</td>
<td>1.61, 57.5</td>
</tr>
<tr>
<td>31-35</td>
<td>1.60, 50</td>
<td>1.7, 75</td>
<td>1.65, 62.5</td>
</tr>
<tr>
<td>35-40</td>
<td></td>
<td>1.73, 78</td>
<td>1.7, 71</td>
</tr>
<tr>
<td></td>
<td></td>
<td>1.71, 80</td>
<td>1.68, 70</td>
</tr>
</table>
</body>
</html>
```

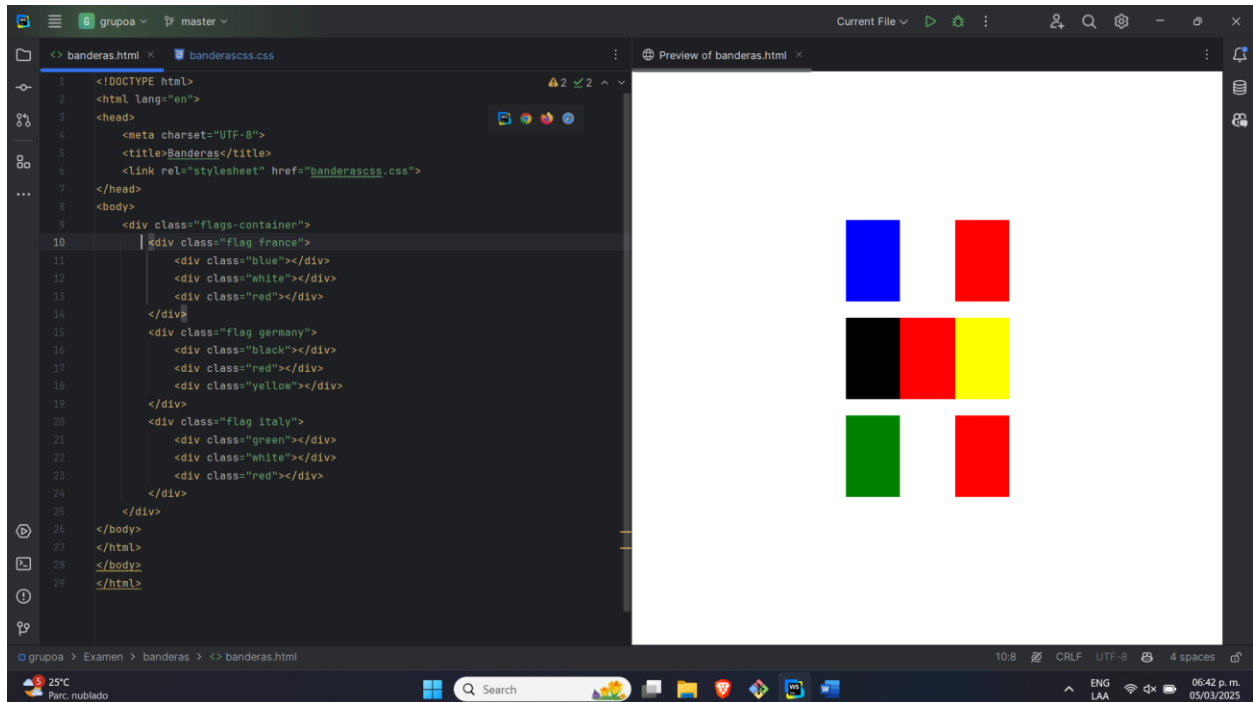
CSS Code:

```
th {
background-color: blue;
color: white;
font-weight: bold;
}
td:first-child, th:first-child {
background-color: #800020; /* Wine color */
color: white;
}
td {
background-color: beige;
}
```

Table Data:

Rango de Edades	Mujeres	Hombres	Promedio General
	Estatura, Peso	Estatura, Peso	Estatura, Peso
5-10	0.9, 35	1.1, 38	1.0, 36.5
11-15	0.98, 40	1.6, 65	1.3, 52.5
21-30	1.50, 45	1.72, 70	1.61, 57.5
31-35	1.60, 50	1.7, 75	1.65, 62.5
35-40		1.73, 78	1.7, 71
		1.71, 80	1.68, 70

Ejercicio 5. Banderas:



The screenshot shows a code editor with two panels. The left panel displays the HTML and CSS code for a web page. The right panel shows the preview of the page, which displays three flags: France, Germany, and Italy.

HTML Code (banderas.html):

```
<!DOCTYPE html>
<html lang="en">
<head>
<meta charset="UTF-8">
<title>Banderas</title>
<link rel="stylesheet" href="banderascss.css">
</head>
<body>
<div class="flags-container">
<div class="flag france">
<div class="blue"></div>
<div class="white"></div>
<div class="red"></div>
</div>
<div class="flag germany">
<div class="black"></div>
<div class="red"></div>
<div class="yellow"></div>
</div>
<div class="flag italy">
<div class="green"></div>
<div class="white"></div>
<div class="red"></div>
</div>
</div>
</body>
</html>
```

CSS Code (banderascss.css):

```
.flag-france .blue { background-color: blue; width: 33px; height: 33px; }
.flag-france .white { background-color: white; width: 33px; height: 33px; }
.flag-france .red { background-color: red; width: 33px; height: 33px; }

.flag-germany .black { background-color: black; width: 33px; height: 33px; }
.flag-germany .red { background-color: red; width: 33px; height: 33px; }
.flag-germany .yellow { background-color: yellow; width: 33px; height: 33px; }

.flag-italy .green { background-color: green; width: 33px; height: 33px; }
.flag-italy .white { background-color: white; width: 33px; height: 33px; }
.flag-italy .red { background-color: red; width: 33px; height: 33px; }
```

Flags Displayed:

- France: Blue, White, Red
- Germany: Black, Red, Yellow
- Italy: Green, White, Red

