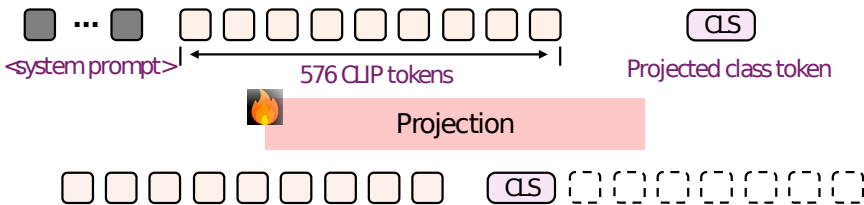


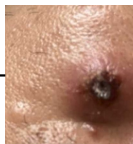


Next-token Generation: Yes or No

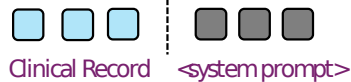
## LLM Decoder



Skin Lesion Image



**Visual Modality**



**Clinical Record from Patient**

**Skin Color Fitzpatrick Scale:** (0, 1, 2, 3, 4, 5, 6) ->

**Body Part:** {Unknown, Hand/finger/wrist, Foot/toe/ankle, ...}

**Mpox development stage:**  
...

**Language Modality**