



# Passengers Dashboard

238K

Total\_Passengers

426K

Total\_trips

177K

New\_Passengers

61K

Repeat\_Passengers

177K

New\_Trips

249K

Repeated\_Trips

month\_name

April

February

January

June

March

May

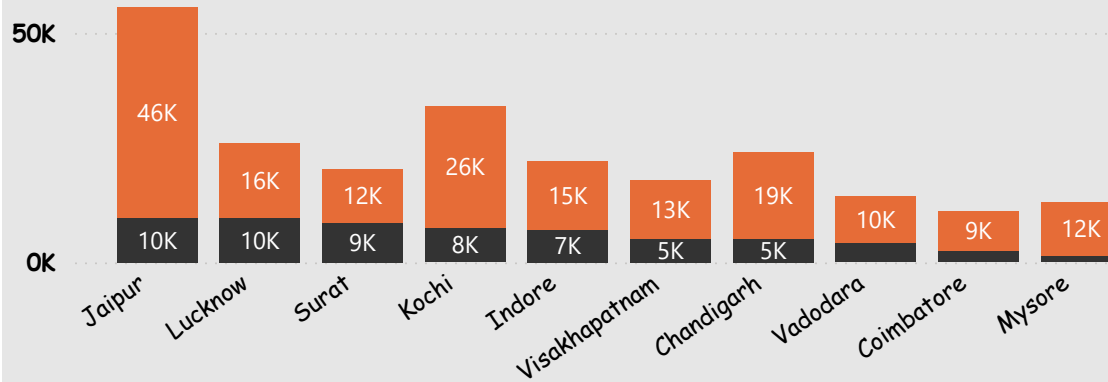
Passengers

Revenue

Target

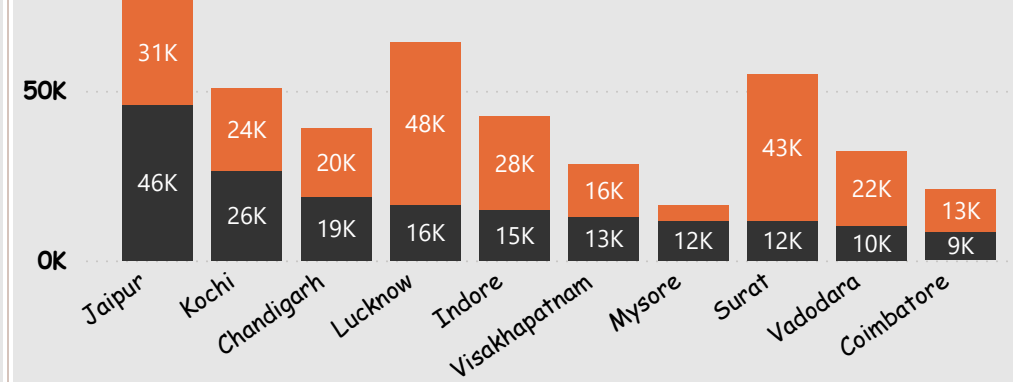
Repeat\_Passengers vs New\_Trips by City

● Repeat\_Passengers ● New\_Trips

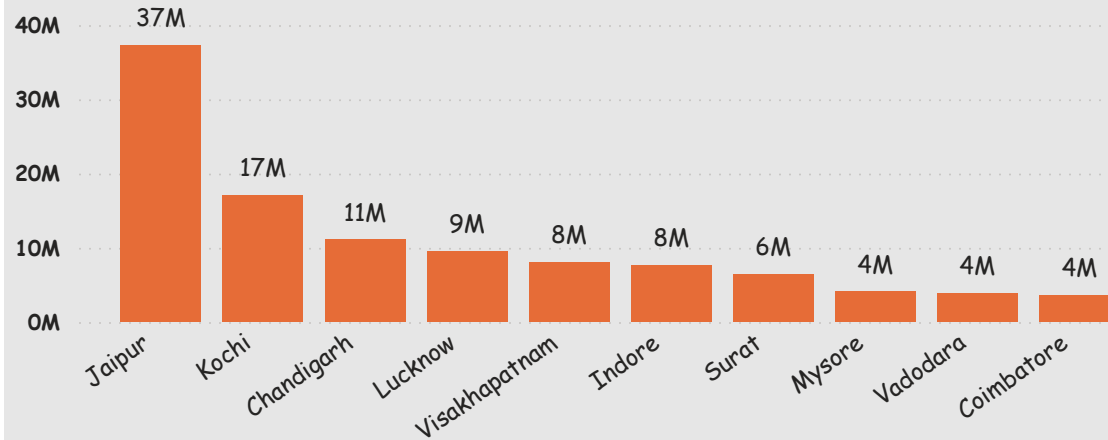


New\_Passengers and Repeated\_Trips by City

● New\_Passengers ● Repeated\_Trips

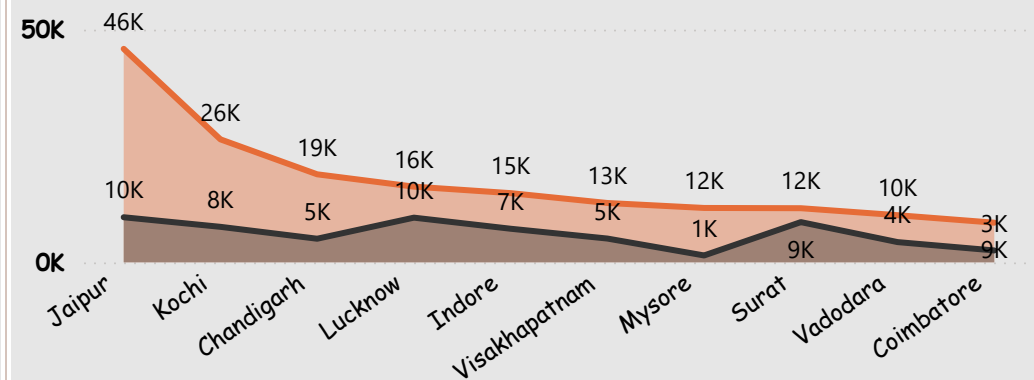


Revenue by city\_name



New\_Passengers and Repeat\_Passengers by City

● New\_Passengers ● Repeat\_Passengers





# Revenue Dashboard

254.02

Avg\_fare\_per\_Trip

238K

Total\_Passengers

16.54%

Revenue\_Growth\_Rate

108M

Revenue

426K

Total\_trips

month\_name

April

February

January

June

March

May

Passengers

Revenue

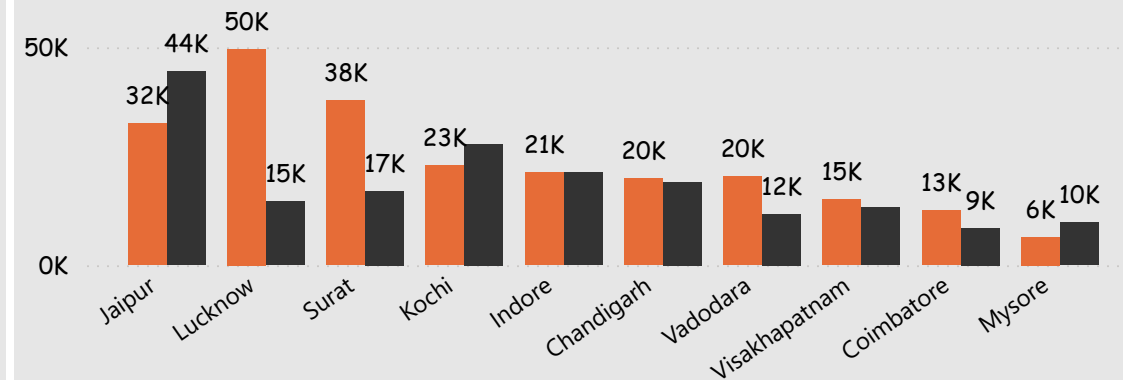
Target

Revenue by Region

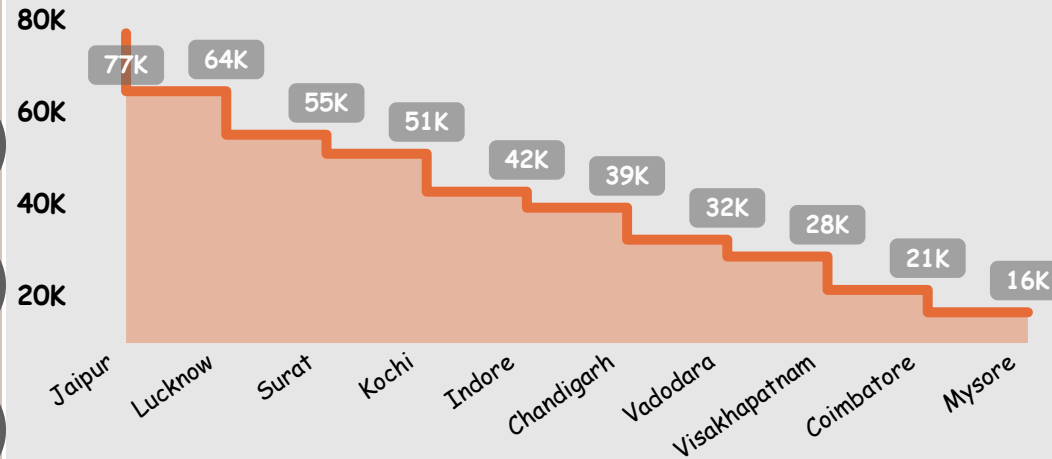


Total trips by city name and day type

day\_type ● Weekday ● Weekend

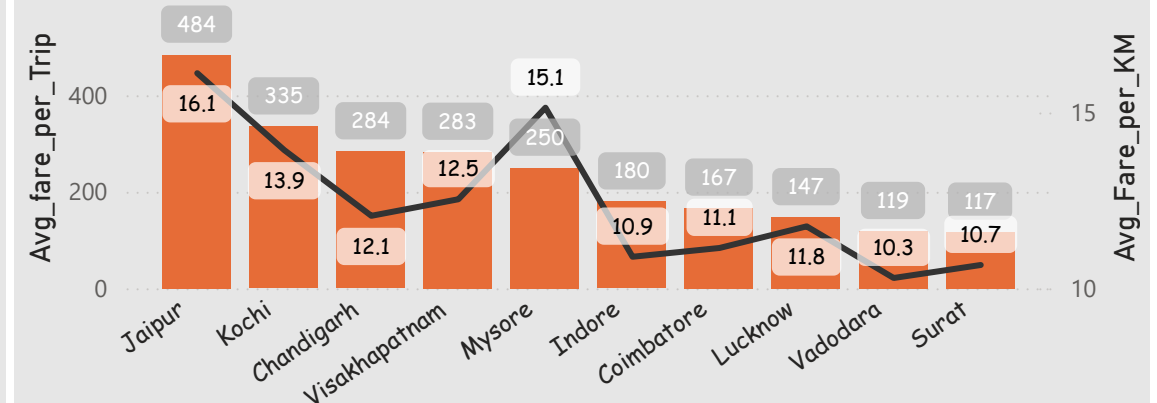


Total trips by city name



Avg fare per Trip and Avg Fare per KM by cityname

● Avg\_fare\_per\_Trip ● Avg\_Fare\_per\_KM



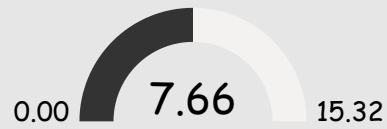


# Passengers Dashboard

Avg\_Drive\_Rating



Avg\_Pass\_Rating



99.28%

Trip\_Target\_Ach\_%

95.62%

New\_Pass\_Target\_Achi\_%

96.06%

Avg\_Pass\_Rating\_Tar\_Achi\_%

month\_name

Trip Target vs Actual by city name

New Passenger Target vs Actual by city name

Rating Target vs Actual by city name

April

Jaipur

9K

February

Mysore

3K

January

Kochi

1K

June

Coimbatore

OK

March

Chandigarh

OK

May

Visakhapatnam

OK

Passengers

Indore

-1K

Revenue

Surat

-2K

Target

Vadodara

-5K

Lucknow

-8K

-10K

OK

10K

Surat

1.1K

Coimbatore

1.0K

Indore

0.8K

Lucknow

0.7K

Vadodara

0.2K

Mysore

-0.3K

Kochi

-0.6K

Visakhapatnam

-0.8K

Chandigarh

-2.1K

Jaipur

-8.1K

-5K

OK

Jaipur

0.3

Mysore

0.2

Kochi

0.0

Chandigarh

0.0

Visakhapatnam

-0.1

Indore

-0.2

Coimbatore

-0.4

Surat

-0.6

Lucknow

-0.8

Vadodara

-0.9

-1

0

1