

# Adventure Works - 2017 Dashboard

#Orders

31K

Total Freight

\$3.2M

#Order Details

121K

Total Due

\$123.2M

Total Tax

\$10.2M

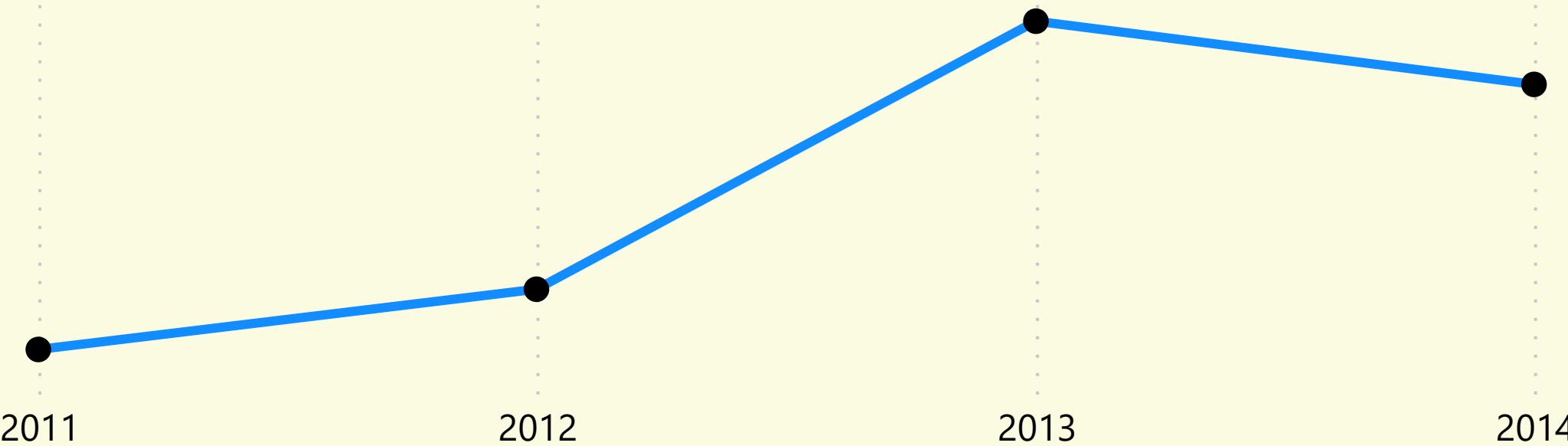
Subtotal Amounts

\$109.8M

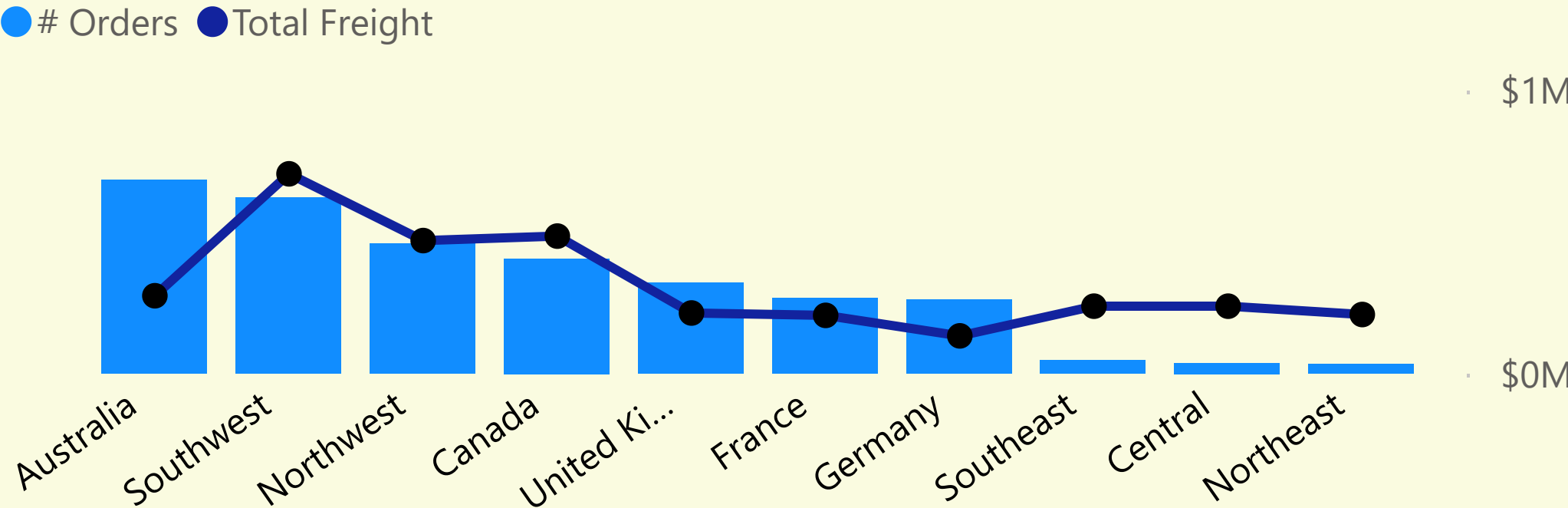
Top 5 Sales Person by #Orders



# Orders by Year



# Orders and Total Freight by Territory



Order Date

5/31/2011



6/30/2014



Product Name

All



# Orders by ShipMethod Name

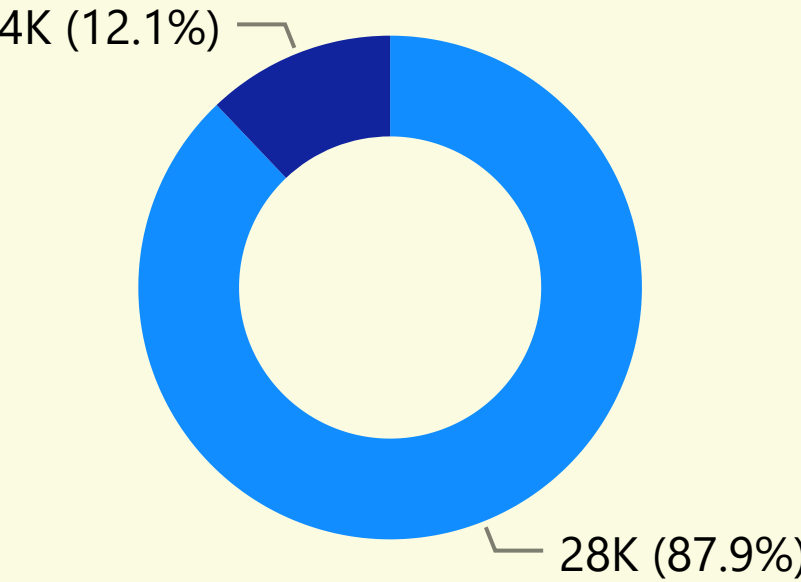
ShipMethod Name



XRQ - TRUCK GROUND



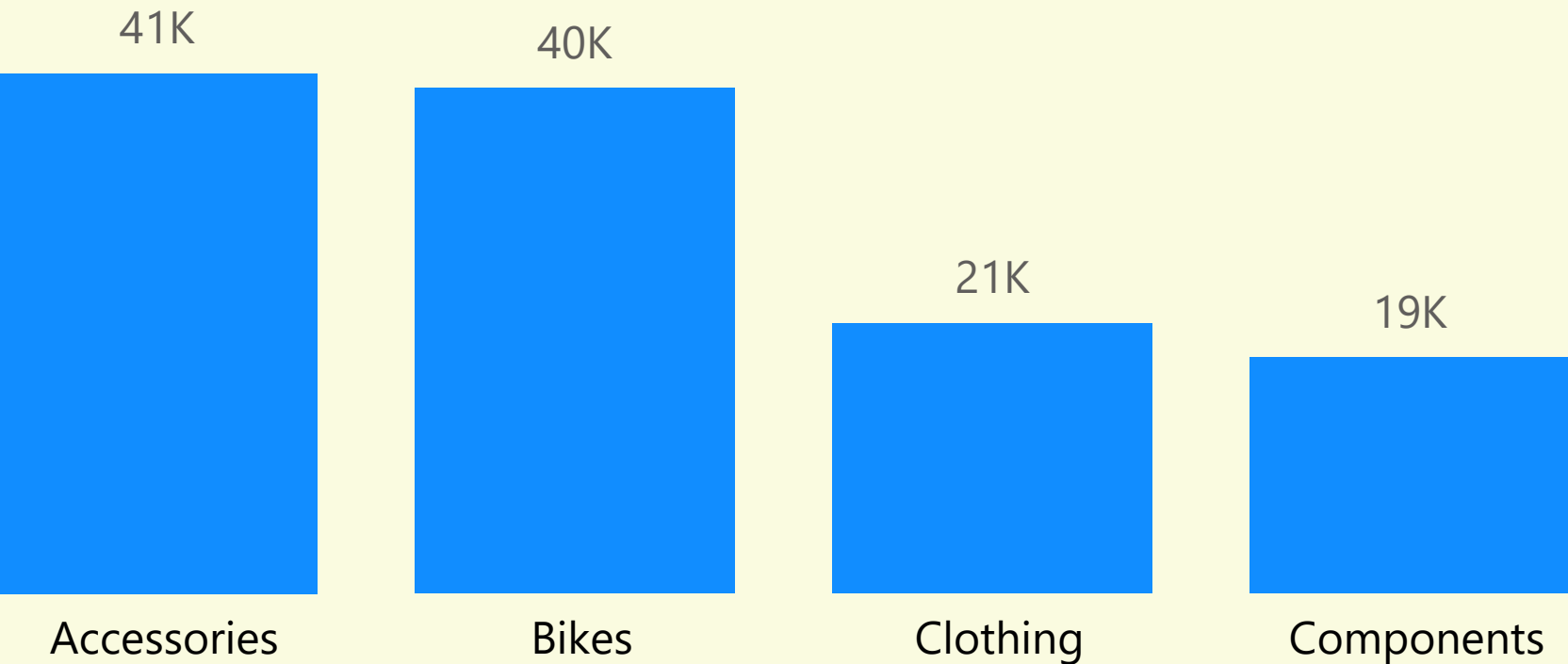
CARGO TRANSPORT 5



4K (12.1%)

28K (87.9%)

# Orders Details by Category





Order Date

5/31/2011

6/30/2014

Group

☐ Select all

☐ Europe

☐ North America

OrderID	#	Order Details	Territory Name	Subtotal	Amounts	Total Tax	Total Freight	Total Due	Group
43659	12		Southeast	\$20,565.6		\$1,971.5	\$616.1	\$23,153.2	North America
43660	2		Southeast	\$1,294.3		\$124.2	\$38.8	\$1,457.3	North America
43661	15		Canada	\$32,726.5		\$3,153.8	\$985.6	\$36,865.8	North America
43662	22		Canada	\$28,832.5		\$2,775.2	\$867.2	\$32,474.9	North America
43663	1		Southwest	\$419.5		\$40.3	\$12.6	\$472.3	North America
43664	8		Northwest	\$24,432.6		\$2,345.0	\$732.8	\$27,510.4	North America
43665	10		Northwest	\$14,352.8		\$1,375.9	\$430.0	\$16,158.7	North America
43666	6		Southwest	\$5,056.5		\$486.4	\$152.0	\$5,694.9	North America
43667	4		Central	\$6,107.1		\$586.1	\$183.2	\$6,876.4	North America
43668	29		Canada	\$35,944.2		\$3,461.8	\$1,081.8	\$40,487.7	North America
43669	1		Northwest	\$714.7		\$70.5	\$22.0	\$807.3	North America
43670	4		Central	\$6,122.1		\$587.6	\$183.6	\$6,893.3	North America
43671	11		Northwest	\$8,128.8		\$780.8	\$244.0	\$9,153.6	North America
43672	3		Canada	\$6,124.2		\$587.6	\$183.6	\$6,895.4	North America
43673	11		Northeast	\$3,746.2		\$358.0	\$111.9	\$4,216.0	North America
43674	1		Canada	\$2,624.4		\$251.9	\$78.7	\$2,955.1	North America
43675	9		Central	\$5,716.3		\$546.9	\$170.9	\$6,434.1	North America
43676	5		Southeast	\$14,203.5		\$1,363.3	\$426.0	\$15,992.7	North America
43677	12		Canada	\$7,793.1		\$747.1	\$233.5	\$8,773.7	North America
43678	19		Southwest	\$9,799.9		\$942.1	\$294.4	\$11,036.4	North America
43679	3		Canada	\$1,316.1		\$125.8	\$39.3	\$1,481.2	North America
Total	121317			\$109,846,381.4		\$10,186,974.5	\$3,183,430.3	\$123,216,786.1	

**Total Due**

**\$123.2M**

**Total Freight**

**\$3.2M**

## # Orders by Group

