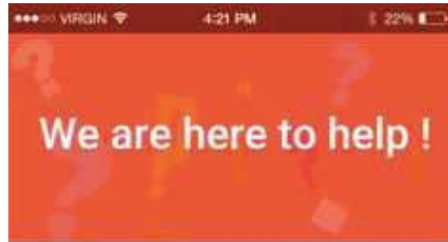


## FAQ

- file: /templates/menu/faq.html
- url: #app/faq



### What is MY Rooms?

Lorem Ipsum is simply dummy text of the printing and typesetting industry. Lorem Ipsum has been the industry's standard dummy text.

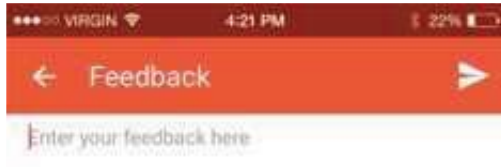
### How is MY Rooms different from an online travel agent or an online marketplace of hotel rooms?

Contrary to popular belief, Lorem Ipsum is not simply random text. It has roots in a piece of classical Latin literature from 45 BC, making it over 2000 years old. Richard McClintock, a Latin professor at Hampden-Sydney College in Virginia, looked up one of the more Latin words, consectetur, from a Lorem

codelist.cc

**Feedback:**

- file: /templates/menu/faq.html
- url: #app/feedback



CodeList.cc

**Home:**

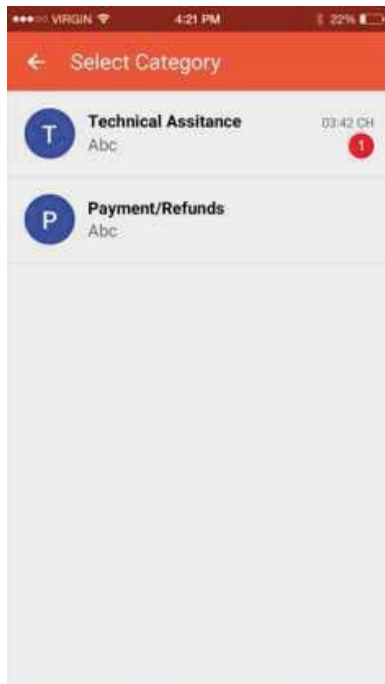
- file: /templates/home/index.html
- url: #app/home

The screenshot displays the 'my HOTEL' mobile application interface. At the top, the status bar indicates the carrier is 'VIRGIN', the time is '4:21 PM', and the battery level is '22%'. The app's header features a hamburger menu icon on the left and the 'my HOTEL' logo in the center. Below the header is a search form with the following elements:

- A 'Kind of room' section with a crown icon.
- 'CHECK IN' and 'CHECK OUT' date pickers showing '16 MAY 2016' and '17 MAY 2016' respectively.
- 'ROOMS' and 'TRAVELLERS' sections. The 'ROOMS' section shows 'Room 1' and the 'TRAVELLERS' section shows '1'.
- A red circular button with a white '+' sign to the right of the 'TRAVELLERS' field.
- A large orange 'SEARCH HOTELS' button at the bottom of the form.
- A link 'Need Help? Call Us' at the very bottom of the screen.

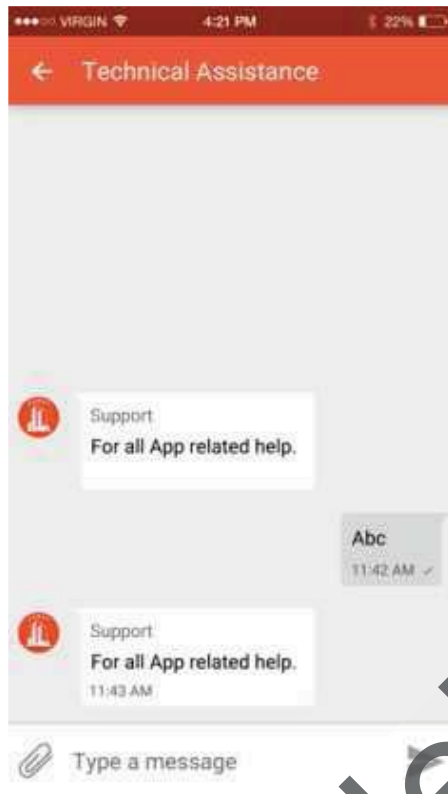
**Chat:**

- file: /templates/chat/index.html
- url: #app/chat



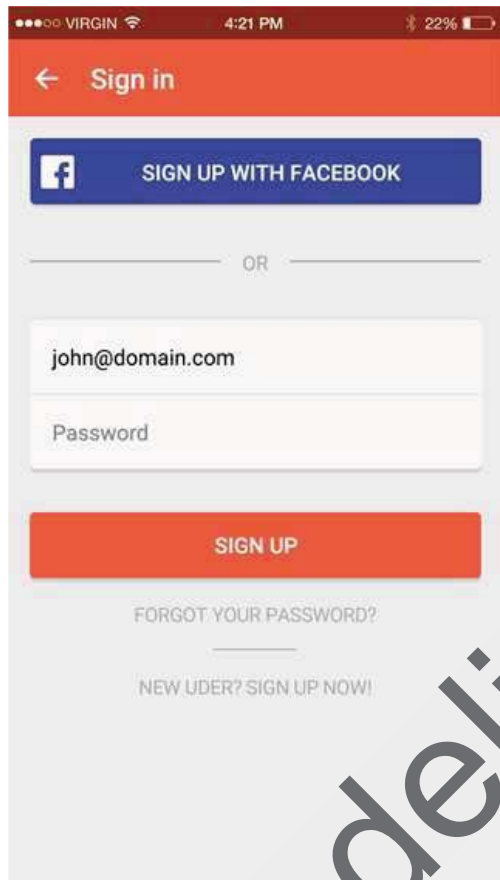
**Chat Detail:**

- file: /templates/chat/detail.html
- url: #app/chat/detail



**Sign:**

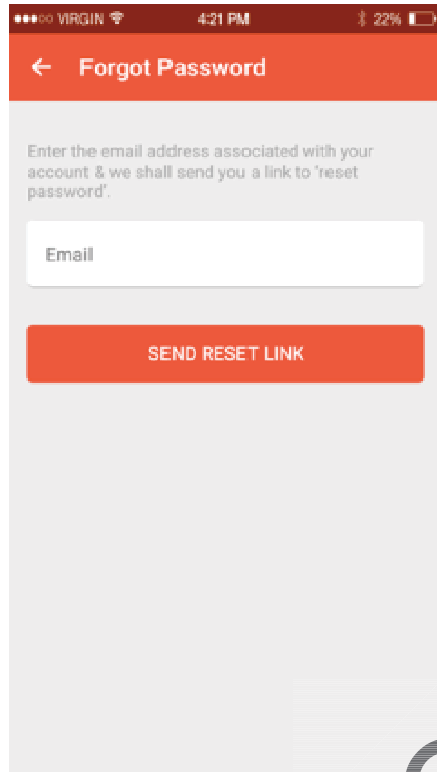
- file: /templates/sign/index.html
- url: #app/sign



A mobile application sign-in screen. At the top, a red header bar contains a back arrow and the text "Sign in". Below this is a blue button with the Facebook logo and the text "SIGN UP WITH FACEBOOK". A horizontal line with the word "OR" in the center separates this from the email/password section. This section contains two white input fields: the first contains "john@domain.com" and the second is labeled "Password". Below the input fields is a red button labeled "SIGN UP". At the bottom, there are two links: "FORGOT YOUR PASSWORD?" and "NEW UDER? SIGN UP NOW!". A large, diagonal watermark "codelist.cc" is overlaid across the bottom half of the screen.

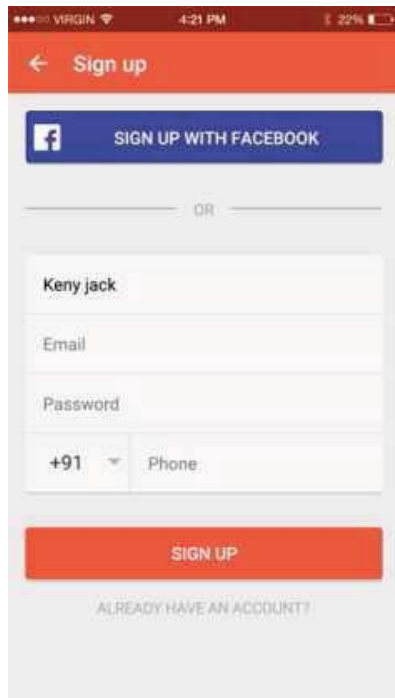
**Sign Forgot:**

- file: /templates/sign/forgot.html
- url: #app/sign/forgot



## Sign Up:

- file: /templates/sign/signup.html
- url: #app/sign/signup

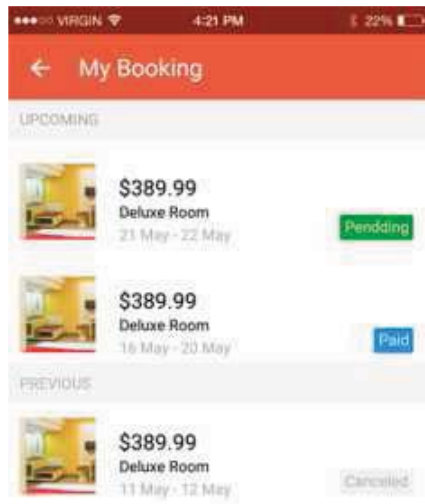


A screenshot of a mobile application's sign-up screen. The status bar at the top shows 'VIRGIN', signal strength, time '4:21 PM', and battery level '22%'. The app's header is orange with a back arrow and the text 'Sign up'. Below the header is a blue button with the Facebook logo and the text 'SIGN UP WITH FACEBOOK'. A separator line with the word 'OR' in the center follows. The form contains several input fields: a name field with 'Keny jack', an email field, a password field, and a phone number field with a dropdown menu showing '+91'. At the bottom of the form is a large orange button labeled 'SIGN UP'. Below this button is a link that says 'ALREADY HAVE AN ACCOUNT?'. A large, diagonal watermark 'CodeList.cc' is overlaid across the entire image.



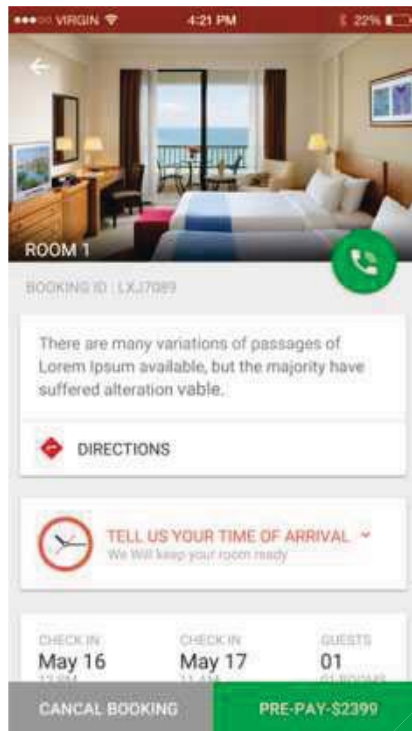
**Booking:**

- file: /templates/booking/index.html
- url: #app/booking



### Booking Detail Pending:

- file: /templates/booking/detail-pending.html
- url: #app/booking/detail



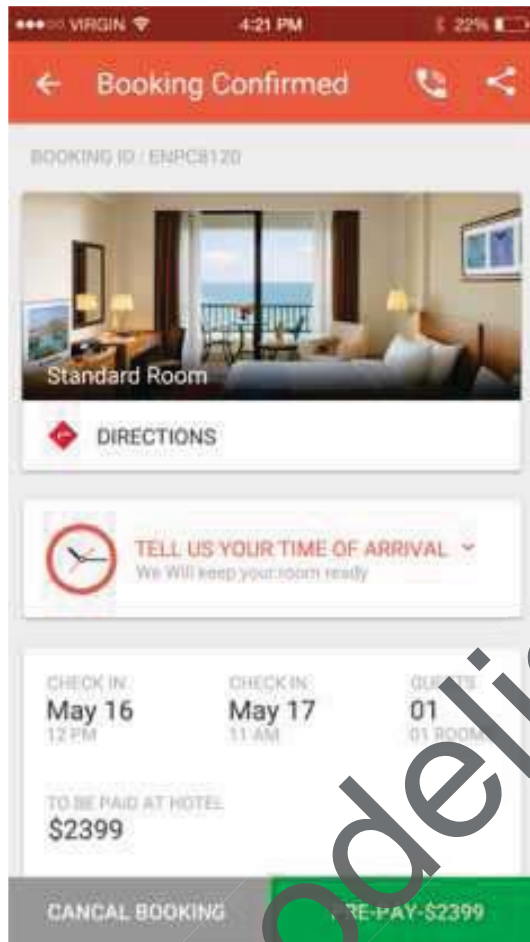
**Booking Detail Canceled:**

- file: /templates/booking/detail-canceled.html
- url: #app/booking/detail/canceled



**Booking Confirmed:**

- file: /templates/booking/confirmed.html
- url: #app/booking/detail/confirmed



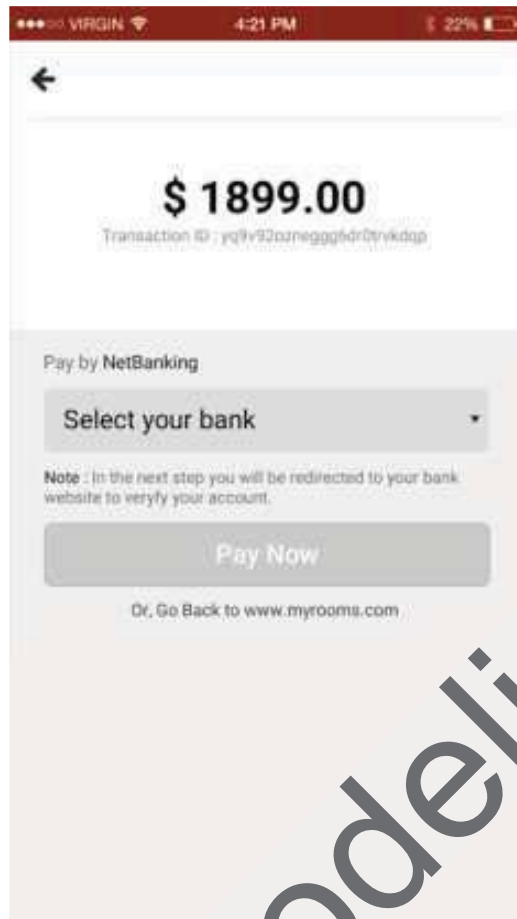
**Booking Direction:**

- file: /templates/booking/direction.html
- url: #app/booking/detail/direction



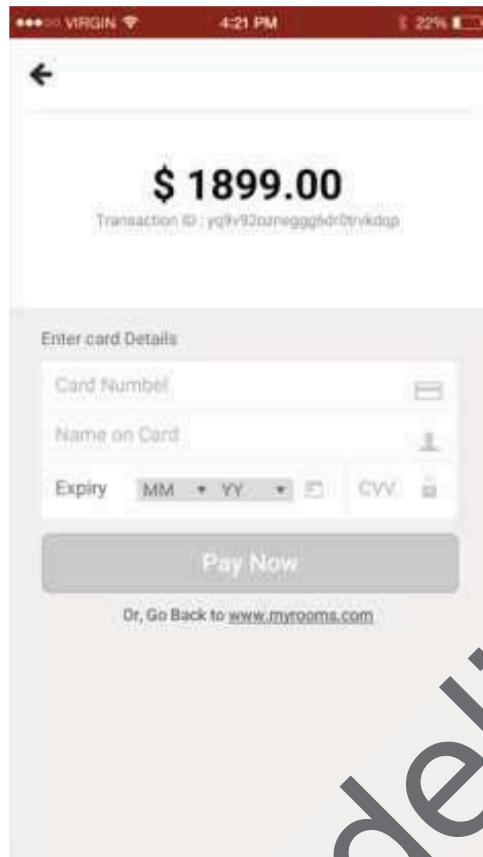
**Booking Payment Net:**

- file: /templates/booking/payment-net.html
- url: #app/booking/detail/payment/net



**Booking Payment Card:**

- file: /templates/booking/payment-card.html
- url: #app/booking/detail/payment/card



A mobile app screenshot showing a payment card interface. At the top, the status bar shows 'VIRGIN', '4:21 PM', and '22%' battery. The app header has a back arrow. The main content area displays a large price of '\$ 1899.00' and a transaction ID: 'yq9lv92oznegggfdr0tnvkdqp'. Below this is a section titled 'Enter card Details' with input fields for 'Card Number', 'Name on Card', 'Expiry' (MM/YY), and 'CVV'. A 'Pay Now' button is at the bottom, followed by a link: 'Or, Go Back to [www.myrooms.com](http://www.myrooms.com)'. A large 'codelist.cc' watermark is diagonally across the screen.

**Booking Payment Success:**

- file: /templates/booking/success.html
- url: #app/booking/detail/payment/success

**Thanks you for your payment**

BOOKING ID: LXJ7089

CHECK IN	CHECK IN	GUESTS
<b>May 16</b>	<b>May 17</b>	<b>01</b>
12 PM	11 AM	01 ROOMS

TO BE PAID AT HOTEL

**\$2399**

PRIMARY GUEST

**Keny jack**

Back to Home page



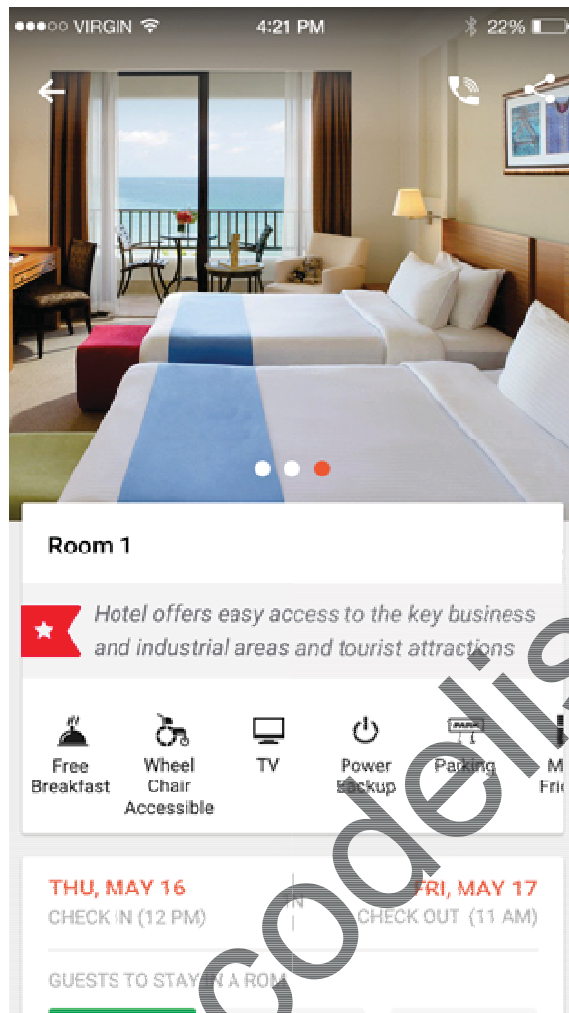
**Search:**

- file: /templates/search/index.html
- url: #app/search



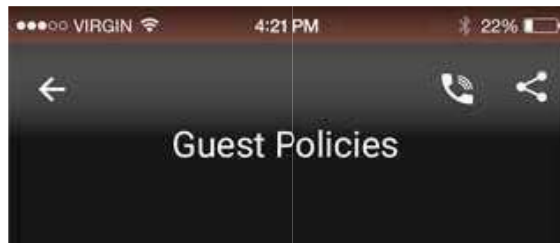
**Detail Room:**

- file: /templates/detail/index.html
- url: #app/detail



**Detail Room Policies:**

- file: /templates/detail/policies.html
- url: #app/detail/policies

**GENERAL TERMS  
AND CONDITIONS**

- It is a long established fact that a reader will be distracted by the readable content of a
- Page when looking at its layout. The point of using Lorem Ipsum is that it has a more-or-less normal distribution of letters, as opposed to using 'Content here, content here', making it look like readable English. Many desktop publishing packages and web page editors now use Lorem Ipsum as their default model text, and a search for 'lorem ipsum' will uncover many web sites still

## JAVASCRIPT FUNCTION

\$scope.showPopupShare: display Popup for Share Mobile App  
\$scope.closePopupShare: Close Popup for Share Mobile App  
\$scope.openDateCheckIn: Display Calendar choice Check In Date  
\$scope.openDateCheckOut: Display Calendar choice Check Out Date  
\$scope.choseOptionTraveller: Change Traveller in Homepage  
\$scope.addRoom: add Room in Homepage  
\$scope.removeRoom: remove Room in Homepage  
\$scope.showPopupKind: Display Popup for choice type of Room  
\$scope.showPopupChatPin: Display Popup with message  
\$scope.signIn: Sign In  
\$scope.signUp: Sign Up  
\$scope.openModalAreaCode: Display popup choice Areacode  
\$scope.closeModalAreaCode: Close popup choice Areacode  
\$scope.viewBooking: View Booking  
\$scope.openModalSelectTime: Display Popup for Choice Time  
\$scope.closeModalSelectTime: Close Popup for Choice Time  
\$scope.openModalCancelBooking: Display Popup while Cancel Booking  
\$scope.closeModalCancelBooking: Close Popup to cancel Booking  
\$scope.openModalPayment: Display Popup choice payment method.  
\$scope.closeModalPayment: Close Popup choice payment method.  
\$scope.openModalSelectBank: Select for choice Local Bank  
\$scope.closeModalSelectBank: Close Local Bank option  
\$scope.openModalSearchSort: Display Sort box in Search Page  
\$scope.closeModalSearchSort: Close Sort box in Search page  
\$scope.minusGuest: Decrease the number of Room  
\$scope.plusGuest: Increase the number of Room  
\$scope.minusRoom: Down Room  
\$scope.plusRoom: Up Room  
\$scope.applyCoupon: Valid Coupon Code  
\$scope.showPopupPrimaryGuest: Set Adult/ Childrens  
\$scope.booking: Book a Room