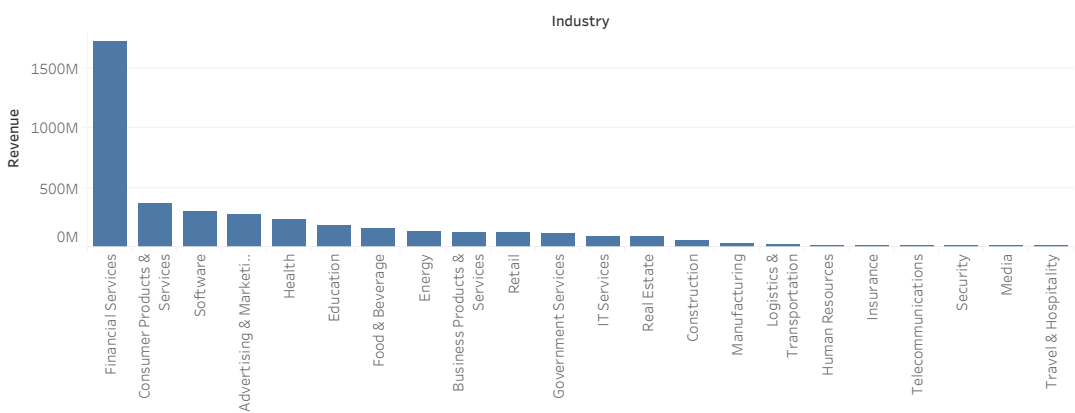
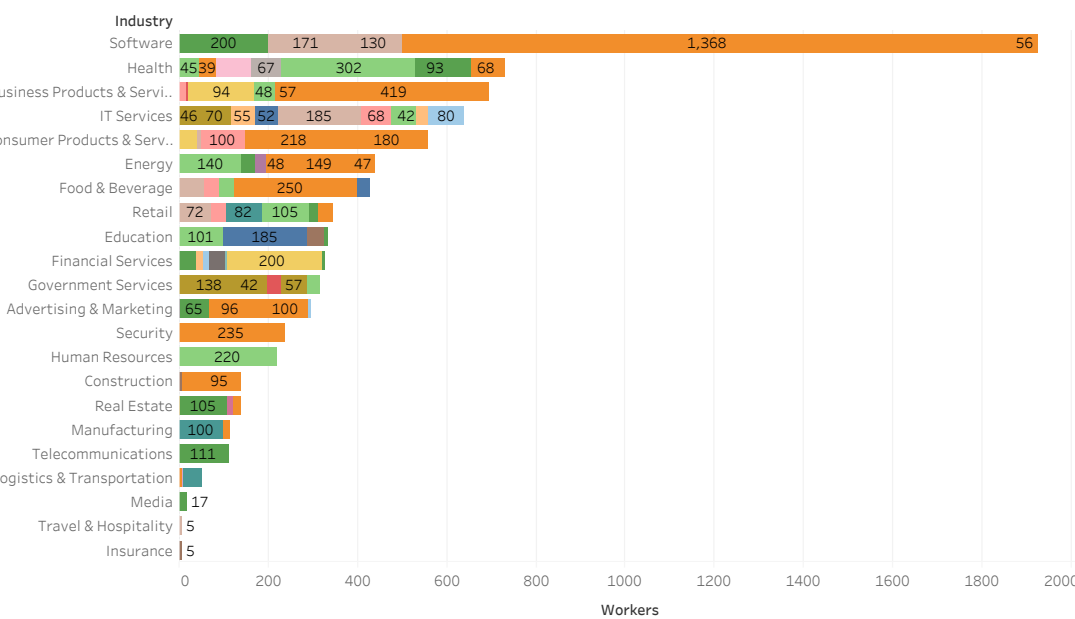


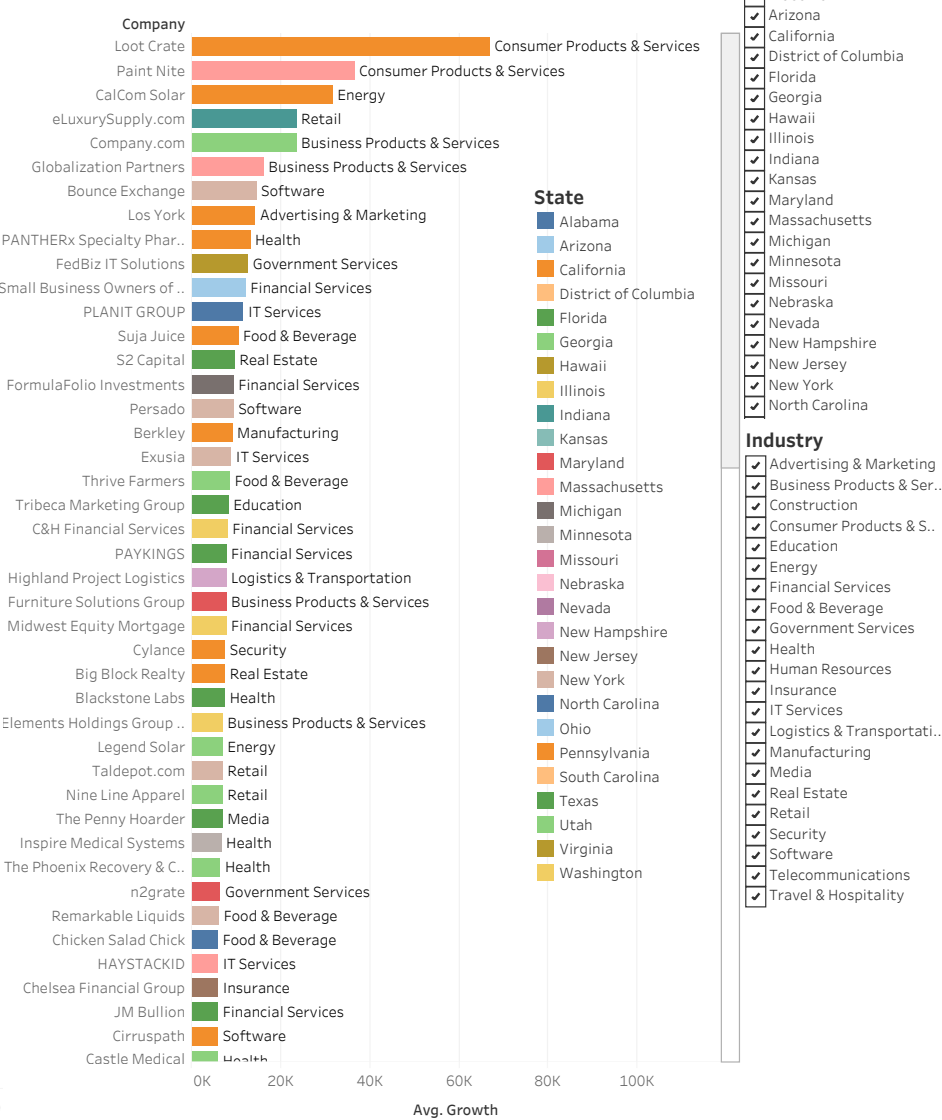
Revenue per Industry



Workers per Industry



Growth per Company with Industry Labels



- State**
- ✓ Alabama
  - ✓ Arizona
  - ✓ California
  - ✓ District of Columbia
  - ✓ Florida
  - ✓ Georgia
  - ✓ Hawaii
  - ✓ Illinois
  - ✓ Indiana
  - ✓ Kansas
  - ✓ Maryland
  - ✓ Massachusetts
  - ✓ Michigan
  - ✓ Minnesota
  - ✓ Missouri
  - ✓ Nebraska
  - ✓ Nevada
  - ✓ New Hampshire
  - ✓ New Jersey
  - ✓ New York
  - ✓ North Carolina
- Industry**
- ✓ Advertising & Marketing
  - ✓ Business Products & Ser..
  - ✓ Construction
  - ✓ Consumer Products & S..
  - ✓ Education
  - ✓ Energy
  - ✓ Financial Services
  - ✓ Food & Beverage
  - ✓ Government Services
  - ✓ Health
  - ✓ Human Resources
  - ✓ Insurance
  - ✓ IT Services
  - ✓ Logistics & Transportati..
  - ✓ Manufacturing
  - ✓ Media
  - ✓ Real Estate
  - ✓ Retail
  - ✓ Security
  - ✓ Software
  - ✓ Telecommunications
  - ✓ Travel & Hospitality