

Cucumber Report

Apr 20, 2025, 6:46:40 PM

Start : Apr 20, 6:45:56.936 PM

End : Apr 20, 6:46:38.976 PM

Duration : 42.040 s

Features

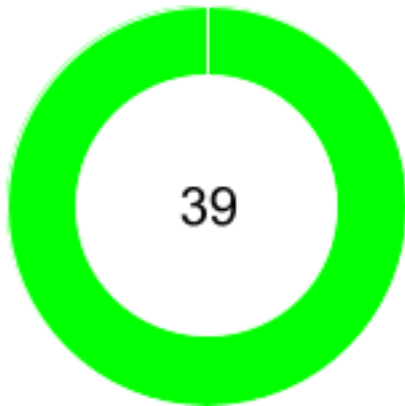
Scenarios

Steps

PASSED - 1
FAILED - 0
SKIPPED - 0

PASSED - 3
FAILED - 0
SKIPPED - 0

PASSED - 39
FAILED - 0
SKIPPED - 0

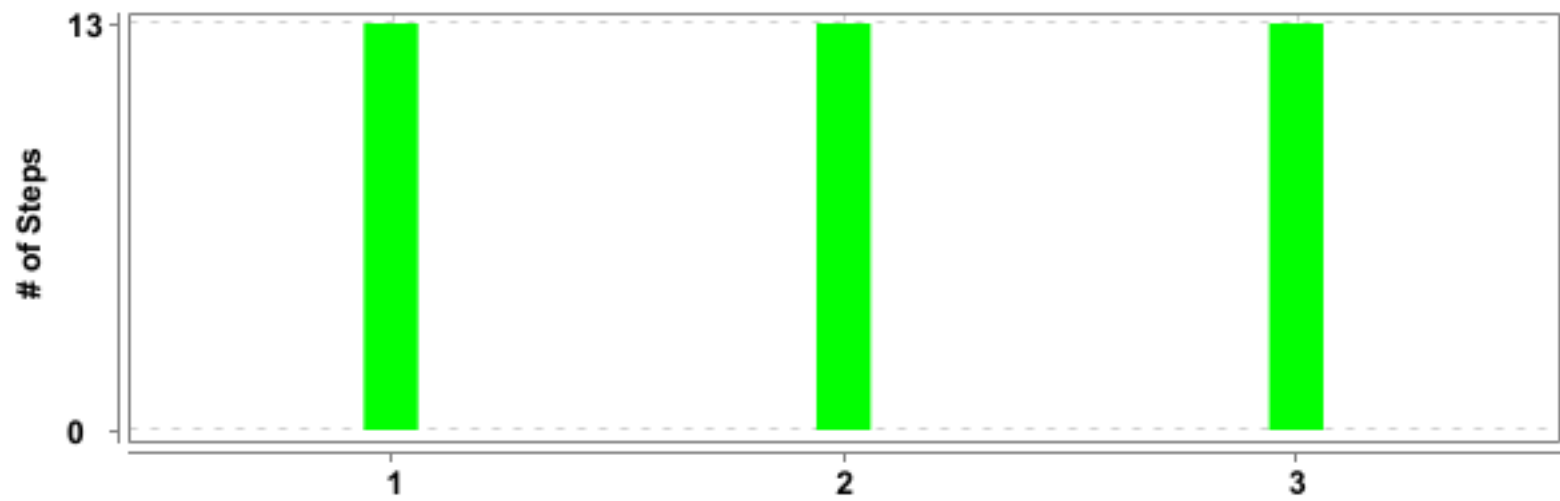


Feature		Scenario				Step			
Name	Duration	T	P	F	S	T	P	F	S
<u>Create a project</u>	42.040 s	3	3	0	0	39	39	0	0

<i>TAG</i>	<i>Scenario</i>				<i>Feature</i>			
<i>Name</i>	<i>T</i>	<i>P</i>	<i>F</i>	<i>S</i>	<i>T</i>	<i>P</i>	<i>F</i>	<i>S</i>
@FunctionalTest	3	3	0	0	1	1	0	0


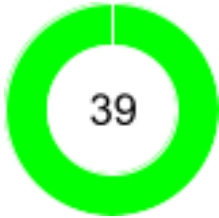


#	Feature Name	T	P	F	S	Duration
1	Create a project	3	3	0	0	42.040 s

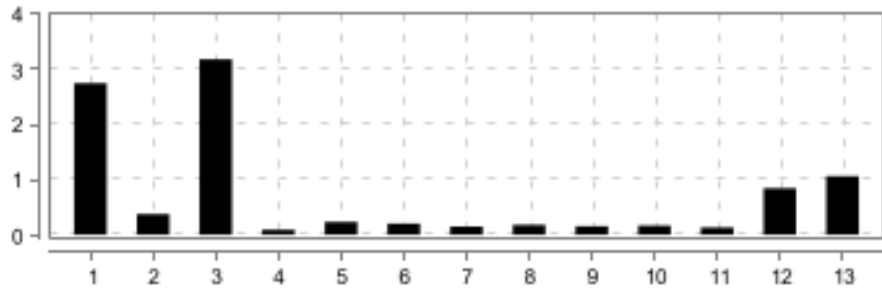
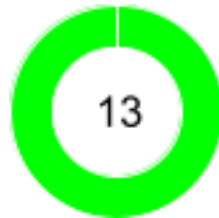


#	Feature Name	Scenario Name	T	P	F	S	Duration
1	<u>Create a project</u>	<u>create a project with passing valid data</u>	13	13	0	0	17.408 s
2		<u>create a project with passing valid data</u>	13	13	0	0	12.007 s
3		<u>create a project with passing valid data</u>	13	13	0	0	12.475 s

Create a project

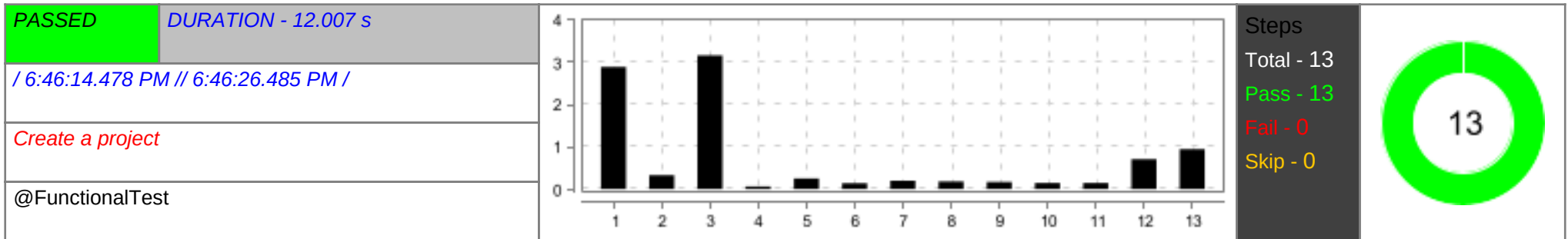
PASSED	DURATION - 42.040 s	Scenarios Total - 3 Pass - 3 Fail - 0 Skip - 0		Steps Total - 39 Pass - 39 Fail - 0 Skip - 0	
/ 6:45:56.936 PM // 6:46:38.976 PM /					

create a project with passing valid data

<div>PASSED</div> <div>DURATION - 17.408 s</div>	<div></div>	<div>Steps</div> <div>Total - 13</div> <div>Pass - 13</div> <div>Fail - 0</div> <div>Skip - 0</div>	<div></div>
<div>/ 6:45:56.951 PM // 6:46:14.359 PM /</div>			
<div>Create a project</div>			
<div>@FunctionalTest</div>			

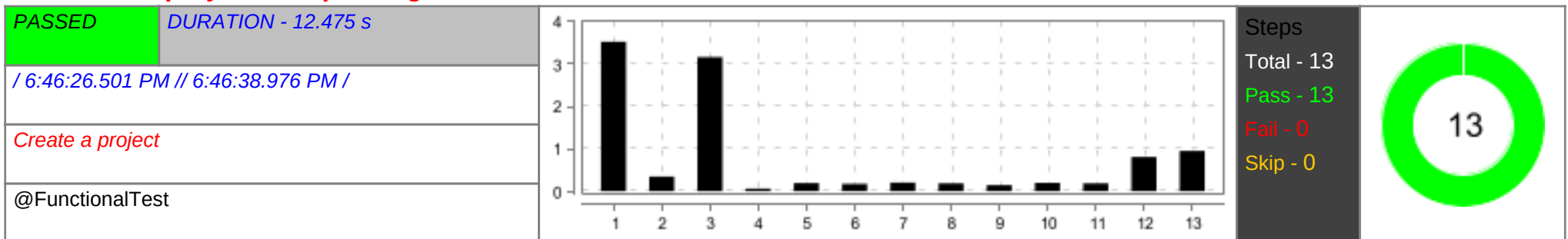
#	Step / Hook Details	Status	Duration
1	Given I am on the rmg yantra login page	PASSED	2.745 s
2	When I have entered valid username and password	PASSED	0.374 s
3	And I click on login button	PASSED	3.183 s
4	Then I should be logged in successfully	PASSED	0.091 s
5	When I click on projects feature	PASSED	0.231 s
6	Then List of projects page should be displayed	PASSED	0.203 s
7	When I click on create project button	PASSED	0.151 s
8	And I enter project name "RMG_BDD"	PASSED	0.177 s
9	And I enter project manager name "Pankaj_"	PASSED	0.156 s
10	And I select project status "On Going"	PASSED	0.165 s
11	And I click on addProject button	PASSED	0.132 s
12	Then I validate toast message "Project RMG_BDD Successfully Added"	PASSED	0.842 s
13	Then I validate the "RMG_BDD" should be successfully created	PASSED	1.060 s

create a project with passing valid data



#	Step / Hook Details	Status	Duration
1	Given I am on the rmg yantra login page	PASSED	2.892 s
2	When I have entered valid username and password	PASSED	0.329 s
3	And I click on login button	PASSED	3.161 s
4	Then I should be logged in successfully	PASSED	0.058 s
5	When I click on projects feature	PASSED	0.250 s
6	Then List of projects page should be displayed	PASSED	0.135 s
7	When I click on create project button	PASSED	0.199 s
8	And I enter project name "RMG_BDD_1"	PASSED	0.179 s
9	And I enter project manager name "Pankaj_1"	PASSED	0.167 s
10	And I select project status "On Going"	PASSED	0.144 s
11	And I click on addProject button	PASSED	0.141 s
12	Then I validate toast message "Project RMG_BDD_1 Successfully Added"	PASSED	0.706 s
13	Then I validate the "RMG_BDD_1" should be successfully created	PASSED	0.943 s

create a project with passing valid data



#	Step / Hook Details	Status	Duration
1	Given I am on the rmg yantra login page	PASSED	3.524 s
2	When I have entered valid username and password	PASSED	0.347 s
3	And I click on login button	PASSED	3.164 s
4	Then I should be logged in successfully	PASSED	0.063 s
5	When I click on projects feature	PASSED	0.192 s
6	Then List of projects page should be displayed	PASSED	0.173 s
7	When I click on create project button	PASSED	0.202 s
8	And I enter project name "RMG_BDD_2"	PASSED	0.186 s
9	And I enter project manager name "Pankaj_2"	PASSED	0.144 s
10	And I select project status "On Going"	PASSED	0.196 s
11	And I click on addProject button	PASSED	0.187 s
12	Then I validate toast message "Project RMG_BDD_2 Successfully Added"	PASSED	0.810 s
13	Then I validate the "RMG_BDD_2" should be successfully created	PASSED	0.950 s