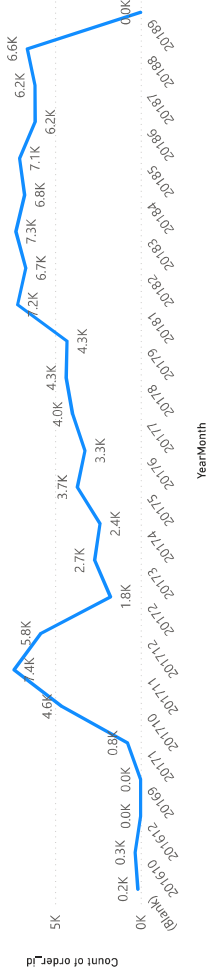


# E-Commerce Delivery and Customer Order Analytics

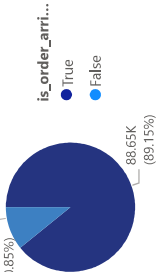
avg duration between order and arrived date in minutes

301.41

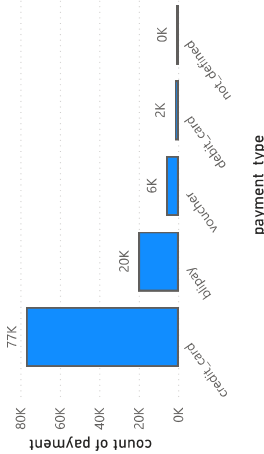
Number of orders by Year&Month



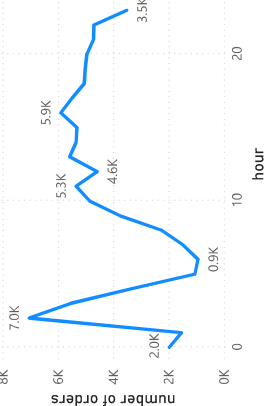
Percentage of Orders Delivered On Time vs Late



Count of payment\_type



Number of orders by hour



Number of orders arrived\_on\_time by user\_state

