

HR - Employees

1470

Of Employee

6.50K

Average of Monthly Income

36.92

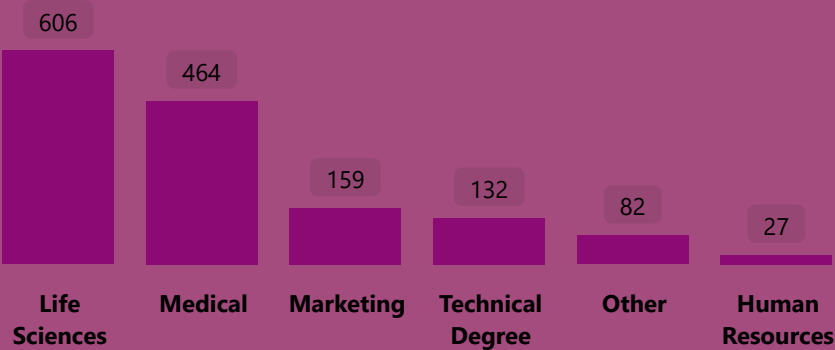
Average of Age

Human Resources

Research & Development

Sales

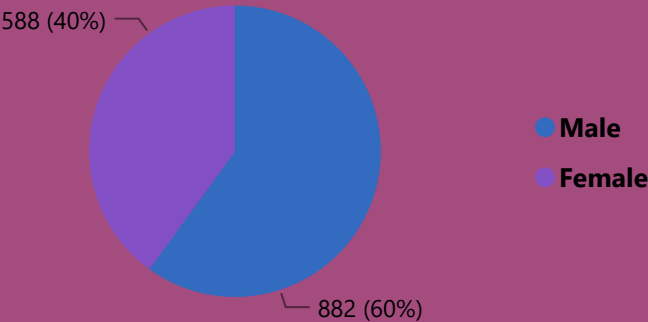
Education Field



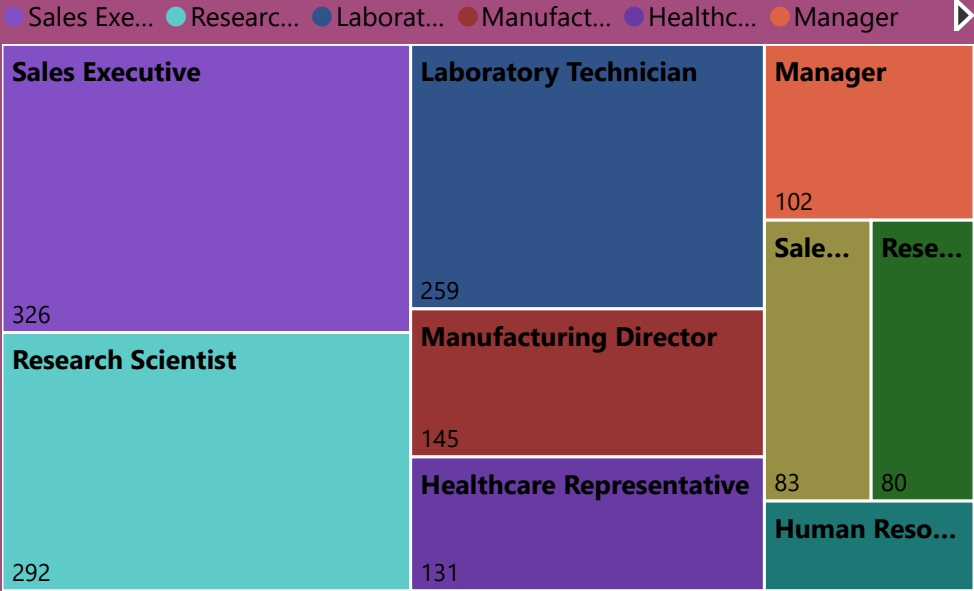
Department



Gender



Of Employee by Job Role



Marital Status # Of Employee

Married	673
Single	470
Divorced	327
Total	1470

Education Field # Of Employee

Life Sciences	606
Medical	464
Marketing	159
Technical Degree	132
Other	82
Human Resources	27
Total	1470

Job Role # Of Employee

Sales Executive	326
Research Scientist	292
Laboratory Technician	259
Manufacturing Director	145
Healthcare Representative	131
Manager	102
Sales Representative	83
Research Director	80
Human Resources	52
Total	1470