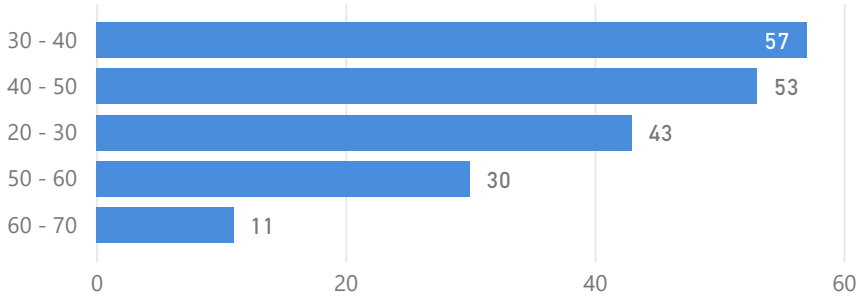
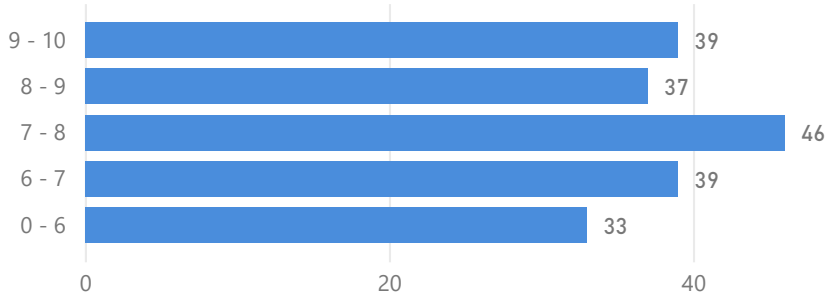


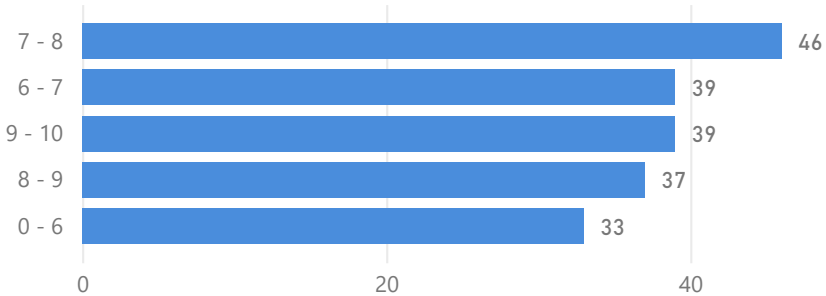
Total Empleados, Evaluacion y Sueldo Prom por Grupo Edad



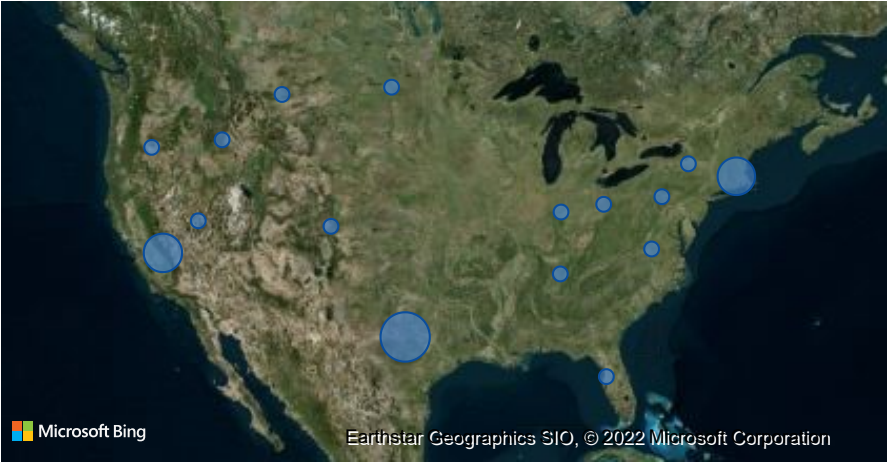
Total Empleados, Evaluacion, Sueldo Prom y Edad Prom por Grupo Evaluacion

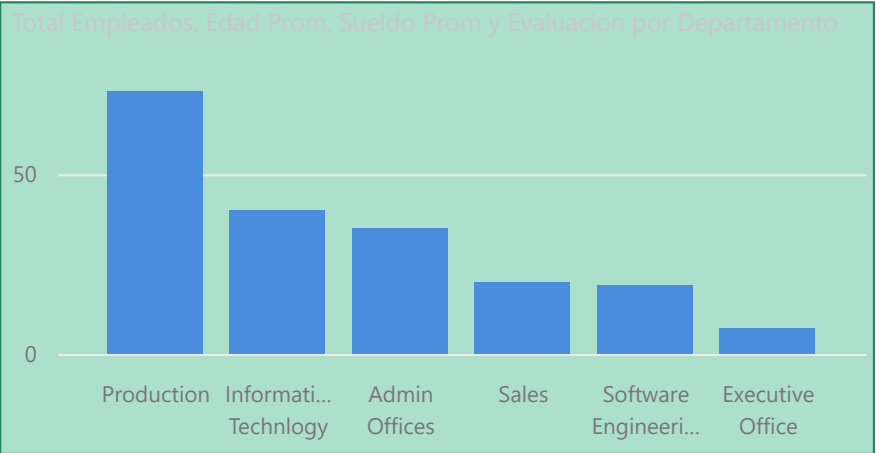
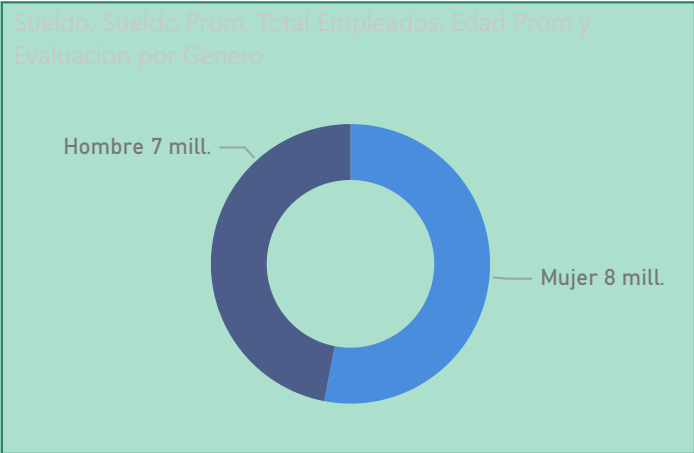
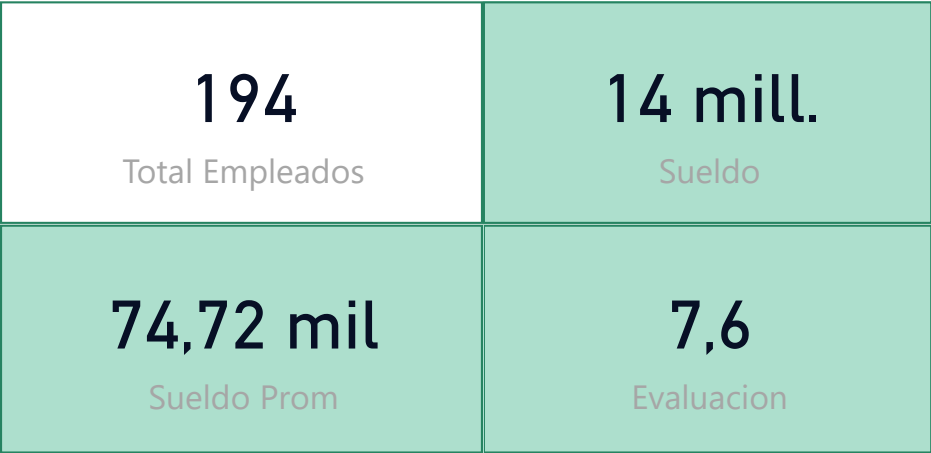


Total Empleados, Evaluacion, Edad Prom y Sueldo Prom por Grupo Evaluacion

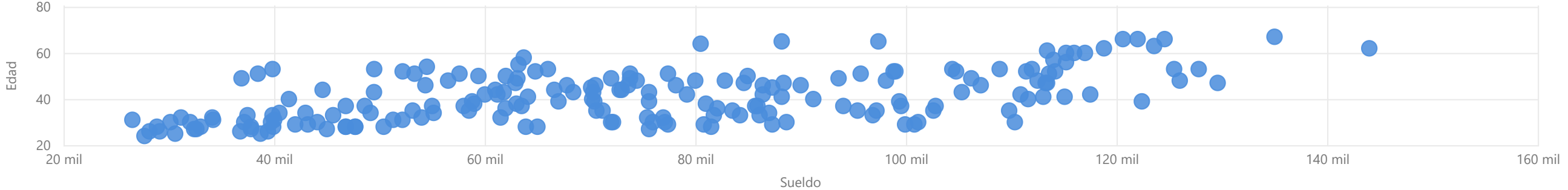


| Nombre Empleado   | Departamento           | Posición      | Estado                     | Género | Sueldo Prom | Evaluacion |
|-------------------|------------------------|---------------|----------------------------|--------|-------------|------------|
| Alagbe Trina      | Production             | Technician I  | California, Estados Unidos | Mujer  | 37.800,00   | 9,5        |
| Andreola Colby    | Software Engineering   | Engineer II   | California, Estados Unidos | Mujer  | 85.900,00   | 6,0        |
| Beak Kimberly     | Production             | Technician II | California, Estados Unidos | Mujer  | 84.960,00   | 7,2        |
| Beatrice Courtney | Production             | Technician II | California, Estados Unidos | Mujer  | 70.500,00   | 7,8        |
| Boutwell Bonalyn  | Admin Offices          | Manager       | California, Estados Unidos | Mujer  | 63.100,00   | 9,1        |
| Burkett Benjamin  | Production             | Technician II | California, Estados Unidos | Hombre | 70.400,00   | 6,8        |
| Carey Michael     | Production             | Technician I  | California, Estados Unidos | Hombre | 42.974,00   | 8,4        |
| Carter Michelle   | Executive Office       | Director      | California, Estados Unidos | Mujer  | 125.465,00  | 8,8        |
| Chan Lin          | Software Engineering   | Engineer I    | California, Estados Unidos | Mujer  | 85.680,00   | 5,7        |
| Clayton Rick      | Information Technology | Engineer I    | California, Estados Unidos | Hombre | 52.182,00   | 6,3        |
| Costa Latia       | Sales                  | Director      | California, Estados Unidos | Mujer  | 126.000,00  | 8,8        |
| Daneault Lynn     | Sales                  | Engineer I    | California, Estados Unidos | Mujer  | 82.080,00   | 6,4        |
| Total             |                        |               |                            |        | 74.721,53   | 7,6        |

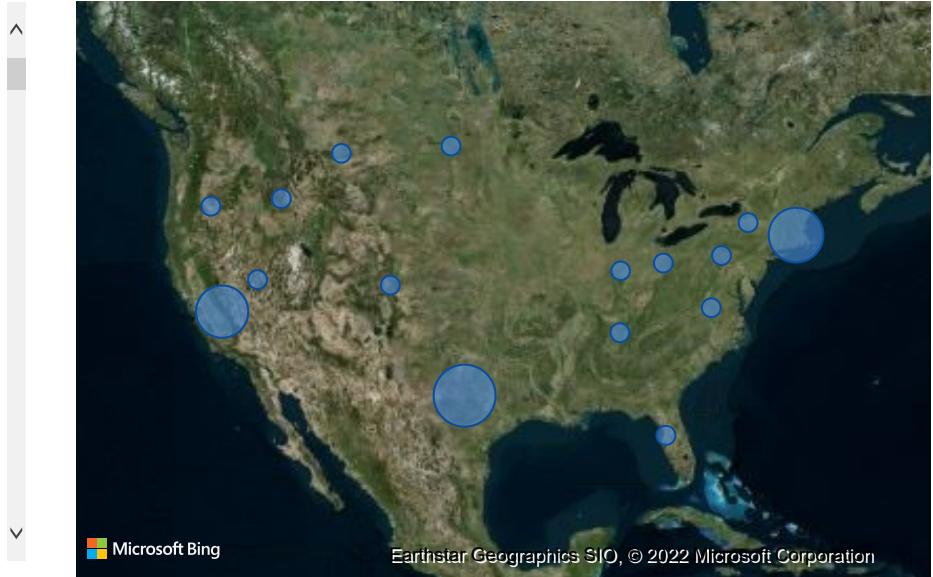




Sueldo, Edad y Primera fecha: Posición por Nombre Empleado



| Departamento  | Edad | Género | Nombre Empleado   | Posición          | Estado                        | Sueldo   |
|---------------|------|--------|-------------------|-------------------|-------------------------------|----------|
| Admin Offices | 53   | Hombre | Buccheri Joseph   | Administrative I  | Massachusetts, Estados Unidos | 39846    |
| Admin Offices | 37   | Hombre | Gordon David      | Administrative II | Texas, Estados Unidos         | 63500    |
| Admin Offices | 45   | Hombre | Hogland Jonathan  | Administrative II | Massachusetts, Estados Unidos | 70100    |
| Admin Offices | 52   | Hombre | LaRotonda William | Administrative II | Texas, Estados Unidos         | 52200    |
| Admin Offices | 35   | Hombre | LeBel Jonathan R. | Administrative II | California, Estados Unidos    | 58500    |
| Admin Offices | 52   | Hombre | LeBlanc Brandon   | Manager           | Massachusetts, Estados Unidos | 98820    |
| Admin Offices | 28   | Hombre | Leruth Giovanni   | Administrative I  | Texas, Estados Unidos         | 47700    |
| Admin Offices | 37   | Hombre | Linden Mathew     | Administrative I  | California, Estados Unidos    | 46800    |
| Admin Offices | 53   | Hombre | McKinzie Jac      | Administrative I  | Texas, Estados Unidos         | 49500    |
| Admin Offices | 34   | Hombre | Ozark Travis      | Administrative I  | Massachusetts, Estados Unidos | 40500    |
| Admin Offices | 52   | Hombre | Quinn Sean        | Manager           | Massachusetts, Estados Unidos | 99000    |
| Admin Offices | 44   | Hombre | Robertson Peter   | Administrative I  | Massachusetts, Estados Unidos | 44600    |
| Admin Offices | 46   | Hombre | Stanley David     | Manager           | Texas, Estados Unidos         | 90000    |
| Total         | 7951 |        |                   |                   |                               | 14495977 |



194

Total Empleados

14 mill.

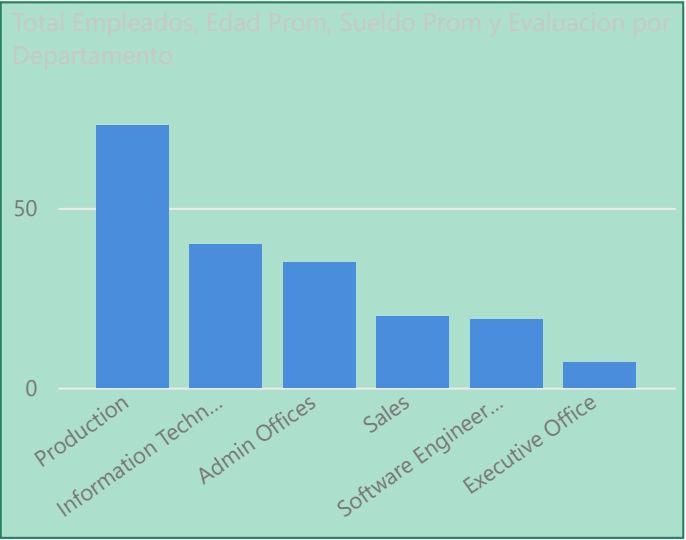
Sueldo

7,6

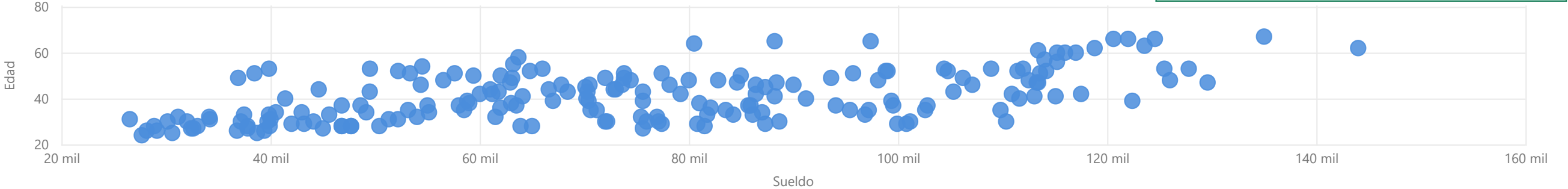
Evaluacion

1,47 mil

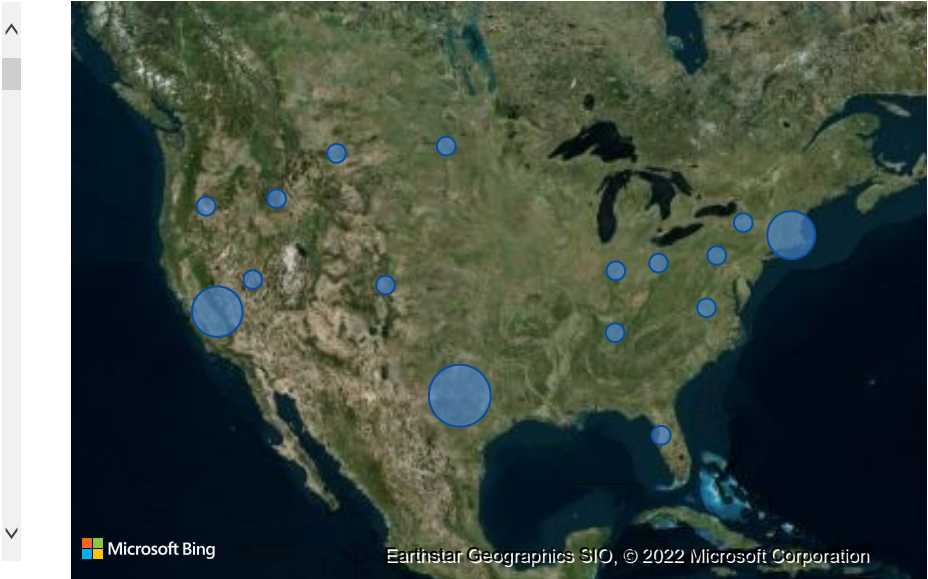
Evaluación



Sueldo, Edad y Primera fecha: Posición por Nombre Empleado



| Departamento  | Edad | Género | Nombre Empleado   | Posición          | Estado                        | Sueldo   |
|---------------|------|--------|-------------------|-------------------|-------------------------------|----------|
| Admin Offices | 53   | Hombre | Buccheri Joseph   | Administrative I  | Massachusetts, Estados Unidos | 39846    |
| Admin Offices | 37   | Hombre | Gordon David      | Administrative II | Texas, Estados Unidos         | 63500    |
| Admin Offices | 45   | Hombre | Hogland Jonathan  | Administrative II | Massachusetts, Estados Unidos | 70100    |
| Admin Offices | 52   | Hombre | LaRotonda William | Administrative II | Texas, Estados Unidos         | 52200    |
| Admin Offices | 35   | Hombre | LeBel Jonathan R. | Administrative II | California, Estados Unidos    | 58500    |
| Admin Offices | 52   | Hombre | LeBlanc Brandon   | Manager           | Massachusetts, Estados Unidos | 98820    |
| Admin Offices | 28   | Hombre | Leruth Giovanni   | Administrative I  | Texas, Estados Unidos         | 47700    |
| Admin Offices | 37   | Hombre | Linden Mathew     | Administrative I  | California, Estados Unidos    | 46800    |
| Admin Offices | 53   | Hombre | McKinzie Jac      | Administrative I  | Texas, Estados Unidos         | 49500    |
| Admin Offices | 34   | Hombre | Ozark Travis      | Administrative I  | Massachusetts, Estados Unidos | 40500    |
| Admin Offices | 52   | Hombre | Quinn Sean        | Manager           | Massachusetts, Estados Unidos | 99000    |
| Admin Offices | 44   | Hombre | Robertson Peter   | Administrative I  | Massachusetts, Estados Unidos | 44600    |
| Admin Offices | 46   | Hombre | Stanley David     | Manager           | Texas, Estados Unidos         | 90000    |
| Total         | 7951 |        |                   |                   |                               | 14495977 |



total empleados



194

Total Empleados

Production



Se muestran resultados para: *Production tabla empleados*



| ID Empleado  | Total Empleados | Sueldo Prom | Evaluacion | Edad Prom |
|--------------|-----------------|-------------|------------|-----------|
| + 710007555  | 1               | 61.200,00   | 5,3        | 42        |
| + 903013071  | 1               | 78.153,00   | 8,4        | 46        |
| + 1001268402 | 1               | 49.152,00   | 7,7        | 34        |
| + 1001735072 | 1               | 30.600,00   | 5,8        | 25        |
| + 1001856521 | 1               | 80.500,00   | 6,7        | 64        |
| + 1006020020 | 1               | 63.200,00   | 9,0        | 55        |
| + 1006020066 | 1               | 123.564,00  | 8,8        | 63        |
| + 1011022814 | 1               | 37.156,00   | 9,1        | 30        |
| + 1011022883 | 1               | 37.800,00   | 9,5        | 28        |
| + 1011022887 | 1               | 31.152,00   | 9,5        | 32        |
| + 1012023010 | 1               | 57.600,00   | 8,0        | 51        |
| + 1012023103 | 1               | 42.000,00   | 6,6        | 29        |
| + 1012023152 | 1               | 45.600,00   | 5,7        | 33        |
| + 1101023394 | 1               | 37.465,00   | 8,0        | 33        |
| + 1101023839 | 1               | 73.800,00   | 9,3        | 51        |
| Total        | 73              | 61.737,51   | 7,7        | 40        |

