



## Ride Analytics & KPI Monitor

Total Revenue

£52,387

Driver Utilization

36.0%


Cancellation Rate

33%

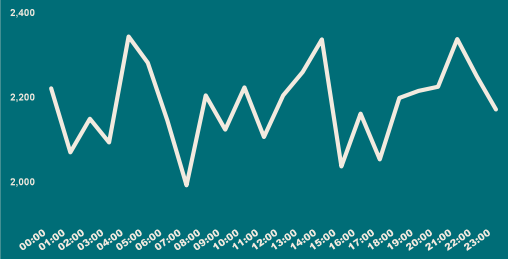
Avg. Revenue Per Trip

£22

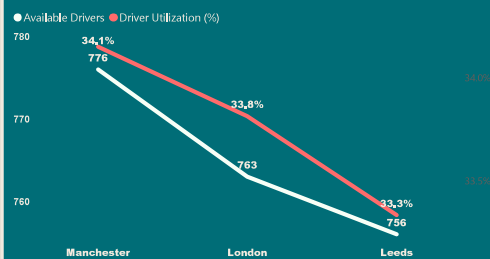
### Trips Per City



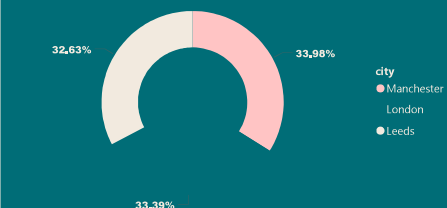
### Revenue Trend



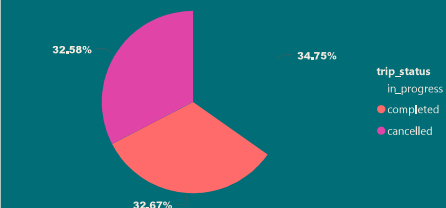
### Driver Availability vs Utilization



### Cancellation Rate By City



### Trip Status



Map and filled map visuals aren't enabled for your org. Contact your tenant admin to fix this. [See details](#)